

Date: 21.07.2023

BSE Limited (BSE)

Corporate Relationship Department, P.J.Towers, Dalal Street, Fort, Mumbai-400 001

Scrip Code: 512493

Dear Sir/Mam,

Sub: Submission of Electronic copy of Annual Report for the Financial Year ended 31.03.2023 – including Notice of 41st Annual General Meeting.

In terms of the requirement of Regulation 34(1) of the SEBI (Listing Obligation and Disclosure Requirements) Regulation, 2015 please find enclosed herewith the Annual Report of the Company for the Financial Year 2022-2023, including Notice of the 41st Annual General Meeting. The said Annual Report containing the Notice can also be accessed on the website of the Company at www.garnetint.com.

We request you to take the same on records.

Thank You

For Garnet International Limited

Ramakant Gaggar

(Managing Director)
DIN: 01019838

GARNET INTERNATIONAL LIMITED

ANNUAL REPORT 2022-23



Annual Report 2022-23

CONTENTS NOTICE _______1-16 DIRECTOR'S REPORT 17-35 CORPORATE GOVERNANCE STANDALONE FINANCIALS Independent Auditor's Report...... 50-60 Statement of Changes in Equity 64 Notes forming part of Financial Statements 65-92 CONSOLIDATED FINANCIALS Statement of Changes in Equity 104 Notes forming part of Financial Statements ...105-131

Board of Directors

Mr. Suresh Gaggar – Chairman

Mr. Ramakant Gaggar - Managing Director

Mr. Navratan Gaggar

Mr. Shyaam Taaparia

Mrs. Sandhya Lotlikar

Mr. Vishnu Kanth Bhangadia

Chief Financial Officer

Mr. Sanjay Ravindra Raut

Company Secretary

Ms. Shipra Rathi

Statutory Auditors

M/s. B.M Gattani & Co. Chartered Accountants

Secretarial Auditors

M/s. Siddharth Sharma & Associates Company Secretaries

Principal Bankers

HDFC Bank Limited

Registrar & Transfers Agents

Link Intime India Private Limited

Stock Exchange (Shares Listed on)

Bombay Stock Exchange Limited BSE Code: 512493

Registered Office

901, Raheja Chambers, Free Press Journal Marg, Nariman Point, Mumbai – 400 021

Annual General Meeting on Monday, 21st August, 2023 through Video Conferencing/ Other Audio-Visual Means at 11.00 a.m. (IST)

NOTICE

Notice is hereby given that the Forty-First Annual General Meeting (41st AGM) of Garnet International Limited will be held on Monday, 21st Day of August, 2023, at 11.00 a.m. (IST), through Video Conferencing ("VC")/Other Audio-Visual Means ("OAVM"), to transact the following business:

ORDINARY BUSINESS:

- 1. To receive, consider and adopt the Audited Standalone Financial Statements of the Company for the financial year ended 31st March, 2023, together with the Reports of the Board of Directors and the Auditors thereon.
- 2. To receive, consider and adopt the Audited Consolidated Financial Statements of the Company for the financial year ended 31st March, 2023, together with the Report of the Auditors thereon.
- 3. To appoint a director in place of Mr. Ramakant Gaggar (DIN: 01019838), who retires by rotation and, being eligible, offers himself for re-appointment.

SPECIAL BUSINESS:

4. Re-appointment of Mr. Ramakant Gaggar (DIN: 01019838) as Managing Director.

To consider and if thought fit, to pass with or without modification(s), the following resolution as an Special Resolution

"RESOLVED THAT pursuant to the provisions of Section 196, 197, 203 read with Schedule V of the Companies Act, 2013 and all other applicable provision and rules thereunder, the approval of the Company be and is hereby accorded for the re-appointment of Mr. Ramakant Gaggar (DIN: 01019838) as Managing Director of the Company for a period of five years (5) with effect from 28th May, 2023 to 27th May, 2028, liable to retire by rotation, on the terms & conditions and remuneration as set out below:

- SALARY: Rs. 1,50,000 per month/-
- Contribution to Provident Fund, Superannuation Fund or Annuity Fund as per the rules of the Company. These will not be included in the computation of the ceiling on perquisites or remuneration to the extent these either singly or put together are not taxable under the Income Tax Act, 1961. Gratuity shall be payable as per the rules of the Company. Encashment of leave at the end of the tenure will not be included in the computation of the ceiling on perquisites.
- Use of Company maintained Car with driver for business and personal use.
- Telephone at residence and mobile phone for Company's business.

RESOLVED FURTHER THAT the Board/Committee of Directors be and is hereby authorized to vary, alter or modify the designation of Mr. Ramakant Gaggar and the terms and conditions of his appointment including remuneration and/ or perquisites payable or to be provided (including any monetary value thereof) to him to the extent the Board of Directors deem fit.

RESOLVED FURTHER THAT in the event of any loss or inadequacy of profits in any financial year during his tenure, the Company shall pay Mr. Ramakant Gaggar, the remuneration by way of salary, perquisites, commission or any other allowances as specified above and in accordance with the limits specified under the Companies Act, 2013 (including any statutory modifications or re-enactments thereof, for the time being in force) or such other limits as may be prescribed by the Government from time to time in this regard, as minimum remuneration.

RESOLVED FURTHER THAT Board (which includes Nomination, Remuneration and Compensation Committee) be and is hereby authorized to do all deeds, acts, matters things and execute all such documents and writings as may be required to delegate all or any of its power herein conferred to any committee of Directors or any Director as it may in its absolute discretion deem necessary, expedient or desirable, in order to give effect to this resolution.

5. Alteration in Articles of Associations.

To consider and if thought fit, to pass with or without modification(s), the following resolution as an Special Resolution.

"RESOLVED THAT pursuant to the provisions of Sections 14 and all other applicable provisions of the Companies Act, 2013 ('Act') read with applicable Rules framed thereunder and other applicable statutory provisions (including any statutory modification(s) or re-enactment(s) thereof, for the time being in force), or any other applicable law(s), regulation(s), guideline(s) and subject to the such approvals, consents, sanctions and permissions as may be required from the Registrar of Companies, Mumbai, Maharashtra, Ministry of Corporate Affairs, or appropriate regulatory and statutory authorities, the approval of the members of the Company be and is hereby accorded to alter and substitute existing Clause 6 (2) of the Articles of Association of the Company with new Clause 6 (2) as under:

6 (2): Mode of further issue of Shares and Securities:

"A further issue of shares and securities may be made in any manner whatsoever as the Board may deem fit including by way of right issue, bonus issue, preferential offer, private placement and any other issue in accordance with the provisions of the Act. Further, Board shall have the power to issue, warrants or any other instruments which may entitle the holders thereof to subscribe to shares of the Company, in accordance with the provision of the Act."

RESOLVED FURTHER THAT approval of the Members of the Company be and is hereby accorded to the Board of Directors of the Company to do all such acts, deeds, matters and things and to take all such steps as may be required in this connection including seeking all necessary approvals to give effect to this Resolution and to settle any questions, difficulties or doubts that may arise in this regard."

NOTES

- 1. In view of the Covid-19 pandemic and pursuant to the General Circular Nos. 20/ 2020 dated 5th May, 2020 read with other relevant circulars including 10/2022 dated 28th December 2022 issued by the Ministry of Corporate Affairs ('MCA') (collectively referred to as 'MCA Circulars'), the Company is convening the Annual General Meeting ('AGM') through Video Conferencing ('VC')/ Other Audio-Visual Means ('OAVM'), without the physical presence of the Members at common venue. In compliance with the provisions of the Companies Act, 2013 ("Act"), SEBI (Listing Obligations and Disclosure Requirements) Regulations, 2015 ("Listing Regulations") and MCA Circulars, the AGM of the Company is being held through VC / OAVM on Monday, 21st August, 2023 at 11.00 a.m. (IST). The deemed venue for the 41st AGM will be 901, Raheja Chambers, Free Press Journal Marg, Nariman Point, Mumbai 400 001.
- 2. The Register of Beneficial Owners, Register of Members and the Share Transfer Books of the Company will remain closed from Tuesday, 15th August 2023 to Monday, 21st August 2023 (both days inclusive) for the purpose of Annual General Meeting.
- 3. The Explanatory Statement pursuant to Section 102 of the Act setting out material facts concerning the business under Item No. 3 of the Notice is annexed hereto. The relevant details, pursuant to Regulations 26(4) and 36 (3) of the SEBI Listing Regulations and Secretarial Standards on General Meetings issued by the Institute of Company Secretaries of India, in respect of Directors seeking

appointment/re-appointment at this AGM are also annexed. Requisite declarations have been received from Director/s for seeking appointment/re-appointment.

- 4. Pursuant to the provisions of the Act, a Member entitled to attend and vote at the AGM is entitled to appoint a proxy to attend and vote on his/her behalf and the proxy need not be a Member of the Company. Since this AGM is being held pursuant to the MCA Circulars through VC / OAVM, physical attendance of Members has been dispensed with. Accordingly, the facility for appointment of proxies by the Members will not be available for the AGM and hence the Proxy Form, Attendance Slip and Route Map of AGM are not annexed to this Notice.
- 5. In line with the relevant MCA Circulars and SEBI Circulars the Notice of the AGM along with the Annual Report 2022-23 is being sent only through electronic mode to those Members whose email addresses are registered with the Company / Depositories. The Notice convening the Forty-First AGM has been uploaded on the website of the Company at www.garnetint.com, and may also be accessed from the relevant section of the websites of the Stock Exchange i.e. BSE Limited at www.bseindia.com.
- 6. Members are hereby informed that under the Act, the company is obliged to transfer any money lying in the unpaid dividend account, which remains unpaid or unclaimed for a period of seven years from date of such transfer to the Unpaid Dividend Account, to the credit of the Investor Education and Protection Fund ("the Fund") established by the Central Government.
 - Further attention of the members is drawn to the provisions of Section 124(6) of the Act which require a company to transfer in the name of IEPF Authority all shares in respect of which dividend has not been paid or claimed for 7 (seven) consecutive years or more from the date of transfer to Unpaid Dividend Account of the Company. In view of this, Members are requested to claim their dividends from the Company, within the stipulated timeline. The Members, whose unclaimed dividends/shares have been transferred to IEPF, may claim the same by making an online application to the IEPF Authority in web form no. IEPF-5 available on www.iepf.gov.in.
- 7. SEBI vide circular dated 3rd November, 2021 has mandated the listed companies to have PAN, KYC, bank details and Nomination of all shareholders holding shares in physical form. Folios wherein any one of the cited details / documents are not available with us, on or after 1st October, 2023, shall be frozen as per the aforesaid SEBI circular. In view of the above, we urge the shareholders to submit the requisite details along with the supporting documents at the earliest.
 - In respect of shareholders who hold shares in the dematerialized form and wish to update their PAN, KYC, Bank Details and Nomination are requested to contact their respective Depository Participants.
- 8. Members holding shares in physical form, in identical order of names, in more than one folio are requested to send to the Company or Registrar, the details of such folios together with the share certificates and self-attested copies of PAN card of the holders for consolidating their holding in one folio. Requests for consolidation of share certificates shall be processed in dematerialized form.
- 9. The format of the Register of Members prescribed by the MCA under the Act requires the Company / Share Registrar and Transfer Agents to record additional details of Members, including their PAN details, e-mail address, bank details for payment of dividend etc. Form ISR-1 for capturing additional details is available on the Company's website and is also attached to this Annual Report. Members holding shares in physical form are requested to submit the filled in form to the Company or to its RTA Link Intime India Private Limited in physical mode as per instructions mentioned in the form. Members holding shares in electronic form are requested to submit the details to their respective DP only and not to the Company or RTA.

10. As per Regulation 40 of the SEBI Listing Regulations, as amended, securities of listed companies can be transferred only in dematerialized form with effect from 1st April, 2019, except in case of request received for transmission or transposition of securities. In view of this and to eliminate all risks associated with physical shares and for ease of portfolio management, Members holding shares in physical form are requested to consider converting their holdings to dematerialized form.

Pursuant to SEBI circular dated 25th January, 2022, securities of the Company shall be issued in dematerialized form only while processing service requests in relation to issue of duplicate securities certificate, renewal / exchange of securities certificate, endorsement, sub-division / splitting of securities certificate, consolidation of securities certificates/folios, transmission and transposition. Accordingly, Members are requested to make service requests by submitting a duly filled and signed Form ISR – 4, the format of which is available on the Company's website and on the website of the Company's RTA – Link Intime India Private Limited. It may be noted that any service request can be processed only after the folio is KYC Compliant.

- 11. To prevent fraudulent transactions, Members are advised to exercise due diligence and notify the Company of any change in address or demise of any Member as soon as possible. Members are also advised to not leave their demat account(s) dormant for long. Periodic statement of holdings should be obtained from the concerned DP and holdings should be verified from time to time.
- 12. To support the 'Green Initiative', Members who have not yet registered their email addresses are requested to register the same with their DPs in case the shares are held by them in electronic form and with RTA-Link Intime India Private Limited / Company in case the shares are held by them in physical form.
- 13. Members attending the AGM through VC / OAVM shall be counted for the purpose of reckoning the quorum under Section 103 of the Act.
- 14. The Company has a designated email ID for Redressal of Shareholders'/Investors' Complaints/Grievances. Hence, please write to us at secretarial@garnetint.com.
- 15. Instructions for e-voting and joining the AGM are as follows:

A. INFORMATION AND OTHER INSTRUCTIONS RELATING TO E-VOTING ARE AS UNDER:

- i. In compliance with Section 108 of the Act, read with the corresponding rules, and Regulation 44 of the Listing Regulations, the Company has provided a facility to its members to exercise their votes electronically through the electronic voting ("e-voting") facility provided by Link Intime India Private Limited. Shareholders who have cast their votes by remote e-voting prior to the AGM may participate in the AGM but shall not be entitled to cast their votes again. The manner of voting remotely by shareholders holding shares in dematerialized mode, physical mode and for members who have not registered their email addresses is provided in the instructions for e-voting section which forms part of this Notice.
- ii. Shri Sidharth Sharma (Membership No. FCS 7890) Proprietor of M/s Siddharth Sharma & Associates, Company Secretaries has been appointed as the Scrutinizer to scrutinize the e-voting at the meeting and remote e-voting process in a fair and transparent manner.
- iii. The voting rights shall be reckoned on the Paid Up value of the shares registered in the name of the Member/ Beneficial Owner (in case of electronic shareholding) as on the cut-off date i.e. Monday, 14th August 2023.

- iv. The Scrutinizer shall make a consolidated scrutinizer's report after scrutinizing the votes cast at the Meeting & through e-voting and submit the same to the Chairman, not later than 2 days of conclusion of the Meeting. The results declared along with the consolidated scrutinizer's report shall be placed on the website of the Company www.garnetint.com. The results shall simultaneously be communicated to the Stock Exchange.
- v. The Notice calling the AGM has been uploaded on the website of the Company at www.garnetint.com and can also be accessed from the websites of the Stock Exchange i.e. BSE Limited at Limited at www.bseindia.com.
- vi. Voting through electronic means
 - The Company is pleased to provide members, facility to exercise their right to vote on resolutions proposed to be considered at the 40th Annual General Meeting (AGM) by electronic means and the business may be transacted through e-Voting Services.
- vii. The facility of casting the votes by the members using an electronic voting system from a place other than venue of the AGM ("e-voting") will be provided by Link Intime India Private Limited.
- viii. The instructions for shareholders voting electronically are as under:
 - a) The voting period begins on Friday, 18th August 2023 at 9.00 a.m. and ends on Sunday, 20th August 2023 at 5.00 p.m. During this period shareholders of the Company, holding shares either in physical form or in dematerialized form, as on the cut-off date i.e. Monday, 14th August 2023 may cast their vote electronically. The e-voting module shall be disabled by Link Intime India Private Limited (LIIPL) for voting thereafter. Shareholders who have already voted prior to the meeting date would not be entitled to vote at the meeting venue.
 - b) Remote e-Voting Instructions for shareholders post change in the Login mechanism for Individual shareholders holding securities in demat mode, pursuant to SEBI circular dated December 9, 2020:

As per the SEBI circular dated December 9, 2020, individual shareholders holding securities in demat mode can register directly with the depository or will have the option of accessing various ESP portals directly from their demat accounts. Shareholders are advised to update their mobile number and email Id in their demat accounts to access e-Voting facility.

Login method for Individual shareholders holding securities in demat and physical mode is given below:

Type of share- holders	Login Method	
Individual Shareholders holding securities in demat mode with NSDL	a) If you are already registered for NSDL IDeAS facility, please visit the e-Services website of NSDL. Open web browser by typing the following URL: https://eservices.nsdl.com either on a Personal Computer or on a mobile. Once the home page of e-Services is launched, click on the "Beneficial Owner" icon under "Login" which is available under 'IDeAS' section. A new screen will open. You will have to enter your existing User ID and Password.	

- b) After successful authentication, you will be able to see e-Voting services under Value added services. Click on "Access to e-Voting" under e-Voting services and you will be able to see e-Voting page. Click on company name or e-Voting service provider name i.e. LINKINTIME and you will be re-directed to "InstaVote" website for casting your vote during the remote e-Voting period.
- c) If the user is not registered for IDeAS e-Services, option to register is available at https://eservices.nsdl.com. Select "Register Online for IDeAS "Portal or click at https://eservices.nsdl.com/SecureWeb/ IdeasDirectReg.jsp
- d) Visit the e-Voting website of NSDL. Open web browser by typing the following URL: https://eservices.nsdl.com either on a personal computer or on a mobile. Once the home page of e-Voting system is launched, click on the icon "Login" which is available under 'Shareholder/Member' section. A new screen will open. You will have to enter your User ID (i.e. your sixteen-digit demat account number hold with NSDL), Password/OTP and a Verification Code as shown on the screen. After successful authentication, you will be redirected to NSDL Depository site wherein you can see e-Voting page. Click on company name or e-Voting service provider name i.e. LINKINTIME and you will be redirected to "InstaVote" website for casting your vote during the remote e-Voting period.

Individual
Shareholders
holding
securities in
demat mode
with CDSL

- a) Users who have opted for CDSL Easi / Easiest facility, can login through their existing user id and password. The option will be made available to reach e-Voting page without any further authentication. The users to login Easi / Easiest are requested to visit CDSL website www. cdslindia.com and click on login icon & New System Myeasi Tab and then use your existing my easi username & password.
- b) After successful login the Easi / Easiest user will be able to see the e-Voting option for eligible companies where the e-voting is in progress as per the information provided by the company. On clicking the evoting option, the user will be able to see e-Voting page of the e-Voting service provider i.e. LINKINTIME for casting your vote during the remote e-Voting period or joining virtual meeting & voting during the meeting. Additionally, there are also links provided to access the system of all e-Voting Service Providers, so that the user can visit the e-Voting service providers' website directly.
- c) If the user is not registered for Easi/Easiest, the option to register is available at CDSL website www.cdslindia.com and click on login & New System Myeasi Tab and then click on registration option
- d) Alternatively, the user can directly access e-Voting page by providing demat account number and PAN No. from a link in www.cdslindia.com home page. The system will authenticate the user by sending OTP on registered Mobile & Email as recorded in the demat Account. After successful authentication, the user will be able to see the e-Voting option where the evoting is in progress and also able to directly access the system of all e-Voting Service Providers

Individual
Shareholders
(holding
securities in
demat mode)
& login
through their
depository
participants

You can also login using the login credentials of your demat account through your Depository Participant registered with NSDL/CDSL for e-Voting facility. Upon logging in, you will be able to see e-Voting option. Click on e-Voting option, you will be redirected to NSDL/CDSL Depository site after successful authentication, wherein you can see e-Voting feature. Click on company name or e-Voting service provider name i.e. LINKINTIME and you will be redirected to "InstaVote" website for casting your vote during the remote e-Voting period.

Individual
Shareholders
holding
securities in
Physical form/
Non-Individual
Shareholders
holding
securities in
demat mode

Individual Shareholders of the company, holding shares in physical form / Non-Individual Shareholders holding securities in demat mode as on the cut-off date for evoting may register for e-Voting facility of Link Intime as under:

- 1. Open the internet browser and launch the URL: https://instavote.linkintime.co.in Click on "Sign Up" under 'SHARE HOLDER' tab and register with your following details:
 - A. User ID: Shareholders holding shares in physical form shall provide Event No + Folio Number registered with the Company. Shareholders holding shares in NSDL demat account shall provide 8 Character DP ID followed by 8 Digit Client ID; Shareholders holding shares in CDSL demat account shall provide 16 Digit Beneficiary ID
 - B. PAN: Enter your 10-digit Permanent Account Number (PAN) (Members who have not updated their PAN with the Depository Participant (DP)/ Company shall use the sequence number provided to you, if applicable.
 - C. DOB/DOI: Enter the Date of Birth (DOB) / Date of Incorporation (DOI) (As recorded with your DP / Company in DD/MM/YYYY format)
 - D. Bank Account Number: Enter your Bank Account Number (last four digits), as recorded with your DP/Company.
 - Shareholders/ members holding shares in physical form but have not recorded 'C' and 'D', shall provide their Folio number in 'D' above. Shareholders holding shares in NSDL form, shall provide 'D' above.

Set the password of your choice (The password should contain minimum 8 characters, at least one special Character (@!#\$&*), at least one numeral, at least one alphabet and at least one capital letter).

Click "confirm" (Your password is now generated).

- 2. Click on 'Login' under 'SHARE HOLDER' tab.
- 3. Enter your User ID, Password and Image Verification (CAPTCHA) Code and click on 'Submit'.
- 4. After successful login, you will be able to see the notification for e- voting. Select 'View' icon.
- 5. E-voting page will appear.
- 6. Refer the Resolution description and cast your vote by selecting your desired option 'Favour / Against' (If you wish to view the entire Resolution details, click on the 'View Resolution' file link).
- 7. After selecting the desired option i.e. Favour / Against, click on 'Submit'. A confirmation box will be displayed. If you wish to confirm your vote, click on 'Yes', else to change your vote, click on 'No' and accordingly modify your vote.

c) Guidelines for Institutional shareholders:

• Institutional shareholders (i.e. other than Individuals, HUF, NRI etc.) and Custodians are required to log on the e-voting system of LIIPL at https://instavote.linkintime.co.in and register themselves as 'Custodian/ Mutual Fund / Corporate Body'. They are also required to upload a scanned certified true copy of the board resolution /authority letter/power of attorney etc. together with attested specimen signature of the duly authorized representative(s) in PDF format in the 'Custodian / Mutual Fund / Corporate Body' login for the Scrutinizer to verify the same.

- Individual Shareholders holding securities in Physical mode & e-voting service Provider is LINKINTIME have forgotten the password:
 - i. Click on 'Login' under 'SHARE HOLDER' tab and further Click 'forgot password'
 - ii. Enter User ID, select Mode and Enter Image Verification (CAPTCHA) Code and Click on 'Submit'.
- In case shareholders/ members is having valid email address, Password will be sent to his / her registered e-mail address.
- Shareholders/ members can set the password of his/her choice by providing the information about the particulars of the Security Question and Answer, PAN, DOB/DOI, Bank Account Number (last four digits) etc. as mentioned above.
- The password should contain minimum 8 characters, at least one special character (@!#\$&*), at least one numeral, at least one alphabet and at least one capital letter.

d) Individual Shareholders holding securities in demat mode with NSDL/ CDSL have forgotten the password:

- Shareholders/ members who are unable to retrieve User ID/ Password are advised to use Forget User ID and Forget Password option available at abovementioned depository/ depository participants website.
 - i. It is strongly recommended not to share your password with any other person and take utmost care to keep your password confidential.
 - ii. For shareholders/ members holding shares in physical form, the details can be used only for voting on the resolutions contained in this Notice.
 - iii. During the voting period, shareholders/ members can login any number of time till they have voted on the resolution(s) for a particular "Event".

e) Helpdesk for Individual Shareholders holding securities in demat mode:

In case shareholders/ members holding securities in demat mode have any technical issues related to login through Depository i.e. NSDL/ CDSL, they may contact the respective helpdesk given below:

Login Type	Help Desk	
	Members facing any technical issue in login can contact NSDL helpdesk by	
holding securities in	sending a request at evoting@nsdl.co.in or call at.: 022-4886 7000 and	
demat mode with NSDL	02224997000	
Individual Shareholders	Members facing any technical issue in login can contact CDSL helpdesk by	
holding securities in	sending a request at helpdesk.evoting@cdslindia.com or contact at toll	
demat mode with CDSL	free no. 1800 22 55 33	

f) Helpdesk for Individual Shareholders holding securities in physical mode/ Institutional shareholders:

In case shareholders/ members holding securities in physical mode/ Institutional shareholders have any queries regarding e-voting, they may refer the Frequently Asked Questions ('FAQs') and Instavote e-Voting manual available at https://instavote.linkintime.co.in, under Help section or send an email to enotices@linkintime.co.in or contact on: - Tel: 022 –4918 6000.

B. GENERAL GUIDELINES FOR SHAREHOLDERS:

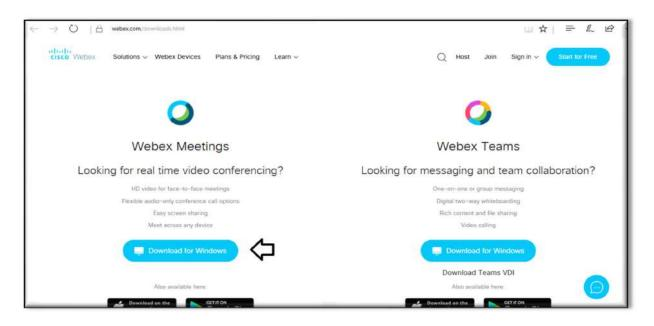
- I. During the voting period, shareholders can login any number of time till they have voted on the resolution(s) for a particular "Event".
- II. Shareholders holding multiple folios/demat account shall choose the voting process separately for each of the folios/demat account.
- III. In case the shareholders have any queries or issues regarding e-voting, please refer the Frequently Asked Questions ("FAQs") and Instavote e-Voting manual available at https://instavote.linkintime.co.in under help section or write email to enotices@linkintime.co.in or Call us:-Tel:022-49186000.
- IV. Any person, who acquires shares of the Company and become member of the Company after sending the Notice of AGM through electronic mode and holding shares as on the cutoff date, may obtain the login ID and password by sending a request at helpdesk. enotices@linkintime.co.in
- V. The Scrutinizer shall after the conclusion of e-Voting at the AGM, first download the votes cast at the AGM and thereafter unblock the votes cast through remote e-Voting and shall make a consolidated scrutinizer's report of the total votes cast in favour or against, invalid votes, if any, and whether the resolution has been carried or not, and such Report shall then be sent to the Chairman or a person authorized by him, within 48 (forty eight) hours from the conclusion of the AGM, who shall then countersign and declare the result of the voting forthwith.
- VI. The Results declared along with the report of the Scrutinizer shall be placed on the website of the Company www.garnetint.com after the declaration of result by the Chairman or a person authorized by him in writing. The results shall also be forwarded to the BSE Limited and the service provider Linkintime India Limited.
- 16. All correspondence including share transfer documents should be addressed to the RTA of the Company viz. Link Intime India Private Limited, C-101, 247 Park, L.B.S Marg, Vikhroli (West), Mumbai 400083, Tel:022-49186000, e-mail: rnt@linkintime.co.in.
- 17. The Securities and Exchange Board of India (SEBI) has mandated the submission of Permanent Account Number (PAN) by every participant in the securities market. Accordingly, members holding shares in electronic form are requested to submit their PAN to the Depository Participants with whom they maintain their demat accounts. Members holding shares in physical form should submit their PAN to the Company.
- 18. Members holding shares in physical form in single name are advised to avail of nomination facility. As per the provisions of Section 72 of the Companies Act 2013, the facility for making nomination is available for Members in respect of the shares held by them. Members, who have not yet registered their nomination, are requested to register the same by submitting Form No. SH-13. Nomination forms can be obtained from the RTA. Members are requested to submit the said details to their DP in case shares are held in electronic form and to the RTA in case shares are held in physical form.

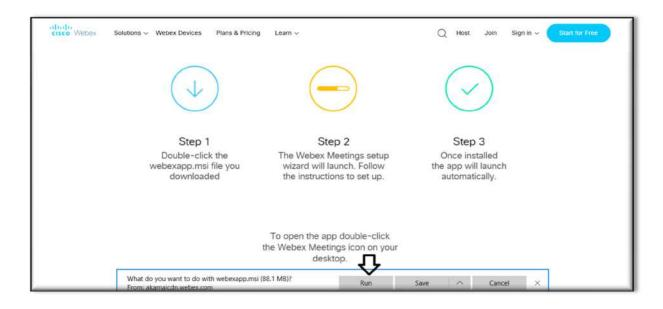
19. Process for those Shareholders whose email addresses are not registered with the Depositories for obtaining login credentials for e-voting for the resolutions proposed in this Notice:

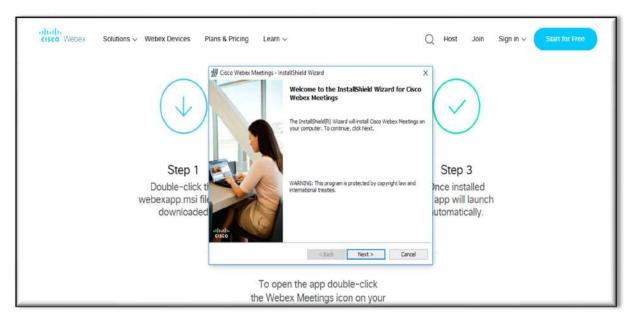
- a) For Physical shareholders: Kindly send an email with a scanned request letter duly signed by lst shareholder, providing the name, address and folio number, scanned copy of share certificate (font & back) and self-attested copy of PAN Card and Aadhar Card to secretarial@garnetint.com.
- b) For Demat Shareholders: Kindly update your email id with depository participant.

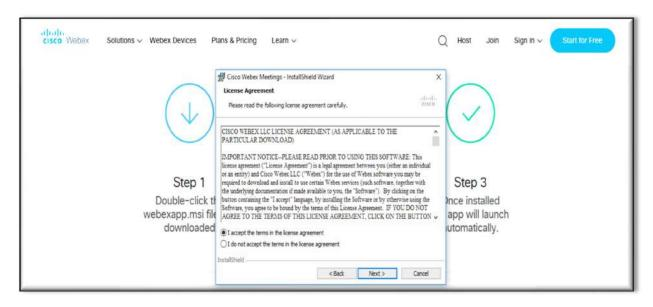
20. Instructions for Members for attending the AGM through InstaMeet (VC/OAVM) are as under:

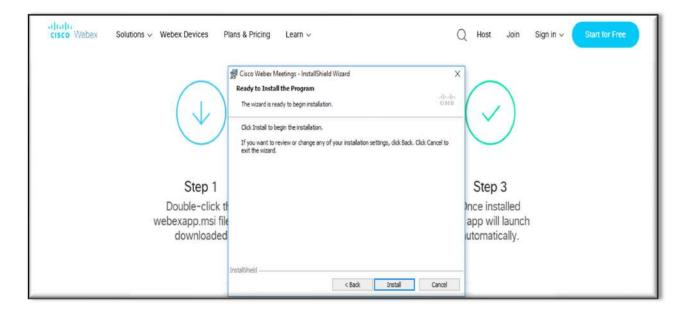
- (i) Please read the below instructions carefully for participating in the meeting. For any support, shareholders may also call the RTA on the dedicated number provided in the instructions.
- (ii) The Members are entitled to attend the Annual General Meeting through InstaMeet (VC/OAVM) provided by Link Intime by following the below mentioned process. Facility for joining the Annual General Meeting through VC/OAVM shall open 15 minutes before the time scheduled for the Annual General Meeting.
- (iii) The Members are requested to participate on first come first serve basis. Shareholders/Members with more than 2% shareholding, Promoters, Institutional Investors, Directors, KMPs, Chairpersons of Audit Committee, Nomination and Remuneration Committee, Stakeholders Relationship Committee and Auditors etc. may be allowed to the meeting without restrictions of first-come-first serve basis. Members can log in and join 15 (fifteen) minutes prior to the schedule time of the meeting. Participation is restricted up to 1,000 members only on first come serve basis.
- (iv) For a smooth experience of AGM proceedings, shareholders who are registered as speaker for the event are requested to download and install the Webex application in advance on the device that you would be using to attend the meeting by following the instructions as under:
 - a) Please download and install the Webex application by clicking on the link https://www.webex.com/downloads.html/











b) If you do not want to download and install the Webex application, you may join the meeting by following the process mentioned as under:

Step 1	Enter your First Name, Last Name and Email ID and click on Join Now	
1 (A)	If you have already installed the Webex application on your device, join the meeting by	
	clicking on Join Now	
1 (B)	If Webex application is not installed, a new page will appear giving you an option to either Add Webex to chrome or Run a temporary application. Click on Run a temporary application, an exe file will be downloaded. Click on this exe file to run the application and join the meeting by clicking on Join Now	



- 21. The Members will be provided with InstaMeet facility wherein Member shall register their details and attend the Annual General Meeting as under:
 - (i) Open the internet browser and launch the URL: https://instameet.linkintime.co.in

- (ii) Select the "Company" and "Event Date" from the Drop Down Box.
- (iii) Register with following details:
 - a) Demat Account No. or Folio No: Enter your 16 digit DP ID / Client ID or Beneficiary ID or Folio Number registered with the Company
 - b) PAN: Enter your 10 digit Permanent Account Number (PAN). (Members who have not updated their PAN with the Depository Participant (DP)/
 - c) Company shall use the sequence number provided to you, if applicable.
 - d) Mobile Number: Enter your mobile number.
 - e) Email ID: Enter your email id, as recorded with your DP/Company.
- (iv) Click on "Go to Meeting". (You are now registered for InstaMeet and your attendance is marked for the meeting).
- 22. The Members are encouraged to join the Meeting through Tablets/ Laptops connected through broadband for better experience.

The Members are required to use Internet with a good speed to avoid any disturbance during the meeting. Please note that Members connecting from Mobile Devices or Tablets or through Laptops connecting via Mobile Hotspot may experience Audio/Visual loss due to fluctuation in their network. It is therefore recommended to use stable Wi-FI or LAN connection to mitigate any kind of aforesaid glitches.

In case the members have any queries or issues regarding e-voting, you can write an email to instameet@linkintime.co.in or Call at: - Tel:(022-49186175).

Instructions for Shareholders/ Members to Speak during the Annual General Meeting through InstaMeet:

- 23. The Shareholders who would like to speak or ask questions during the meeting may register themselves as a speaker by sending their request mentioning their name, demat account number/folio number, email id, mobile number at agm.query@garnetint.com, at least 3 days prior to the date of Annual General Meeting. The same will be replied by the company suitably.
- 24. Shareholders will get confirmation on first come first served basis depending upon provision made by the Company.
- 25. Shareholders will receive 'speaking serial number' once they mark attendance for the meeting. Shareholders are requested to speak only when Moderator of the meeting will announce the name and serial number for speaking.
- 26. Other shareholder may ask questions to the panelist, via active chat-board during the meeting.
- 27. Please remember 'speaking serial number' and start your conversation with panelist by switching on video mode and audio of your device.
- 28. Those Members who have registered themselves as a speaker will only be allowed to express their views/ask questions during the meeting. The Company reserves the right to restrict the number of speakers depending on the availability of time for the Annual General Meeting.
- 29. The Members should allow to use camera and are required to use Internet with a good speed (preferably 2 MBPS download stream) to avoid any disturbance during the meeting.

Instructions for Shareholders/Members to Vote during the Annual General Meeting through InstaMeet:

- 30. Once the electronic voting is activated by the scrutinizer/moderator during the meeting, the members who have not exercised their vote through the remote e-voting can cast the vote as under
 - a) On the Shareholders VC page, click on the link for e-Voting "Cast your vote".
 - b) Enter Demat Account No. / Folio No. and OTP (received on the registered mobile number/registered email Id) received during registration for InstaMeet and click on 'Submit'.
 - c) After successful login, you will see "Resolution Description" and against the same the option "Favour/ Against" for voting.
 - d) Cast your vote by selecting appropriate option i.e. "Favour/Against" as desired. Enter the number of shares (which represents no. of votes) as on the cut-off date under 'Favour/Against'.
 - e) After selecting the appropriate option i.e. Favour/Against as desired and you have decided to vote, click on "Save". A confirmation box will be displayed. If you wish to confirm your vote, click on "Confirm", else to change your vote, click on "Back" and accordingly modify your vote.
 - f) Once you confirm your vote on the resolution, you will not be allowed to modify or change your vote subsequently.
- 31. The Members, who will be present in the Annual General Meeting through InstaMeet facility and have not casted their vote on the Resolutions through remote e-Voting and are otherwise not barred from doing so, shall be eligible to vote through e-Voting facility during the meeting.
- 32. The Members who have voted through Remote e-Voting prior to the Annual General Meeting will be eligible to attend/participate in the Annual General Meeting through InstaMeet. However, they will not be eligible to vote again during the meeting.
- 33. In case the shareholders/members have any queries or issues regarding e-voting, you can write an email to instameet@linkintime.co.in or call at: 022-49186175

By Order of the Board of Directors Suresh Gaggar Chairman (DIN: 00599561)

Mumbai, 14th July, 2023

Registered Office: Garnet International Limited CIN: L74110MH1995PLC093448 901, Raheja Chambers, Free Press Journal Marg, Nariman Point Mumbai 400021 Tel No: 91-022-22820714

Email ID: secretarial@garnetint.com Website: www.garnetint.com

Details of Directors seeking re-appointment / appointment at forthcoming Annual General Meeting [Pursuant to Regulations 26(4) and 36(3) SEBI (Listing Obligations and Disclosure Requirements) Regulations 2015 and Secretarial Standard - 2 on General Meetings]

Particulars	Mr. Ramakant Gaggar	
Age	50 Years	
Qualification	Commerce Graduate	
Experience	Mr. Ramakant Gaggar has been associated with Company since inception, he has a deep understanding of the intricacies of the Indian financial markets. Please refer company's website: www.garnetint.com for detailed profile.	
Terms & Conditions of Appointment/ Reappointment	As per the details provided under the resolution and explanatory statement for business item no. 3.	
Remuneration last drawn(including sitting fees, if any)	150000 p.m.	
Remuneration proposed to be paid	150000 p.m.	
Date of first appointment on the Board	24.09.2007	
Shareholding in the Company as on March 31, 2023	3757670 Equity Shares	
Relationship with other Directors/Key	Mr. Suresh Gaggar - Brother	
Managerial Personnel	Mr. Navratan Gaggar - Brother	
Number of meetings of the Board attended during the year	5	
Directorships of other Boards as on March 31,	Alaukik Mines & Power Pvt. Ltd	
2023	Mangal Savitri Investment Pvt. Ltd	
	Mangal Savitri Bizcon Pvt. Ltd	
	GVS Chemical Pvt. Ltd	
	Minex Explore Pvt. Ltd	
	Sukartik Clothing Pvt. Ltd.	
	Harco Silk Mills Pvt. Ltd.	
Membership / Chairmanship of Committees	Chairman – 0	
of other Boards as on March 31, 2023	Member - 3	

DETAILS OF SHAREHOLDING OF NON-EXECUTIVE DIRECTORS OF THE COMPANY

(Pursuant to Regulation 36(3) of the SEBI (LODR), Regulations, 2015)

S. No.	Name of Director	No. of Equity Shares
1	Mr. Vishnu Kanth Bhangadia	Nil
2	Mrs. Sandhya Lotlikar	Nil
3	Mr. Shyaam Taaparia	Nil

EXPLANATORY STATEMENT

The following Explanatory Statement, as required under Section 102 of the Companies Act, 2013 ("Act") sets out all material facts relating to the business under Item No. 4 & 5 of the accompanying Notice dated 14th July, 2023.

ITEM NO. 4:

Mr. Ramakant Gaggar (DIN: 01019838) was appointed as Managing Director of the Company for a period of

five years with effective from 28th June, 2018 and holds office up to 27th May, 2023. Mr. Ramakant Gaggar is a promoter director on the Board of the Company. Keeping in view his long association with the Company, his expertise, qualifications and experience as also the increased responsibilities on account of various expansion plans undertaken by the Company and its subsidiaries, your Board of Directors on the recommendations of Nomination and Remuneration Committee, approved and recommend for your approval for re-appointment and payment of remuneration, as detailed in the resolution, of Mr. Ramakant Gaggar as Managing Director, with effect from 28th May 2023 to 27th May 2028. The terms of Appointment and Remuneration as stated in the resolution may be regarded as an abstract of the terms of memorandum of concern or interest for the purposes of provisions of the Act.

Accordingly, the Board recommends the Special Resolution as set out at Item No. 4 of the accompanying Notice in relation to appointment of Mr. Ramakant Gaggar, for approval by the Members.

Except Mr. Ramakant Gaggar, Mr. Suresh Gaggar and Mr. Navratan Gaggar none of the Directors or Key Managerial Personnel or their relatives, are, in any way, concerned or interested, financially or otherwise, in this resolution.

ITEM NO. 5:

The Board of Directors in its meeting held on July 14, 2023 discussed that in order bring more clarity with regard to modes of further issue of shares and securities by the company, the existing clause 6 (2) of Articles of Association of the Company needs to be altered, therefore the said existing clause 6 (2) of Articles of the Company is altered and substituted with the new clause.

Accordingly, the Board recommends the Special Resolution as set out at Item No. 5 of the accompanying Notice in relation to alteration/substitution of Clause 6 (2) of Articles of the Company, for approval by the Members.

None of the Directors or Key Managerial Personnel or their relatives, are, in any way, concerned or interested, financially or otherwise, in this resolution.

By Order of the Board of Directors

Suresh Gaggar Chairman (DIN: 00599561)

Mumbai, 14th July, 2023

Registered Office:
Garnet International Limited
CIN: L74110MH1995PLC093448
901, Raheja Chambers, Free Press
Journal Marg, Nariman Point Mumbai 400021
Tel No: 91-022-22820714

Email ID: secretarial@garnetint.com Website: www.garnetint.com

BOARD'S REPORT

To Member`s,

The Directors present their Forty-First (4lth) Annual Report with the Audited Financial Statements for the year ended 3lst March, 2023.

1. FINANCIAL RESULTS (under Indian AS)

Financial Results are as under:

(Rs. in Lakhs)

Particulars	Standalone		Consolidated	
	Year ended	Year ended	Year ended	Year ended
	31.03.2023	31.03.2022	31.03.2023	31.03.2022
Income for the year	2161.57	1039.45	5933.09	4384.39
Expense for the year	1975.96	1322.32	5551.43	4470.68
Profit before Tax and Interest	185.62	(282.87)	381.66	(86.29)
Current Tax	-		50.57	55.70
Provisions for Taxation/ Deferred	(0.04)	0.39	4.81	(17.07)
Tax				
Net Profit / (Loss) for the Current	185.66	(283.26)	326.27	(124.92)
Year				
Minority Interest & Profit from	,	-	42.04	47.34
Associate Company				
Net Profit After Tax	185.66	(283.26)	284.23	(172.27)
Transfer to General Reserves	-	-	-	
Balance carried to Balance Sheet	185.66	(283.26)	284.23	(172.27)

2. OPERATIONS

The Standalone Operating Income of the Company is derived from a mix of dividend, interest income, income from derivatives and other income. During the year under review, on Standalone basis your Company recorded a total income of Rs. 2161.57 Lakhs as compared to last year's total Income of Rs. 1039.45 Lakhs and Net Profit of Rs. 185.66 Lakhs as compared to last year's net loss of Rs. 283.26 Lakhs.

DIVIDEND

Board of Directors has decided not to recommend any dividend for the year ended 31st March 2023.

4. TRANSFER TO RESERVES

No amount was transferred to General Reserve during the year.

5. MANAGEMENT DISCUSSION AND ANALYSIS

Global Markets

Global economic growth is estimated to have slumped to 3.4% in 2022, due to tight monetary policy by central banks globally to control the inflation caused by Russia-Ukraine war, which has disrupted supply chain and led to steep surge in commodity and fuel cost triggering energy crisis in Europe and hampered economic activity. Further the rise of new omicron variant caused new lockdowns and travel restrictions in some countries including China which imposed more frequent lockdown under its zero Covid policy and

along with stress in the real estate market, has weakened economic growth in China. All these factors had a negative impact on economic growth, which slowed down to 3.4% in 2022 from 6.1% in 2021. According to IMF, global growth is projected to decelerate to 2.9% in 2023 on the back of high and persistent inflation, diminishing policy support, and elevated financial and geopolitical uncertainties.

Further aggressive monetary tightening by US Fed weighed on investment and economic activity and led to decline in business confidence. Global trade remains largely subdued due to global supply chain disruptions and bottlenecks in international freight movement along with weakening external demand. Further, the turbulence in global financial markets has ensued uncertainty in gold prices and has once again made it a safe heaven. With growing demand for gold from central banks, gold prices are testing previous highs around the level of USD 2,000/ounce. The "de-dollarization" strategy being adopted by central banks has led to this incremental demand.

Indian Markets & Economy

Geopolitical conflict between Russia and Ukraine disrupted supply chain and resulted in high food and energy prices. However, the Indian economy remained remarkably resilient to external environment owing to ongoing policy reforms and prudent regulatory measures which ensured strong macroeconomic fundamentals and helped the country navigate global and domestic challenges. The services sector supported growth while manufacturing sector was impacted due to elevated input prices and uneven demand recovery. Higher government spending on infrastructure sector supported investment growth during the year. However, monetary tightening by the RBI, widening of current account deficits and decline in growth of exports capped economic growth prospects.

The growth in the Indian economy is expected to slightly decline to 6.1% in FY24 led by decrease in consumer demand, confidence and business due to rising interest rates. However, growth is expected to pick up in the second half of the fiscal year with revival in manufacturing and trade activity and pick up in credit and investment cycle. The government's initiatives such as PM Gati Shakti, the National Logistics Policy, and the PLI scheme are expected to support economic growth. However, the government must address challenges such as inflationary pressures and promote private investment and growth. Overall, India's economic outlook remains positive, and the government's proactive measures are expected to support growth in the coming years.

In India, corporate and the services sector has not been substantially negatively impacted due to ongoing geo-political tensions. Even so, the year FY 2022-23 recorded a lower earnings growth for the Nifty 50 companies than what was estimated by analysts at the beginning of the financial year. The Nifty 50 recorded an approximate fall of 2.5%, but showed impressive resilience given the global circumstances & food grain distribution. The world remains behest with nations expressing differences which could escalate further. In the month of April 2023, China initiated naval and air exercises close to Taiwan. The year will be a test for the western world to manage political tensions and economic disruptions. Another geo-political crisis or escalation of the Russian-Ukraine war could be disastrous for the world at large.

Risks and Concerns

The very nature of the Company's business makes it subject to various kinds of risks. The Company encounters credit risk and operational risks in its daily business operations. Further the performance of the Company is dependent on the capital markets for its returns. Even though it is envisaged that Indian stock market will continue to do well, global concerns can result in sharp corrections.

Financial Performance and Operational Review

The paid up equity share capital of the Company as on March 31, 2023 stands at Rs. 19,63,50,000/- divided into 1,96,35,000 fully paid up equity shares of Rs. 10/- each.

Net Worth

The Net Worth of the Company stands at Rs. 2655.39 lakhs.

Total Income

During the year total income was reported at Rs. 2161.57 lakhs.

Credit Facilities

The Company has not availed any credit facility. It has consistently been able to meet its financial needs through internal accruals.

Finance Cost

The finance cost of the Company stands at Nil

Tax Expense

The Company has incurred a tax expense of Nil in the current year.

6. FIXED DEPOSITS

The Company has not accepted any public deposits under the provisions of the Companies Act, 2013 ('Act').

7. PARTICULARS OF LOANS, GUARANTEES OR INVESTMENTS

The provisions of section 186 of the Act pertaining to investment, guarantee and lending activities are not applicable to the Company since the Company is a Non Banking Financial Company ("NBFC") whose principal business is acquisition of securities.

8. CONSOLIDATED FINANCIAL STATEMENTS

The Consolidated Financial Statements of the Company form part of the Annual Report. The annual accounts of the subsidiary company and related detailed information are available on the website of the Company and the same may be obtained by writing to the Company Secretary at the Registered e-mail ID of the Company: secretarial@garnetint.com

The consolidated financial results reflect the operations of Sukartik Clothing Pvt. Ltd. ("Sukartik") (Subsidiary). The Company has adopted a Policy for determining Material Subsidiaries in terms of Regulation 16(1)(c) of the SEBI (Listing Obligations and Disclosure Requirements) Regulations, 2015 ("SEBI Listing Regulations").

The Company has adopted a Policy for determining Material Subsidiaries in terms of Regulation 16(1)(c) of the SEBI (Listing Obligations and Disclosure Requirements) Regulations, 2015 ("SEBI Listing Regulations"). The Policy, as approved by the Board, is available on the Company's website: www.garnetint.com.

9. SUBSIDIARY COMPANIES

The Company is having one material Subsidiary i.e. Sukartik Clothing Private Limited. There are no associate or Joint Venture Companies within the meaning of Section 2(6) of the Companies Act, 2013. There has been no material change in the nature of business of the Subsidiaries.

In accordance with the General Circular issued by the Ministry of Corporate Affairs, Government of India, the Balance Sheet, Statement of Profit & Loss and other documents of the Subsidiary Companies are not being attached with the Balance Sheet of the Company. However, the financial information of the Subsidiary Companies is disclosed in the Annual Report in compliance with the said circular in Form AOC 1 as Annexure - A.

10. BOARD AND COMMITTEE MEETINGS

During the year under review, Five Board Meetings were held. The details of the composition of the Board and its Committees and of the Meetings held and attendance of the Directors at such Meetings are provided in the Corporate Governance Report. There have not been any instances during the year when recommendations of the Audit Committee were not accepted by the Board.

11. DIRECTORS' RESPONSIBILITY STATEMENT

Based on the framework of internal financial controls and compliance systems established and maintained by the Company, work performed by the internal, statutory and secretarial auditors including audit of internal financial controls over financial reporting by the statutory auditors and the reviews performed by Management and the relevant Board Committees, including the Audit Committee, the Board is of the opinion that the Company's internal financial controls were adequate and effective during the financial year 2022-23.

Accordingly, pursuant to Section 134(3)(c) and 134(5) of the Companies Act, 2013, the Board of Directors, to the best of their knowledge and ability, confirm that: –

- a. in the preparation of the annual accounts, the applicable accounting standards have been followed and that there are no material departures;
- b. they have selected such accounting policies and applied them consistently and made judgments and estimates that are reasonable and prudent, so as to give a true and fair view of the state of affairs of the Company at the end of the financial year and of the profit of the Company for that period;
- c. they have taken proper and sufficient care for the maintenance of adequate accounting records in accordance with the provisions of the Act, for safeguarding the assets of the Company and for preventing and detecting fraud and other irregularities;
- d. they have prepared the annual accounts on a going concern basis;
- e. they have laid down internal financial controls to be followed by the Company and that such internal financial controls are adequate and are operating effectively;
- f. They have devised proper systems to ensure compliance with the provisions of all applicable laws and that such systems are adequate and operating effectively.

12. RISK MANAGEMENT

The Company has adopted a Risk Management Policy in accordance with the provisions of the Act and Regulation 17(9) of the SEBI Listing Regulations. It establishes various levels of risks with its varying levels of probability, the likely impact on the business and its mitigation measures.

The Company has a robust Risk Management framework to identify, evaluate business risks and opportunities. This framework seeks to create transparency, minimize adverse impact on the business objectives and enhance the Company's competitive advantage.

13. INTERNAL CONTROL SYSTEMS

The Company maintains appropriate systems of internal controls, including monitoring procedures, to ensure that all assets and investments are safeguarded against loss from unauthorized use or disposition. Company policies, guidelines and procedures provide for adequate checks and balances and are meant to ensure that all transactions are authorized, recorded and reported correctly.

The Internal Auditors reviews the efficiency and effectiveness of these systems and procedures. Added objectives include evaluating the reliability of financial and operational information and ensuring compliances with applicable laws and regulations. The Internal Auditors submit their Report periodically which is placed before and reviewed by the Audit Committee.

14. VIGIL MECHANISM / WHISTLE BLOWER POLICY

The Company has adopted a Whistle Blower Policy to provide a formal mechanism to the Directors and employees to report their concerns about unethical behavior, actual or suspected fraud or violation of the Company's Code of Conduct or ethics policy. The Policy provides for adequate safeguards against victimization of employees who avail of the mechanism and also provide for direct access to the Chairman of the Audit Committee. It is affirmed that no personnel of the Company has been denied access to the Audit Committee Chairman.

15. RELATED PARTY TRANSACTIONS

All Related Party Transactions that were entered into during the financial year were on an arm's length basis, in the ordinary course of business and were in compliance with the applicable provisions of the Act and the Listing Regulations. There were no materially significant Related Party Transactions made by the Company with Promoters, Directors, Key Managerial Personnel which may have a potential conflict with the interest of the Company at large.

All Related Party Transactions are placed before the Audit Committee for approval. Prior omnibus approval of the Audit Committee is obtained for the transactions which are repetitive in nature. A statement of all Related Party Transactions is placed before the Audit Committee for its review on a quarterly basis, specifying the nature, value and terms and conditions of the transactions, if any.

16. CORPORATE SOCIAL RESPONSIBILITY

In terms of section 135 and Schedule VII of the Act, the Board of Directors has constituted a CSR Committee under the Chairmanship of Mr. Suresh Gaggar. Mrs. Sandhya Lotlikar, Mr. Shyaam Taaparia and Mr. Ramakant Gaggar are the other members of the Committee.

The Annual Report on CSR activities is annexed herewith as "Annexure B".

17. CHANGE IN NATURE OF BUSINESS

There has been no change in nature of business of the company during the F.Y. 2022-2023. Your company is engaged in other financial services i.e. Investment in securities etc so there is only one segment reporting as per IND AS 108

18. POLICY ON PREVENTION, PROHIBITION AND REDRESSAL OF SEXUAL HARASSMENT AT WORK PLACE

The Company has adopted a policy on Prevention, Prohibition and Redressal of Sexual Harassment at the Workplace, in line with the provisions of the Sexual Harassment of Women at Workplace (Prevention, Prohibition and Redressal) Act 2013 and the Rules thereunder. The Policy aims to provide protection to employees at the work place and prevent and redress complaints of sexual harassment and for matters

connected or incidental thereto, with the objective of providing a safe working environment, where employees feel secure. The Company has also constituted an Internal Complaints Committee, known as the Prevention of Sexual Harassment ("POSH") Committee, to inquire into complaints of sexual harassment and recommend appropriate action.

The Company had no complaints of sexual harassment at the beginning of the year and has not received any complaints during the financial year. Accordingly, there are no complaints pending at the end of the financial year 2022-2023.

19. SIGNIFICANT AND MATERIAL ORDERS PASSED BY THE REGULATORS OR COURTS

There are no significant material orders passed by the Regulators / Courts which would impact the going concern status of the Company and its future operations.

20. DIRECTORS AND KEY MANAGERIAL PERSONNEL

Pursuant to the provisions of the Act and the Company's Articles of Association, Mr. Ramakant Gaggar (DIN 01019838), retires by rotation and, being eligible, offers himself for re-appointment. A resolution seeking shareholder approval for his reappointment forms part of the Notice.

Mr. Ramakant Gaggar was appointed as Managing Director of the Company, for a period of five years and his terms was expired on 27th May, 2023. The Board of Directors in their meeting held on 27th May, 2023 approved his re-appointment for a further period of five years with effect from 28th May, 2023 to 27th May, 2028 on the recommendations of Nomination and Remuneration Committee, subject to the approval of the shareholders of the Company.

Ms. Shipra Rathi was appointed as Company Secretary & Compliance Officer of the Company on October 11, 2022, in place of Ms. Kumkum Shah, who resigned effective October 10, 2022.

Pursuant to the provisions of Section 149 of the Act, the Independent Directors have submitted declarations that each of them meets the criteria of independence as provided in Section 149(6) of the Act along with Rules framed thereunder and Regulation 16(1)(b) of the SEBI Listing Regulations. In terms of Regulation 25(8) of SEBI Listing Regulations there has been no change in the circumstances affecting their status as Independent Directors of the Company. Further, the Non-Executive Directors of the Company had no pecuniary relationship or transactions with the Company.

Pursuant to the provisions of Section 203 of the Act, Mr. Sanjay Raut, Chief Financial Officer continued as Key Managerial Personnel of the Company as on 31st March, 2023.

Details pertaining to Director seeking re-appointment together with other directorships and committee membership have been given in the annexure to the Notice of the AGM in accordance with the requirements of the SEBI Listing Regulations and Secretarial Standard-2 on General Meetings.

21. ANNUAL EVALUATION OF BOARD PERFORMANCE AND PERFORMANCE OF ITS COMMITTEES AND OF INDIVIDUAL DIRECTORS

Pursuant to the provisions of the Act and Listing Regulations, the Board has carried out an annual evaluation of its own performance, performance of the Directors individually as well as the evaluation of the working of its committees.

The Nomination and Remuneration Committee has defined the evaluation criteria, procedure and time schedule for the Performance Evaluation process for the Board, its Committees and individual Directors,

including the Chairman of the Company. The above criteria are broadly based on the Guidance Note on Board Evaluation issued by the Securities and Exchange Board of India on 5th January, 2017.

For evaluating the Board as a whole, views were sought from the Directors on various aspects of the Board's functioning such as degree of fulfilment of key responsibilities, Board Structure and composition, establishment, delineation of responsibilities to various committees, effectiveness of Board processes, information and functioning, Board culture and dynamics, quality of relationship between the Board and the management.

Similarly, views from the Directors were also sought on performance of individual Directors covering various aspects such as attendance and contribution at the Board/Committee Meetings and guidance/support to the management outside Board/Committee Meetings. In addition, the chairman was also evaluated on key aspects of his role, including setting the strategic agenda of the Board, encouraging active engagement by all Board members and promoting effective relationships and open communication, communicating effectively with all stakeholders and motivating and providing guidance to the Executive Director.

Areas on which the Committees of the Board were assessed included degree of fulfillment of key responsibilities, adequacy of Committee composition, effectiveness of meetings, Committee dynamics and quality of relationship of the Committee with the Board and the Management.

The performance evaluation of the Independent Directors was carried out by the entire Board. The performance evaluation of the Chairman and the Non-Independent Directors was carried out by the Independent Directors who also reviewed the performance of the Board as a whole. The Nomination and Remuneration Committee also reviewed the performance of the Board, its Committees and of individual Directors.

22. REMUNERATION POLICY

The Board has, on the recommendation of the Nomination & Remuneration Committee framed a policy for selection and appointment of Directors, Senior Management and their remuneration.

23. AUDITORS

(i) Statutory Auditors

M/s. B.M. Gattani & Co., Chartered Accountants, Mumbai, (ICAI Registration No. 113536W) have been appointed as an Auditor of the Company from 37th Annual General meeting of the Company till the Conclusion of the 42th Annual General Meeting of the Company pursuant to provisions of the section 139, 141 and other applicable provisions of the Act and rules issued thereunder (including all statutory modification and amendment made from time to time).

Auditors report for the financial year ended 31st March, 2023 forms part of this Annual Report. Following mentioned remarks are given by the Auditors of the Company in their Audit Report for the year ended 31st March, 2023:

- a) The Holding Company has granted interest free unsecured loan to its subsidiary company (parties covered under section 186 of the Companies Act, 2013), which is in non-compliance of provisions of Section 186(7) of the Act.
- b) The Holding Company has granted interest free unsecured Inter-Corporate loan (parties covered under section 186 of the Companies Act, 2013) of Rs. 1,22,00,000/-, which is in non-compliance of provisions of Section 186(7) of the Act.
- c) The Holding Company has neither paid nor provided interest on its borrowings during the financial year. Had such interest been recognised, the finance cost and interest liability for the year ended March 31, 2023 would have been

further increased to that extent. Consequently, the reported Profit after Other Comprehensive Income by the Company for the year would have been further reduced to that extent.

- d) The Subsidiary company has not made provision for Employee benefits as per IND-AS 19 which deals with "Employee Benefits".
- e) The Subsidiary Company has neither paid nor provided interest on its borrowings during the financial year. Had such interest been recognised, the finance cost and interest liability for the year ended March 31, 2023 would have been further increased to that extent. Consequently, the reported Profit after Other Comprehensive Income by the Holding Company for the year would have been further reduced to that extent.
- f) Due to technical error on the RBI Portal, the Holding Company was unable to digitally sign all the mandatory RBI returns for the year ended 2022, already filed on the portal.
- g) Some of the balances of Trade Receivables, Deposits, Loans and Advances, Advance received from customers and Trade payable are subject to confirmation from the respective parties and consequential reconciliation/adjustment. The Consequential impact thereof on the account is not ascertainable.

Management Reply for the Remark given by Statutory Auditor:

The Company is in talk with management of its material subsidiary so that adequate provisions for the employee benefit shall be made. Company ensures to recover the interest from subsidiary company in next financial year. The Company also ensure to take corrective for other matters.

(ii) Secretarial Auditors

Pursuant to the provisions of Section 204 of the Act and The Companies (Appointment and Remuneration of Managerial Personnel) Rules, 2014, the Company has appointed M/s. Siddharth Sharma & Associates, Practicing Company Secretaries to undertake the Secretarial Audit of the Company. The Report of the Secretarial Auditor is annexed herewith as "Annexure C"

Pursuant to the provisions of Section 204 of the Act and the Rules made thereunder, the Board of Directors of Sukartik Clothing Private Limited (Sukartik), material subsidiary of the Company, had appointed M/s. Siddharth Sharma & Associates, Practicing Company Secretaries to undertake the Secretarial Audit of Sukartik for the year ended 31st March, 2023. The Secretarial Audit Report of Sukartik is given as "Annexure D".

(iii) Cost Records and Cost Auditors

The provisions of Cost Audit and Records as prescribed under Section 148 of the Act, are not applicable to the Company.

24. SECRETARIAL STANDARDS OF ICSI

The Company is in compliance with the Secretarial Standards on Meetings of the Board of Directors (SS-1) and General Meetings (SS-2) issued by the Institute of Company Secretaries of India and approved by the Central Government.

25. CORPORATE GOVERNANCE

The Annual Report contains a separate section on the Company's corporate governance practices, together with a certificate from the Company's Auditors confirming compliance, as per SEBI Listing Regulations.

26. BUSINESS RESPONSIBILITY REPORTING

Regulation 34 (2) (f) of SEBI (LODR) Regulations related to Business Responsibility Report is not applicable to the Company.

27. ANNUAL RETURN

Pursuant to Section 92(3) read with Section 134(3)(a) of the Act, the Annual Return in Form MGT-7 for FY 2022-23 will be uploaded on the Company's website: www.garnetint.com.

28. REPORTING FRAUD

During the year under review, the Statutory Auditor and Secretarial Auditor have not reported any instances of frauds committed in the Company by its Officers or Employees, to the Audit Committee under Section 143(12) of the Act details of which needs to be mentioned in this Report.

29. PARTICULARS REGARDING CONSERVATION OF ENERGY, TECHNOLOGY ABSORPTION AND FOREIGN EXCHANGE EARNINGS AND OUTGO

Since the company is a Investment Company and has no manufacturing activity or other operations. Therefore, the provisions of Section 134 (3) (m) of the Companies Act, 2013 read with Companies (Accounts) Rules, 2014 are not applicable. There were no foreign exchange earnings or outgoing during the financial year ended 31st March, 2023.

30. PARTICULARS OF EMPLOYEES AND REMUNERATION

The information required under Section 197(12) of the Act read with Rule 5(1) of The Companies (Appointment and Remuneration of Managerial Personnel) Rules, 2014, is annexed as "Annexure E".

Details required under the provisions of section 197(12) of the Act read with rule 5(2) and (3) of the Companies (Appointment and Remuneration of Managerial Personnel) Rules, 2014, will be made available to any member on request, as per provisions of section 136(1) of the Act.

31. ACKNOWLEDGEMENTS

The Board wishes to place on record their sincere appreciation for the continued support which the Company has received from all its stakeholders and above all, its employees.

For and on behalf of the Board of Directors

Suresh Gaggar Chairman

DIN: 00599561

ANNEXURE - A

Form AOC-1

(Pursuant to first proviso to sub-section (3) of section 129 read with rule 5 of Companies (Accounts) Rules, 2014) Statement containing salient features of the financial statement of subsidiaries/associate companies/joint ventures

Part "A": Subsidiaries (Information in respect of each subsidiary to be presented with amounts in Rs in Lakhs)

S. No.	Particulars	Details
1.	Name of the subsidiary	Sukartik Clothing Private Limited
2.	Reporting period for the subsidiary concerned, if different from the holding company's reporting period	1 st April, 2022 to 31 st March, 2023
3.	Reporting currency and Exchange rate as on the last date of the relevant Financial year in the case of foreign subsidiaries	NA
4.	Share capital	30.10
5.	Reserves & surplus	1300.13
6.	Total assets	4038.89
7.	Total Liabilities	2738.76
8.	Investments	17.00
9.	Turnover	3771.51
10.	Profit before taxation	196.04
11.	Provision for taxation	55.43
12.	Profit after taxation	140.61
13.	Proposed Dividend	Nil
14.	Percentage of shareholding	70.10%

Notes:

- a) Names of subsidiaries which are yet to commence operations: Not Applicable
- b) Names of subsidiaries which have been liquidated or sold during the year Not Applicable

Part "B": Associates and Joint Ventures: Not Applicable

For and on behalf of the Board of Directors

Suresh GaggarRamakant GaggarChairmanManaging DirectorDIN: 00599561DIN: 01019838

ANNEXURE - B

Annual Report on Corporate Social Responsibility Activities as prescribed under Section 135 of the Companies Act, 2013 and Companies (Corporate Social Responsibility Policy) Rules, 2014

1	A brief outline of the Company's	The Company has framed a CSR Policy in compliance with the	
	CSR Policy including overview of	provisions of the Companies Act, 2013 and Rules made	
	projects or programs proposed to	thereunder. The CSR Policy provides for carrying out CSR	
	be undertaken and a reference to	activities in respect of those areas as provided in Schedule VII	
	the web-link to the CSR Policy	of the Companies Act, 2013.	
	and projects or programs.		
		The CSR policy is placed on the Company's website	
		www.garnetint.com	
2	The composition of the CSR	Mr. Suresh Gaggar, Chairman (Non-Independent)	
	Committee	Mr. Shyaam Taaparia, Independent Director	
		Mrs. Sandhya Lotlikar, Independent Director	
		Mr. Ramakant Gaggar, Managing Director	
3	Average Net profit of the Company	7	
	for the last three financial years	(128.24) Lacs	
4	Prescribed CSR Expenditure (two	Not Applicable in FY 2022-23	
	per cent of the amount as		
	mentioned in item 3 above)		
5	Details of the CSR spent during	Company did not meet the criteria in terms of Section 135 of	
	the financial year:	Companies Act, 2013 and the Companies (Corporate Social	
		Responsibility) Rules, 2014 and hence your Company was not	
		required to spend any amounts towards CSR based activities for the financial year 2022-23.	
		1 101 the initialitial year 2022 23.	

The CSR Committee confirms that the implementation and monitoring of the CSR Policy is in compliance with the CSR objectives and Policy of the Company.

For and on behalf of the Board of Directors

Suresh Gaggar
Chairman
Managing Director
DIN: 00599561
DIN: 01019838

Annexure - C

SECRETARIAL AUDIT REPORT

For the Financial Year Ended on March 31, 2023 [Pursuant to section 204(1) of the Companies Act, 2013 and Rule No. 9 of the Companies (Appointment and Remuneration Personnel) Rules, 2014]

To, The Members, Garnet International Limited 901, Raheja Chambers, Nariman Point, Mumbai - 400 021.

We have conducted the Secretarial Audit of the compliance of applicable statutory provisions and the adherence to good corporate practices by Garnet International Limited (hereinafter called the Company). Secretarial Audit was conducted in a manner that provided us a reasonable basis for evaluating the corporate conducts/statutory compliances and expressing our opinion thereon.

Based on our verification of the Company's books, papers, minute books, opinion received, forms and returns filed and other records maintained by the company, information to the extent provided by the company, its officers, agents and authorized representatives during the conduct of secretarial audit, the explanations and clarifications given to us and the representations made by the Management and considering the relaxations granted by the Ministry of Corporate Affairs and Securities and Exchange Board of India warranted due to the spread of the Covid-19 pandemic, we hereby report that in our opinion, the company has, during the audit period covering the financial year ended on March 31, 2023 generally complied with the statutory provisions listed hereunder and also that the Company has proper Board processes and compliance mechanism in place to the extent, in the manner and subject to the reporting made hereinafter:

We have examined the books, papers, minute books, forms and returns filed and other records maintained by the Company for the financial year ended on 31st March, 2023 according to the provisions of (as amended):

- i. The Companies Act, 2013 (the Act) and the rules made there under;
- ii. The Securities Contracts (Regulation) Act, 1956 (SCRA) and the rules made there under;
- iii. The Depositories Act, 1996 and the Regulations and Bye-laws framed there under;
- iv. Foreign Exchange Management Act, 1999 and the rules and regulations made there under to the extent of Foreign Direct Investment, Overseas Direct Investment and External Commercial Borrowings;
- v. The Regulations and Guidelines prescribed under the Securities and Exchange Board of India Act, 1992 (SEBI Act) viz. :
 - a) The Securities and Exchange Board of India (Substantial Acquisition of Shares and Takeovers) Regulations, 2011;
 - b) The Securities and Exchange Board of India (Prohibition of Insider Trading) Regulations, 1992.
 - c) The Securities and Exchange Board of India (Issue of Capital and Disclosure Requirements) Regulations, 2009; (not applicable to the Company during the audit period)
 - d) The Securities and Exchange Board of India (Share Based Employee Benefits) Regulations, 2014; (not applicable to the Company during the audit period)
 - e) The Securities and Exchange Board of India (Issue and Listing of Debt Securities) Regulations, 2008; (not applicable to the Company during the audit period)
 - f) The Securities and Exchange Board of India (Registrars to an Issue and Share Transfer Agents) Regulations, 1993 regarding the Companies Act and dealing with client; (not applicable to the Company during the audit period)
 - g) The Securities and Exchange Board of India (Delisting of Equity Shares) Regulations, 2009; (not

applicable to the Company during the audit period)

h) The Securities and Exchange Board of India (Buyback of Securities) Regulations, 1998; (not applicable to the Company during the audit period)

- vi. In our opinion and as identified and informed by the Management, the following laws are specifically applicable to the company as the Company is engaged in the activity of secondary market trading in securities and derivatives:
 - a) Reserve Bank of India Act, 1934.
 - b) RBI Regulations on Non-Banking Financial (Non Deposits Accepting or Holding) Companies.

We have also examined compliance with the applicable clauses of the following:

- a) Secretarial Standards issued by the Institute of Company Secretaries of India with respect to Board and General Meetings.
- b) The Listing Agreement entered into by the Company with BSE Limited read with the Securities and Exchange Board of India (Listing Obligations and Disclosure Requirements) Regulations, 2015.

During the period under review and as per the explanations and clarifications given to us and the representation made by the management, the company has generally complied with the provisions of the Act, Rules, Regulations, Guidelines, Standards, etc as mentioned above, except the following:

- a) The Company has granted interest free unsecured loan to its subsidiary company and other corporate entities, which is in non- compliance of provisions of Section 186(7) of the Act.
- b) The Company has neither paid nor provided interest on its borrowings during the financial year.
- c) Due to technical error on the RBI Portal, the Company failed to affix DSC on applicable returns for FY ended 2022 after uploading the same on RBI Portal.

We further report that the Compliance by the company of applicable Financial Laws like Direct & Indirect Tax Laws, including GST etc., has not been reviewed in this Audit since the same has been subject to review under/by the Statutory Financial Audit and other designated professionals.

We further report that:

The Board of Directors of the Company is duly constituted with proper balance of Executive Directors, Non-Executive Directors and Independent Directors. The changes in the composition of the Board of Directors that took place during the period under review were carried out in compliance with the provisions of the Act;

Adequate notice is given to all directors to schedule the Board Meetings, agenda and detailed notes on agenda were sent at least seven days in advance, and a system exists for seeking and obtaining further information and clarifications on the agenda items before the meeting and for meaningful participation at the meeting.

Majority decision is carried through while the dissenting members view, if any, are captured and recorded as part of the minutes.

We further report that there are adequate systems and processes in the Company commensurate with the size and operations of the Company to monitor and ensure compliance with applicable laws, rules, regulations and guidelines.

We further report that during the audit period no events occurred which had bearing on the Company's affairs in pursuance of the above referred laws, rules, regulations, guidelines, standards etc.

For SIDDHARTH SHARMA & ASSOCIATES

Company Secretaries UCN: S2016MH368200

Peer Review Cert. No.: 662/2020

Sidharth Sharma

M.No. FCS 7890

COP. 8872

UDIN: F007890E000401734

Mumbai, 14th July, 23

This report is to be read with our letter of even date which is annexed as "Annexure I" and forms an integral part of this report.

Annexure - I

To, The Members, Garnet International Limited 901, Raheja Chambers Nariman Point, Mumbai - 400021.

The Secretarial Audit report of even date is to be read along with this letter.

- 1. Maintenance of secretarial record is the responsibility of the management of the Company. Our responsibility is to express an opinion on these secretarial records based on my audit.
- 2. We have followed the audit practices and processes as were appropriate to obtain reasonable assurance about the correctness of the contents of the Secretarial records. The verification was done on test basis to ensure that correct facts are reflected in secretarial records. We believe that the processes and practices, we followed provide a reasonable basis for our opinion.
- 3. We have not verified the correctness and appropriateness of financial records and Books of Accounts of the Company.
- 4. Where ever required, we have obtained the Management representation about the compliance of laws, rules and regulations and happening of events etc.
- 5. The compliance of the provisions of Corporate and other applicable laws, rules, regulations, standards is the responsibility of management. Our examination was limited to the verification of procedures on test basis.
- 6. The Secretarial Audit report is neither an assurance as to the future viability of the Company nor of the efficacy or effectiveness with which the management has conducted the affairs of the Company.

For SIDDHARTH SHARMA & ASSOCIATES

Company Secretaries UCN: \$2016MH368200

Peer Review Cert. No.: 662/2020

Sidharth Sharma

M.No. FCS 7890

COP. 8872

UDIN: F007890E000401734

ANNEXURE - D

SECRETARIAL AUDIT REPORT

(For the Financial Year Ended on March 31, 2023) [Pursuant to section 204(1) of the Companies Act, 2013 and Rule No. 9 of the Companies (Appointment and Remuneration Personnel) Rules, 2014]

To, The Members, Sukartik Clothing Private Limited 28 Bombay Samachar Marg 3rd Floor, Fort, Mumbai 400023

We have conducted the Secretarial Audit of the compliance of applicable statutory provisions and the adherence to good corporate practices by Sukartik Clothing Private Limited (hereinafter called 'the Company' CIN: U17122MH2004PTC149334). Secretarial Audit was conducted in a manner that provided us a reasonable basis for evaluating the corporate conducts/statutory compliances and expressing our opinion thereon.

Based on our verification of the Company's books, papers, minute books, opinion received, forms and returns filed and other records maintained by the company, information to the extent provided by the company, its officers, agents and authorized representatives during the conduct of secretarial audit, the explanations and clarifications given to us and the representations made by the Management and considering the relaxations granted by the Ministry of Corporate Affairs and Securities and Exchange Board of India warranted due to the spread of the Covid-19 pandemic, we hereby report that in our opinion, the company has, during the audit period covering the financial year ended on March 31, 2023 generally complied with the statutory provisions listed hereunder and also that the Company has proper Board processes and compliance mechanism in place to the extent, in the manner and subject to the reporting made hereinafter:

We have examined the books, papers, minute books, forms and returns filed and other records maintained by the Company for the financial year ended on 31st March, 2023 according to the provisions of (as amended):

- a) The Companies Act, 2013 (the Act) and the rules made there under;
- b) Secretarial Standards issued by the Institute of Company Secretaries of India with respect to Board and General Meetings.

During the period under review, provisions of the following regulations/ guidelines/standards were not applicable to the Company:

- a) The Securities and Exchange Board of India (Share Based Employee Benefits) Regulations, 2014;
- b) The Securities Contracts (Regulation) Act, 1956 ('SCRA') and the rules made there under;
- c) The Depositories Act, 1996 and the Regulations and Bye-laws framed there under;
- d) Foreign Exchange Management Act, 1999 and the rules and regulations made there under to the extent of Foreign Direct Investment, Overseas Direct Investment and External Commercial Borrowings;
- e) The Regulations and Guidelines prescribed under the Securities and Exchange Board of India Act, 1992 ('SEBI Act') viz.:
 - i. The Securities and Exchange Board of India (Substantial Acquisition of Shares and Takeovers) Regulations, 2011;
 - ii. The Securities and Exchange Board of India (Prohibition of Insider Trading) Regulations, 1992.
 - iii. The Securities and Exchange Board of India (Issue of Capital and Disclosure Requirements) Regulations, 2009.

f) The Securities and Exchange Board of India (Issue and Listing of Debt Securities) Regulations, 2008;

- g) The Securities and Exchange Board of India (Registrars to an Issue and Share Transfer Agents) Regulations, 1993 regarding the Companies Act and dealing with client;
- h) The Securities and Exchange Board of India (Delisting of Equity Shares) Regulations, 2009;
- i) The Securities and Exchange Board of India (Buyback of Securities) Regulations, 1998;

During the period under review and as per the explanations and clarifications given to us and the representation made by the management, the company has generally complied with the provisions of the Act, Rules, Regulations, Guidelines, Standards, etc as mentioned above, except the following:

- a) The Company has not made provision for Employee benefits as per IND-AS 19 which deals with "Employee Benefits".
- b) The Company has neither paid nor provided interest on its borrowings during the financial year.

We further report that the Compliance by the company of applicable Financial Laws like Direct & Indirect Tax Laws, including GST etc., has not been reviewed in this Audit since the same has been subject to review under/by the Statutory Financial Audit and other designated professionals.

We further report that:

The Board of Directors of the Company is duly constituted with balance of Directors. (The requirements of appointment of independent director as per section 149(6) of Companies act, 2013 is not applicable to the company during the audit period.)

Adequate notice is given to all directors to schedule the Board Meetings, agenda and detailed notes on agenda were sent at least seven days in advance, and a system exists for seeking and obtaining further information and clarifications on the agenda items before the meeting and for meaningful participation at the meeting.

As per the minutes, the decisions at the Board Meetings were taken unanimously.

We further report that as per the explanations given to us and the representations made by the Management and relied upon by us, there are adequate systems and processes in the company commensurate with the size and operations of the company to monitor and ensure compliance with applicable laws, rules, regulations and guidelines.

We further report that during the audit period no events occurred which had bearing on the Company's affairs in pursuance of the above referred laws, rules, regulations, guidelines, standards, etc.

For SIDDHARTH SHARMA & ASSOCIATES

Company Secretaries UCN: S2016MH368200

Peer Review Cert. No.: 662/2020

Sidharth Sharma

M.No. FCS 7890 COP. 8872 UDIN: F007890E000401756 Mumbai, 14th July, 23

This report is to be read with our letter of even date which is annexed as "Annexure A" and forms an integral part of this report.

'Annexure A'

To, The Members, Sukartik Clothing Private Limited 28 Bombay Samachar Marg 3rd Floor, Fort, Mumbai 400023

The Secretarial Audit report of even date is to be read along with this letter.

- 1. Maintenance of secretarial record is the responsibility of the management of the Company. Our responsibility is to express an opinion on these secretarial records based on my audit.
- 2. We have followed the audit practices and processes as were appropriate to obtain reasonable assurance about the correctness of the contents of the Secretarial records. The verification was done on test basis to ensure that correct facts are reflected in secretarial records. We believe that the processes and practices, we followed provide a reasonable basis for our opinion.
- 3. We have not verified the correctness and appropriateness of financial records and Books of Accounts of the Company.
- 4. Where ever required, we have obtained the Management representation about the compliance of laws, rules and regulations and happening of events etc.
- 5. The compliance of the provisions of Corporate and other applicable laws, rules, regulations, standards is the responsibility of management. Our examination was limited to the verification of procedures on test basis.
- 6. The Secretarial Audit report is neither an assurance as to the future viability of the Company nor of the efficacy or effectiveness with which the management has conducted the affairs of the Company.

For SIDDHARTH SHARMA & ASSOCIATES

Company Secretaries UCN: S2016MH368200

Peer Review Cert. No.: 662/2020

Sidharth Sharma M.No. FCS 7890 COP. 8872 UDIN: F007890E000401756 Mumbai, 14th July, 23

ANNEXURE - E

Details pertaining to Remuneration as required under Section 197(12) of the Companies Act, 2013 read with Rule 5(1) of the Companies (Appointment and Remuneration of Managerial Personnel) Rules, 2014

a) Ratio of remuneration of each Director to the median employees remuneration for the Financial Year:

Name of Director/KMP	Designation	Ratio of Remuneration to the median remuneration of all employees
Ramakant Gaggar	Managing Director	10.04
Sanjay Raut	Chief Financial Officer	2.83
Kumkum Shah	Company Secretary (Reg. wef 10.10.2022)	0.96
Shipra Rathi	Company Secretary (Appt. wef 11.10.2022)	

b) The percentage increase in remuneration of each director, Chief Financial Officer, and Company Secretary in the Financial Year 2022-23- Nil

- c) The percentage increase in the median remuneration of Employees for the financial year: 12.23%
- d) There were 6 permanent employees on the rolls of the Company as on 31st March, 2023.
- e) Average increase already made in the salaries of employees other than the managerial personnel in the financial year and its comparison with the percentile increase in the managerial remuneration. Nil
- f) It is hereby affirmed that the remuneration paid during the year is as per the Remuneration Policy of the Company.

For and on behalf of the Board of Directors

Suresh GaggarRamakant GaggarChairmanManaging DirectorDIN: 00599561DIN: 01019838

Mumbai, 14th July, 2023

Annexure - F

CERTIFICATION OF NON-DISQUALIFICATION OF DIRECTORS (Pursuant to Regulation 34(3) and Schedule V Para C clause (10)(i) of the SEBI (Listing Obligations and Disclosure Requirements) Regulations, 2015)

To
The Members of
Garnet International Limited
901, Raheja Chambers,
Free Press Journal Marg,
Nariman Point, Mumbai – 400 021

We have examined the relevant registers, records, forms, returns and disclosures received from the Directors of M/S GARNET INTERNATIONAL LIMITED having CIN L74110MH1995PLC093448 and having registered office at 901, Raheja Chambers, Free Press Journal Marg, Nariman Point, Mumbai – 400 021 (hereinafter referred to as the Company), produced before me by the Company for the purpose of issuing this Certificate, in accordance with Regulation 34(3) read with Schedule V Para-C Sub clause 10(i) of the Securities Exchange Board of India (Listing Obligations and Disclosure Requirements) Regulations, 2015.

In our opinion and to the best of our information and according to the verifications (including Directors Identification Number (DIN) status at the portal www.mca.gov.in) as considered necessary and explanations furnished to me by the Company & its officers, I hereby certify that none of the Directors on the Board of the Company as stated below for the Financial Year ending on 31st March, 2023 have been debarred or disqualified from being appointed or continuing as Directors of Companies by the Securities and Exchange Board of India, Ministry of Corporate Affairs, or any such other Statutory Authority.

S. No.	Name of Director	DIN	Date of Appointment
1	Mr. Suresh Gaggar	00599561	04.03.1996
2	Mr. Ramakant Gaggar	01019838	24.09.2007
3	Mr. Navratan Gaggar	01655621	12.10.2021
4	Mrs. Sandhya Lotlikar	08329535	11.01.2019
5	Vishnu Kanth Bhangadia	02405217	29.05.2019
6	Mr. Shyaam Taaparia	07369692	27.03.2021

Ensuring the eligibility for the appointment/ continuity of every director on the Board is the responsibility of the management of the Company. Our Responsibility is to express an opinion on these based on our verification. This is neither an assurance as to the future viability of the Company nor the effectiveness with which the management has conducted the affairs of the Company.

For SIDDHARTH SHARMA & ASSOCIATES

Company Secretaries UCN: S2016MH368200

Peer Review Cert. No.: 662/2020

Sidharth Sharma

M.No. FCS 7890 COP. 8872

UDIN: F007890E000612991 Mumbai, 14th July, 2023

CORPORATE GOVERNANCE REPORT 2022-23

COMPANYS PHILOSOPHY ON CODE OF GOVERNANCE

The Company seeks to adopt good corporate governance practices and to ensure compliance with all relevant laws and regulations. The Company conducts its activities in a manner that is fair and transparent and also perceived to be such by others.

The Company is in compliance with the requirements stipulated under Regulation 17 to 27, clauses (b) to (i) of sub-regulation (2) of Regulation 46 and Schedule V of SEBI (Listing Obligations and Disclosure Requirements) Regulations 2015, ("SEBI Listing Regulations), as applicable, with regard to corporate governance.

BOARD OF DIRECTORS

Composition

As on 31st March, 2023, the Board of Directors of the Company comprised of six members, of whom three are Non-Executive Directors. The profiles of Directors are available at https://garnetint.com/team/. The composition of the Board is in conformity with Regulation 17 of the SEBI Listing Regulations read with Section 149 of the Companies Act, 2013 ("Act"). None of the Directors on the Board holds directorships in more than ten public companies. None of the Independent Directors serves as an Independent Director on more than seven listed entities. The Executive Director does not serve as an Independent Director in more than three listed entities. Necessary disclosures regarding Committee positions in other public companies as on 31st March, 2023, have been made by the Directors.

All Independent Directors are Non-Executive directors as defined under Regulation 16(1)(b) of the SEBI Listing Regulations read with Section 149(6) of the Act along with rules framed thereunder. In terms of Regulation 25(8) of SEBI Listing Regulations, they have confirmed that they are not aware of any circumstance or situation which exists or may be reasonably anticipated that could impair or impact their ability to discharge their duties.

The composition and category of Directors of the Company are as follows:

S.	Name of Director	Designation	Category
No.			
1	Mr. Suresh Gaggar	Chairman	Executive Director
2	Mr. Ramakant Gaggar	Managing Director	Executive Director
3	Mr. Navratan Gaggar	Director	Executive Director
4	Mrs. Sandhya Lotlikar	Director	Independent Director
5	Mr. Vishnu Kant Bhangadia	Director	Independent Director
6	Mr. Shyaam Taaparia	Director	Independent Director

The Board has constituted various Committees with an optimum representation of its members and had assigned them specific terms of reference in accordance with the Act and Listing Regulations. These Committees hold meetings at such frequency as is deemed necessary to effectively undertake and deliver upon the responsibilities and tasks assigned to them. The Company currently has 4 (Four) Committees of the Board viz., a) Audit Committee, b) Stakeholders Relationship Committee, c) Nomination and Remuneration Committee, d) Corporate Social Responsibility Committee

Board Meetings & Procedure

The Meeting of the Board of Directors are scheduled well in advance and generally held at the Company's office at Nariman Point, Mumbai. The notice confirming the meeting and the detailed agenda is sent well in advance to all the Directors.

There were five Board Meetings held during the financial year ended March 31, 2023, namely on May 30, 2022, July 25, 2022, October 10, 2022, November 14, 2022 and February 11, 2023.

The notice of the Board/Committee meeting is sent to all the Directors along with detailed Agenda folder in advance of Board and Committee meetings. The Board members, in consultation with the Chairman, may bring up any matter for the consideration of the Board. All major agenda items (except unpublished price sensitive information) are backed by comprehensive background notes and other material information to enable the Board to take informed decisions which are circulated at least 7 (seven) days in advance to the Board meeting.

Information placed before the Board

Apart from the items that are required under the Act, to be placed before the Board for its approval, the following information is also placed before the Board periodically for its review in compliance with the Listing Regulations.

- a) Annual operating plans and budgets and any updates.
- b) Capital budgets and any updates.
- c) Quarterly results for the Company and its operating divisions or business segments.
- d) Minutes of meetings of Audit and other Committees of the Board of Directors.
- e) The information on recruitment and remuneration of senior officers just below the board level, including appointment or removal of Chief Financial Officer and the Company Secretary.
- f) Show cause, demand, prosecution notices and penalty notices which are materially important.
- g) Fatal or serious accidents, dangerous occurrences, any material effluent or pollution problems.
- h) Any material default in financial obligations to and by the Company, or substantial non-payment for goods sold by the Company.

i) Any issue, which involves possible public or product liability claims of substantial nature, including any judgment or order which, may have passed strictures on the conduct of the Company or taken an adverse view regarding another enterprise that can have negative implications on the Company.

- j) Details of any joint venture or collaboration agreement.
- k) Transactions that involve substantial payment towards goodwill, brand equity, or intellectual property.
- Significant labour problems and their proposed solutions. Any significant development in Human Resources/ Industrial Relations front like signing of wage agreement, implementation of Voluntary Retirement Scheme etc.
- m) Sale of investments, subsidiaries, assets, which are material in nature and not in normal course of business.
- n) Quarterly details of foreign exchange exposures and the steps taken by management to limit the risks of adverse exchange rate movement, if material.
- o) Any other information which is relevant for decision making by the Board.

Post - Meeting Follow - Up Systems

The Governance system in the Company include an effective post - meeting follow-up, review and reporting process for action taken / pending on decisions of the Board and its Committees. An Action Taken Report forms part of the Agenda item of the Board meetings.

Board Support

The Company Secretary of the Company attends all the meetings of the Board and its Committees and advises / assures the Board and Committee on compliance and governance principles.

Code of Conduct

The Company has always encouraged and supported ethical business practices in personal and corporate behavior by its directors and employees. The Company has framed a specific Code of Conduct for the members of the Board of Directors and Senior Management Personnel of the Company. A declaration to this effect, signed by the Managing Director forms part of this Report.

CEO / CFO Certification

Pursuant to Regulation 17(8) of the Listing Regulations, the Managing Director and the C.F.O. of the Company have certified to the Board regarding the Financial Statements for the year ended 31st March, 2023. The Managing Director and the Chief Financial Officer have also given quarterly certification on financial results to the Board in terms of the Regulation 33 (2) of the Listing Regulations.

Familiarization Program for Independent Directors

The Company familiarizes its Independent Directors with the Company, their roles, rights, responsibilities in the Company, nature of the industry in which the Company operates, business model of the Company, etc. The familiarization program for Independent Directors is disclosed on the Company's website and the same may be accessed at the link: http://garnetint.com/policies/#

Skill/Expertise/Competence of the Board of Directors

The Board has a right blend of dynamism with each of the Directors having several years of vast experience and knowledge in various diversified functions, viz., capital markets, investment, planning,

project finance, business strategies, banking and finance, competition law, corporate affairs, industry, economic regulation and corporate law etc. The Board is suitably equipped to understand the everchanging business dynamics of NBFCs in which the Company operates and ensures that appropriate strategies are articulated benefitting the Company in the long run. The Independent Directors provide their treasured inputs and guidance at the Meetings of the Board which have been of immense help to the Company in pursuing strategic goals.

Mr. Suresh Gaggar, Chairman of the Company belongs to the promoter group and is having exemplary experience in handling the business operations while making the major business decisions. Mr. Suresh Gaggar has more than 37 years of business acumen in capital markets and financial services. Mr. Ramakant Gaggar, Managing Director of the Company, has 26 years of vast experience in Capital and Financial Services. The Non-executive Directors are of high integrity with relevant expertise and experience so as to have a diverse Board with Directors having expertise in the fields of capital market, finance, taxation, law, governance and general management.

Change in Board during the Year

During the year under review ending March 31, 2023, there was no change in the Board of Directors. At the ensuing Annual General Meeting, in accordance with the provisions of the Act, Mr. Ramakant Gaggar, Director of the Company, retire by rotation, being eligible, has offered himself for re-appointment as a Director of the Company.

Attendance of Directors

Five (5) Board Meetings were held during the financial year 2022-23. Attendance of each Director at the Board Meetings, last Annual General Meeting held during the financial year are as follows:

Name of Director	No. of Meeting Attended	Whether Last AGM Attended
Mr. Suresh Gaggar	5	Yes
Mr. Ramakant Gaggar	5	Yes
Mr. Navratan Gaggar	5	Yes
Mrs. Sandhya Lotlikar	5	Yes
Mr. Vishnu Kant Bhangadia	5	Yes
Mr. Shyaam Taapaaria	5	Yes

Number of Directorships/Memberships in other Companies/Committees as on 31st March 2023:

Name of Director (s)	No. of Other Directorship and Committee Memberships/Chairmanships				
	Other Directorship Committee Committee in Listed Entity* Membership Chairmanship				
Mr. Suresh Gaggar	n Listed Entity	1	1		
	2	1	1		
Mr. Ramakant Gaggar	1	3	0		
Mr. Navratan Gaggar	1	0	0		
Mrs. Sandhya Lotlíkar	1	4	0		
Mr. Vishnu Kant Bhangadia	1	3	2		
Mr. Shyaam Taapaaria	1	4	1		

^{*}Including Garnet International Limited

The Board has identified the following skills/expertise/ competencies fundamental for the effective functioning of the Company which are currently available with the Board:

Understanding of the company's business policies, values, vision, goals, strategic plan, corporate Governance and knowledge about the securities markets

- (i) Investment management
- (ii) Accounting and Financial skills
- (iii) Risk Management
- (iv) Strategic thinking and decision making

The eligibility of a person to be appointed as a Director of the Company is dependent on whether the person possesses the requisite skill sets identified by the Board as above. Being an Investment Company which primarily invests on long & short term basis in diverse sectors in capital markets, the Directors so appointed are from varied backgrounds who possess special skills with regards to the Company's investment activities. These are as follows:

Name of Directors	Understanding of the company's policies	Investment management	Accounting and Financial skills	Risk Management	Strategic thinking & decision making
Mr. Suresh Gaggar	Yes	Yes	Yes	Yes	Yes
Mr. Ramakant Gaggar	Yes	Yes	Yes	Yes	Yes
Mr. Navratan Gaggar	Yes	Yes	Yes	Yes	Yes
Mrs. Sandhya Lotlikar	Yes	Yes	Yes	Yes	Yes
Mr. Vishnu Kant Bhangadia	Yes	Yes	Yes	Yes	Yes
Mr. Shyaam Taapaaria	Yes	Yes	Yes	Yes	Yes

AUDIT COMMITTEE

A. Terms of Reference

i. Role of the audit committee

In terms of Section 177 of the Companies Act, 2013 and Regulation 18 of SEBI (Listing Obligations and Disclosure Requirements) Regulations, 2015, the Company has an Audit Committee. The Audit Committee reviews the financial accounting policies, adequacy of internal control systems and interacts with the statutory auditors. Besides, the Committee reviews the observations of the management and internal/ external auditors, interim and annual financial results, Management discussion and analysis of financial condition and results of operations, and related party transactions. The other roles of Audit Committee, inter-alia includes the following:

- a) Oversight of the company's financial reporting process and the disclosure of its financial information to ensure that the financial statement is correct, sufficient and credible;
- b) Recommendation for appointment, remuneration and terms of appointment of auditors of the company;

- c) Approval of payment to statutory auditors for any other services rendered by the statutory auditors;
- d) Reviewing, with the management, the annual financial statements and auditors report thereon before submission to the board for approval, with particular reference to:
 - i. Matters required to be included in the Directors Responsibility Statement to be included in the Boards report in terms of clause I of sub-section 3 of section 134 of the Companies Act, 2013.
 - ii. Changes, if any, in accounting policies and practices and reasons for the same.
 - iii. Major accounting entries involving estimates based on the exercise of judgment by management.
 - iv. Significant adjustments made in the financial statements arising out of audit findings.
 - v. Compliance with listing and other legal requirements relating to financial statements.
 - vi. Disclosure of any related party transactions.
- vii. Modified opinion in the draft audit report.
- a) Reviewing, with the management, the quarterly financial statements before submission to the board for approval;
- b) Reviewing, with the management, the statement of uses / application of funds raised through an issue (public issue, rights issue, preferential issue, etc.), the statement of funds utilized for purposes other than those stated in the offer document / prospectus / notice and the report submitted by the monitoring agency monitoring the utilization of proceeds of a public or rights issue, and making appropriate recommendations to the Board to take up steps in this matter;
- c) Review and monitor the auditors independence and performance, and effectiveness of audit process;
- d) Approval or any subsequent modification of transactions of the company with related parties;
- e) Scrutiny of inter-corporate loans and investments;
- f) Valuation of undertakings or assets of the company, wherever it is necessary;
- g) Evaluation of internal financial controls and risk management systems;
- h) Reviewing, with the management, performance of statutory and internal auditors, adequacy of the internal control systems;
- i) Reviewing the adequacy of internal audit function, if any, including the structure of the internal audit department, staffing and seniority of the official heading the department, reporting structure coverage and frequency of internal audit;
- i) Discussion with internal auditors of any significant findings and follow up there on;
- k) Reviewing the findings of any internal investigations by the internal auditors into matters where there is suspected fraud or irregularity or a failure of internal control systems of a material nature and reporting the matter to the board;
- l) Discussion with statutory auditors before the audit commences, about the nature and scope of audit as well as post-audit discussion to ascertain any area of concern;
- m) To look into the reasons for substantial defaults in the payment to the depositors, debenture holders, shareholders (in case of non-payment of declared dividends) and creditors;
- n) To review the functioning of the Whistle Blower mechanism;
- o) Approval of appointment of CFO (i.e., the whole-time Finance Director or any other person heading the finance function or discharging that function) after assessing the qualifications, experience and background, etc. of the candidate;
- p) Carrying out any other function as is mentioned in the terms of reference of the Audit Committee.

ii. The audit committee will review the following information:

- a) Management discussion and analysis of financial condition and results of operations;
- b) Statement of significant related party transactions (as defined by the audit committee), submitted by management;
- c) Management letters / letters of internal control weaknesses issued by the statutory auditors;
- d) Internal audit reports relating to internal control weaknesses; and
- e) The appointment, removal and terms of remuneration of the chief internal auditor shall be subject to review by the audit committee
- f) Statement of deviations:
 - a) Quarterly statement of deviation(s) including report of monitoring agency, if applicable, submitted to stock exchange(s) in terms of Regulation 32(1).
 - b) Annual Statement of funds utilized for purposes other than those stated in the offer document/prospectus/notice in terms of Regulation 32(7).

B. Composition, Meetings & Attendance of Committee:

The Audit Committee has been constituted in compliance with (i) Section 177 of the Act (ii) Regulation 18 of the SEBI Listing Regulations and (iii) the Reserve Bank of India NBFC Guidelines. All the Members of the Audit Committee, except Mr. Ramakant Gaggar are Independent Directors. Audit Committee met 4 (Four) times during the Financial Year 2022-23 on 30.05.2022, 25.07.2022, 14.11.2022 and 11.02.2023. The Composition of Audit Committee and the Attendance of Committee Members are as follows:

S. No	Name of Member	Category of Director	Designation	Attendance
1	Mr. Vishnu K. Bhangadia	Non Executive - Independent	Chairman	4
2	Mr. Shyaam Taaparia	Non Executive - Independent	Member	4
3	Mrs. Sandhya Lotlikar	Non Executive - Independent	Member	4
4	Mr. Ramakant Gaggar	Executive - Non Independent	Member	4

The Audit Committee considered all the points in terms of its reference at periodic intervals. The Company Secretary acts as Secretary to Audit Committee.

NOMINATION & REMUNERATION COMMITTEE

The Nomination & Remuneration Committee shall act in accordance with the prescribed provisions of Section 178 of the Companies Act, 2013 and shall perform the following functions:

- e) to formulate the criteria for determining qualifications;
- f) to frame and formulate positive attributes and independence of a director;
- g) to recommend to the Board a policy, relating to the remuneration for the directors, key managerial personnel and other employees;
- h) to identify persons who are qualified to become directors and who may be appointed a senior management in accordance with the criteria laid down;
- i) to recommend to the Board their appointment and removal and shall carry out evaluation of every directors performance.

a) Composition, Meetings & Attendance of Committee:

The Nomination and Remuneration Committee has been constituted in compliance with Section 178 of the Act, 2013 and Regulation 19 of the SEBI Listing Regulations. The Nomination and Remuneration Committee, as on 31st March, 2023, comprised of 3 (Three) Members. During the financial year ended March 31, 2023, 4 (Four) meetings of the Nomination and Remuneration Committee were held on 30.05.2022, 25.07.2022, 10.10.2022 and 11.02.2023. The Composition of Committee and the Attendance of Committee Members are as follows:

Name of Member	Category of Director	Designation	Attendance
Mr. Shyaam Taaparia	Non Executive - Independent	Chairman	4
Mr. Vishnu K. Bhangadia	Non Executive - Independent	Member	4
Mrs. Sandhya Lotlikar	Non Executive - Independent	Member	4

b) Remuneration of Directors

The Company has in place a remuneration policy which is guided by the principles and objectives as enumerated in Section 178 of the Companies Act, 2013 and Regulation 19 of SEBI (Listing Obligations and Disclosure Requirements) Regulations, 2015. The Nomination & Remuneration committee reviews the policy time to time.

c) Details of remuneration and sitting fees paid to Executive and Non-Executive Directors for the year ended 31st March, 2023 and their relationship with other Directors of the Company.

Name	Status	Relationship with other Directors	Salary	Commission & Sitting Fees	Benefits, Perks & allowance
Mr. Suresh Gaggar	Executive	Brother	1		_
Mr. Ramakant Gaggar	Executive	Brother	Rs. 150000 p.m.	-	-
Mr. Navratan Gaggar	Executive	None		-	-
Mrs. Sandhya Lotlikar	Non Executive	None	,		-
Mr. Vishnu Kant Bhangadia	Non Executive	None		-	-
Mr. Shyaam Taaparia	Non Executive	None	-	-	-

STAKEHOLDERS RELATIONSHIP COMMITTEE

The Company has Stakeholders Relationship Committee/ Stakeholders Grievance Committee pursuant to the provisions of Section 178 of the Companies Act, 2013 and Regulation 20 of SEBI (Listing Obligations and Disclosure Requirements) Regulations, 2015. The Company's Stakeholders Relationship committee is constituted to look into the following matters:

- i. Resolving the grievances of the security holders of the listed entity including complaints related to transfer/transmission of shares, non receipt of annual report, non receipt of declared dividends, issue of new/duplicate certificates, general meetings etc.
- ii. Review of measures taken for effective exercise of voting rights by shareholders.

iii. Review of adherence to the service standards adopted by the listed entity in respect of various services being rendered by the Registrar & Share Transfer Agent.

iv. Review of the various measures and initiatives taken by the listed entity for reducing the quantum of unclaimed dividends and ensuring timely receipt of dividend warrants/annual reports/statutory notices by the shareholders of the company.

a) Composition, Meetings & Attendance of Committee:

The Stakeholders' Relationship committee has been constituted in compliance with Section 178 of the Act and Regulation 20 of the SEBI Listing Regulations. The Committee as on 31st March, 2023, comprised of 4 (Four) Members and met 4 (Four) times during the Financial Year 2022-23 on 30.05.2022, 25.07.2022, 14.11.2022 and 11.02.2023. The Composition of Committee and the Attendance of Committee Members are as follows:

S. No	Name of Member	Category of Director	Designation	Attendance
1	Mr. Vishnu Kanth Bhangadia	Non Executive - Independent	Chairman	4
2	Mrs. Sandhya Lotlikar	Non Executive - Independent	Member	4
3	Mr. Ramakant Gaggar	Executive - Non-Independent	Member	4
4	Mr. Shyaam Taaparia	Non Executive - Independent	Member	4

GENERAL BODY MEETINGS

a) Details of Last Three Annual General Meetings

The details of Annual General Meetings held in the last 3 years are as under:

Year	Location	Day & Date	Time	No. of Special
				Resolutions Passed
2019-20	Through Video Conferencing (VC)/ Other		11.00	Nil
	Audio Visual Means (OAVM). Deemed		A.M	
	Venue - 901, Raheja Chambers, Nariman	2020		
	Point, Free Press Journal Marg, Mumbai -			
	400021			
				_
2020-21	Through Video Conferencing (VC)/ Other		11.00	Nil
	Audio Visual Means (OAVM). Deemed		A.M	
	Venue - 901, Raheja Chambers, Nariman	2021		
	Point, Free Press Journal Marg, Mumbai -			
	400021			
2021-22	Through Video Conferencing (VC)/ Other	Friday	11.00	02
	Audio Visual Means (OAVM). Deemed	September 30,	A.M	
	Venue - 901, Raheja Chambers, Nariman	2022		
	Point, Free Press Journal Marg, Mumbai –			
	400021			

b) Extraordinary General Meeting

No EGM of the members was held during financial year ended March 31, 2023.

c) Special Resolution Passed through Postal Ballot.

No Resolutions were passed through Postal Ballot during Financial Year ended March 31, 2023

MEANS OF COMMUNICATION

The Company has published Quarterly Un-audited / Annual Audited Financial results, notices, advertisements and other official news in the "The Financial Express" (English) and Mumbai Lakshadweep (vernacular language) regularly. The results are also displayed/uploaded on the Company's website: www.garnetint.com. There were no presentations made to the institutional investors or to the analysts.

GENERAL SHAREHOLDER INFORMATION

a) Information related to Company and Annual General Meeting is as follows:

AGM Date, Time	Monday, August 21, 2023 at 11 a.m.
Venue of AGM	The Company is conducting Meeting through Video Conference / Other Audio Visual Means (OVAM). The deemed venue of the meeting shall be considered at the Registered Office of the Company. For details please refer to the Notice of this AGM.
Financial Calendar	Olst April to 31st March
Dividend Payment Date	NA
Listed on Stock Exchange	BSE Limited Phiroz Jeejeebhoy Towers, Dalal Street, Mumbai 400 001, Maharashtra. Your Company has already paid the Listing fees to the Stock Exchange for the F.Y. 2022-23.
Scrip Code BSE Limited	512493
Corporate Identification Number (CIN)	L74110MH1995PLC093448
Registered office address	901, Raheja Chambers, Nariman Point, Free Press Journal Marg, Mumbai - 400021

b) Market Price Data High/Low during the Financial Year 2022-23

	Bombay Stock Exchange Limited					
Month	High	Low	No. of Shares Traded	Turnover (Rs.)		
April	83.55	56.15	117224	8579857		
May	64.80	46.65	61270	3362670		
June	56.25	35.55	69221	3206903		
July	43.00	31.85	114504	4324567		
August	53.10	39.45	586944	26861302		
September	51.60	38.95	643079	29206507		
October	47.40	38.65	127412	5397274		
November	46.00	35.15	573930	23179927		
December	45.50	31.60	490294	18860475		
January	84.45	36.65	853116	55656789		
February	78.80	54.00	929603	59555143		
March	66.94	54.46	619236	38752217		



c) Registrar & Transfer Agents

Name: M/s Link Intime India Private Limited

Address: C 101, 247 Park, L.B.S. Marg, Vikhroli (West), Mumbai – 400083

Phone: 022 – 49186270 Fax: 022 – 49186060

d) Share Transfer System

The Company's Shares are traded on BSE Limited compulsorily in the dematerialized form. In terms of the Regulation 40 of the SEBI Listing Regulations, securities of listed companies can only be transferred in dematerialized form with effect from April 1, 2019, except in case of transmission or transposition of securities. A summary of approved transfers, transmissions, deletion requests, etc. are placed before the Board of Directors from time to time as per the Listing Regulations.

e) Dematerialization of equity Shares and liquidity

As on March 31, 2023, 99.94 % of the Company's total shares represented by 1,96,23,260 shares were held in dematerialized form.

f) Out-standing GDR/Warrants/Convertible Instruments

The Company has no out-standing GDR/Warrants/Convertible instruments.

DISTRIBUTION OF SHAREHOLDING AS ON MARCH 31, 2023

No. of Equity Shares held	No. of Sha	areholders	No. of Equity Shares		
	Total	Percentage (%)	Total	Percentage (%)	
1 to 500	1721	71.03	196289	1.00	
501 to 1000	201	8.30	159170	0.81	
1001 to 2000	144	5.94	222010	1.13	
2001 to 3000	77	3.18	196906	1.00	
3001 to 4000	45	1.86	159199	0.81	
4001 to 5000	45	1.86	207723	1.06	
5001 to 10000	70	2.89	512922	2.61	
10001 & Above	120	4.95	17980781	91.58	

SHAREHOLDING PATTERN AS ON 31ST MARCH 2023

Sr. No.	Category of Shareholder	Number of Shares	% of Shareholding
(A)	Shareholding of Promoter and Promoter	9310085	47.42
	Group		
(B)	Public shareholding		
1	Institutions		
	(a) Mutual Funds/ UTI	0	0.00
	(b) Financial Institutions / Banks	0	0.00
	(c) Insurance Companies	0	0.00
	(d) FII/FPI	0	0.00
	(e) HUF	0	0.00
2	Non-Institutions		
	(a) Bodies Corporate	2662856	13.56
	(b) Individuals		
	(i) holding nominal share capital up to Rs. 2	1857917	9.46
	Lakhs		
	(ii) holding nominal share capital in excess of	3403429	17.33
	Rs. 2 Lakhs		
	(c) Any Other (specify)		
	(i) NRIs	1689376	8.60
	(ii) Clearing Member	48429	0.25
	(iii) IEPF	8692	0.04
	(iii) HUF	654216	3.33
	Total Public Shareholding (B)	10324915	52.58
	TOTAL (A) + (B)	19635000	100.00

DISCLOSURES

The related party details are disclosed in the notes to financial statements. The Register of Contracts containing the transactions in which Directors are interested is regularly placed before the Board for its approval. The Company has complied with the requirements of regulatory authorities. During the financial year under review, there were no instances of non-compliance by the Company and no penalty or restrictions were imposed on the Company by the Stock Exchange(s) or Securities and Exchange Board of India or any statutory authority, on any matter related to the capital markets.

No personnel have been denied access to the Chairman or members of the Audit Committee. The mechanism of Whistle Blower Policy is in place. To the extent possible, the Company has complied with the mandatory requirement of this clause. The Company has complied with all applicable Accounting Standards in preparation of its financial statements pursuant to the amended Schedule III of Companies Act, 2013.

CEO/CFO CERTIFICATION

Mr. Ramakant Gaggar, Managing Director and Mr. Sanjay Raut, Chief Financial Officer of the Company have furnished a certificate relating to financial statements and internal control systems as per the format prescribed under Regulation 17(8) of the SEBI (LODR) Regulations, 2015 and the Board took the same on record.

COMPLIANCE CERTIFICATION

Compliance Certificate for Corporate Governance obtained from Statutory Auditor is annexed herewith.

CODE OF CONDUCTS

Details of various policies and codes required to be framed under the Companies Act, 2013 and SEBI (LODR) Regulations, 2015 are given under the head "Investors" on the website of the company i.e. www.garnetint.com

AFFIRMATION

The Company has complied with all requirements specified in Regulation 17 to 27 of the Listing Regulations and also Clauses (b) to (i) of Regulation 46(2) relating to dissemination of information on the website of the Company. Following are the disclosure made on the website of the Company i.e. www.garnetint.com:

- a) Details of the business of the Company;
- b) Terms and conditions of appointment of Independent Directors;
- c) Composition of various Committees of Board of Directors;
- d) Code of Conduct for Board of Directors and Senior Management Personnel;
- e) Details of establishment of vigil mechanism/Whistle Blower policy;
- f) Criteria of making payments to Non-Executive Directors;
- g) Policy on dealing with Related Party Transactions;
- h) Policy for determining material subsidiaries and
- i) Details of familiarization programmes imparted to Independent Directors.

DECLARATION

Compliance with the Code of Business Conduct and Ethics

I hereby confirm that the Company has obtained from all the members of the Board and Senior Management Personnel, affirmation(s) that they have complied with the Code of Conduct for Board Members and Senior Management Personnel in respect of the financial year ended 31st March, 2023.

For Garnet International Limited

Ramakant Gaggar Managing Director (DIN: 01019838)

Mumbai, 14th July, 2023

CEO/CFO CERTIFICATION

We the undersigned, in our respective capacities as Managing Director and Chief Financial Officer of Garnet International Limited ("the Company") to the best of our knowledge and belief certify that:

- a) We have reviewed financial statements and the cash flow statement for the year ended March 31, 2023 and that to the best of our knowledge and belief, we state that:
 - i. these statements do not contain any materially untrue statement or omit any material fact or contain statements that might be misleading;
 - ii. these statements together present a true and fair view of the listed entity's affairs and are in compliance with existing accounting standards, applicable laws and regulations.
- b) We further state that to the best of our knowledge and belief, no transactions entered into by the Company during the year, which are fraudulent, illegal or violation of the Company's code of conduct.
- c) We are responsible for establishing and maintaining internal controls for financial reporting and that we have evaluated the effectiveness of internal control systems of the Company pertaining to financial reporting of the Company and have disclosed to the Auditors and the Audit Committee, deficiencies in the design or operation of internal controls, if any, of which we are aware and the steps we have taken or propose to take to rectify these deficiencies
- d) We have indicated to the Auditors and the Audit Committee:
 - i. significant changes, if any, in internal control over financial reporting during the year;
 - ii. significant changes, if any, in accounting policies during the year and that the same have been disclosed in the notes to the financial statements; and
 - iii. instances of significant fraud of which they have become aware and the involvement therein, if any, of the management or an employee having a significant role in the Company's internal control systems over financial reporting.

For Garnet International Limited

Ramakant Gaggar Managing Director (DIN: 01019838) Sanjay Raut Chief Financial Officer

Mumbai, 14th July, 2023

AUDITORS CERTIFICATE ON CORPORATE GOVERNANCE TO THE MEMBERS OF GARNET INTERNATIONAL LIMITED

We have examined the compliance of conditions of Corporate Governance by GARNET INTERNATIONAL LIMITED (the Company), for the year ended on March 31, 2023, as stipulated in Regulation 17 to 27 and clauses (b) to (i) of Regulation 46(2) and para C and D of Schedule V of the Securities and Exchange Board of India (Listing Obligations and Disclosure Requirements) Regulation, 2015 (Listing Regulations) as amended ("SEBI Listing Regulations").

Managements Responsibility

The compliance of conditions of Corporate Governance is the responsibility of the Management. This responsibility includes the design, implementation and maintenance of internal control and procedures to

ensure the compliance with the conditions of the Corporate Governance stipulated in the SEBI Listing Regulations.

Auditors Responsibility

Our responsibility is limited to examining the procedures and implementation thereof, adopted by the Company for ensuring compliance with the conditions of Corporate Governance. It is neither an audit nor an expression of opinion on the financial statements of the Company.

We have examined the books of account and other relevant records and documents maintained by the Company for the purpose of providing reasonable assurance on the compliance with Corporate Governance requirements by the Company.

We have carried out an examination of the relevant records of the Company in accordance with the Guidance Note on certification of Corporate Governance Reports issued by the Institute of Chartered Accountants of India (ICAI), the standard on auditing specified under section 143(10) of the Companies Act, 2013, in so far as applicable for the purpose of this certificate and as per the Guidance Note on Reports or Certificates for Special Purposes (Revised 2016) issued by the ICAI which require that we comply with the ethical requirements of the Code of Ethics issued by the ICAI.

We have complied with the relevant applicable requirements of the Standard on Quality Control (SQC) 1, Quality Control for Firms that Perform Audits and Reviews of Historical Financial Information, and Other Assurance and Related Services Engagements.

Opinion

Based on our examination of the relevant records and according to the information and explanations provided to us and the representations provided by the Directors and the Management, we certify that the Company has complied with the conditions of Corporate Governance as stipulated in above-mentioned Listing Regulations as applicable during the year ended March 31, 2023.

We further state that such compliance is neither an assurance as to the future viability of the Company nor the efficiency or effectiveness with which the Management has conducted the affairs of the Company.

For B.M. Gattani & Co. Chartered Accountants Registration No. 113536W

Balmukund N. Gattani Proprietor

Membership No.: 047066

Mumbai, 14th July, 2023

UDIN: 23047066BGQFHA2399

INDEPENDENT AUDITOR'S REPORT

To

The Board of Directors
Garnet International Limited

Report on the Audit of the Standalone Financial Results

Opinion

We have audited the accompanying Statement of Standalone Audited Financial results of Garnet International Limited (the "Company") for the year ended 31st March, 2023 (refer 'Other Matters' section below) together with the notes thereon ("the Statement"), being submitted by the Company pursuant to the requirement of Regulation 33 of the SEBI (Listing Obligations and Disclosure Requirements) Regulations, 2015, as amended (the "Listing Regulations").

In our opinion and to the best of our information and according to the explanations given to us, the Statement:

- i. is presented in accordance with the requirements of the Listing Regulations in this regard; and
- ii. gives a true and fair view in conformity with the recognition and measurement principles laid down in the applicable Indian Accounting Standards, prescribed under Section 133 of the Companies Act, 2013 ("the Act"), read with relevant rules issued there under and other accounting principles generally accepted in India, of the net profit and other comprehensive income and other financial information of the Company for the year ended March 31, 2023.

Basis for Qualified Opinion

- 1. As mentioned in Note No. 33 to the Statement, the Company has granted interest free unsecured loan to its subsidiary company (parties covered under section 186 of the Companies Act, 2013), which is in non-compliance of provisions of Section 186(7) of the Act.
- 2. As mentioned in Note No. 42 to the Statement, the Company has granted interest free unsecured Inter-Corporate loan (parties covered under section 186 of the Companies Act, 2013) of Rs. 1,22,00,000/-, which is in non-compliance of provisions of Section 186(7) of the Act.
- 3. As mentioned in Note No. 41 to the Statement, the Company has neither paid nor provided interest on its borrowings during the financial year. Had such interest been recognised, the finance cost and interest liability for the year ended March 31, 2023 would have been further increased to that extent. Consequently, the reported Profit after Other Comprehensive Income by the Company for the year would have been further reduced to that extent.

In respect of the matters specified above, from the available information we are unable to express our opinion as to the extent of their effect on the profit for the year ended and net assets as at 31.03.2023.

Emphasis of Matter

- 1. Due to technical error on the RBI Portal, the Company was unable to digitally sign all the mandatory RBI returns for the financial year ended 2023, already filed on the portal.
- 2. Some of the balances of Trade Receivables, Deposits, Loans and Advances, Advance received from customers and Trade payable are subject to confirmation from the respective parties and consequential reconciliation/adjustment. The Consequential impact thereof on the account is not ascertainable.

Our report is unmodified in respect of these matters.

We conducted our audit in accordance with the Standards on Auditing (SAs) specified under section 143(10) of the Companies Act, 2013, as amended ("the Act"). Our responsibilities under those Standards are further described in the "Auditor's Responsibilities for the Audit of the Standalone Financial Results" section of our report. We are independent of the Company in accordance with the Code of Ethics issued by the Institute of Chartered Accountants of India together with the ethical requirements that are relevant to our audit of the financial statements under the provisions of the Act and the Rules thereunder, and we have fulfilled our other ethical responsibilities in accordance with these requirements and the Code of Ethics. We believe that the audit evidence obtained by us is sufficient and appropriate to provide a basis for our qualified audit opinion on the financial statements.

Key Audit Matters

Key audit matters are those matters that, in our professional judgment, were of most significance in our audit of the standalone Ind AS financial statements for the year ended March 31, 2023. These matters were addressed in the context of our audit of the standalone Ind AS financial statements as a whole, and in forming our opinion thereon, and we do not provide a separate opinion on these matters.

Information Other than the Standalone Ind AS financial statements and Auditor's Report Thereon

The Company's Board of Directors is responsible for the preparation of the other information. The other information comprises the information included in the Directors' Report (including annexures) and Report on Corporate Governance, but does not include the standalone Ind AS financial statements and our auditor's report thereon.

Our opinion on the standalone Ind AS financial statements does not cover the other information and we do not express any form of assurance conclusion thereon.

In connection with our audit of the standalone Ind AS financial statements, our responsibility is to read the other information and, in doing so, consider whether the other information is materially inconsistent with the standalone Ind AS financial statements or our knowledge obtained during the course of our audit or otherwise appears to be materially misstated.

If, based on the work we have performed, we conclude that there is a material misstatement of this other information; we are required to report that fact. We have nothing to report in this regard.

Management's Responsibilities for the Standalone Financial Results

The Statement has been prepared on the basis of the standalone annual financial statements. The Board of Directors of the Company is responsible for the preparation and presentation of the Statement that gives a true and fair view of the net loss and other comprehensive loss of the Company and other financial information in accordance with the recognition and measurement principles laid down in Indian Accounting Standards, prescribed under Section 133 of the Act, read with relevant rules issued there under and other accounting principles generally accepted in India and in compliance with Regulation 33 of the Listing Regulations. This responsibility also includes maintenance of adequate accounting records in

accordance with the provisions of the Act for safeguarding of the assets of the Company and for preventing and detecting frauds and other irregularities; selection and application of appropriate accounting policies; making judgments and estimates that are reasonable and prudent; and the design, implementation and maintenance of adequate internal financial controls, that were operating effectively for ensuring the accuracy and completeness of the accounting records, relevant to the preparation and presentation of the Statement that give a true and fair view and are free from material misstatement, whether due to fraud or error

In preparing the Statement, the Board of Directors is responsible for assessing the Company's ability to continue as a going concern, disclosing, as applicable, matters related to going concern and using the going concern basis of accounting unless the Board of Directors either intends to liquidate the Company or to cease operations, or has no realistic alternative but to do so.

The Board of Directors is also responsible for overseeing the Company's financial reporting process of the Company.

Auditor's Responsibilities for the Audit of the Standalone Financial Results

Our objectives are to obtain reasonable assurance about whether the Statement as a whole is free from material misstatement, whether due to fraud or error, and to issue an auditor's report that includes our opinion. Reasonable assurance is a high level of assurance but is not a guarantee that an audit conducted in accordance with SAs will always detect a material misstatement when it exists. Misstatements can arise from fraud or error and are considered material if, individually or in the aggregate, they could reasonably be expected to influence the economic decisions of users taken on the basis of the Statement.

As part of an audit in accordance with SAs, we exercise professional judgment and maintain professional skepticism throughout the audit. We also:

- i. Identify and assess the risks of material misstatement of the Statement, whether due to fraud or error, design and perform audit procedures responsive to those risks, and obtain audit evidence that is sufficient and appropriate to provide a basis for our opinion. The risk of not detecting a material misstatement resulting from fraud is higher than for one resulting from error, as fraud may involve collusion, forgery, intentional omissions, misrepresentations, or the override of internal control.
- ii. Obtain an understanding of internal control relevant to the audit in order to design audit procedures that are appropriate in the circumstances. Under Section 143(3Xi) of the Act, we are also responsible for expressing our opinion on whether the company has adequate internal financial controls with reference to financial statements in place and the operating effectiveness of such controls.
- iii. Evaluate the appropriateness of accounting policies used and the reasonableness of accounting estimates and related disclosures made by the Board of Directors.
- iv. Conclude on the appropriateness of the Board of Directors' use of the going concern basis of accounting and, based on the audit evidence obtained, whether a material uncertainty exists related to events or conditions that may cast significant doubt on the Company's ability to continue as a going concern. If we conclude that a material uncertainty exists, we are required to draw attention in our auditor's report to the related disclosures in the financial results or, if such disclosures are inadequate, to modify our opinion. Our conclusions are based on the audit evidence obtained up to the date of our auditor's report. However, future events or conditions may cause the Company to cease to continue as a going concern.
- v. Evaluate the overall presentation, structure and content of the Statement, including the disclosures, and whether the Statement represents the underlying transactions and events in a manner that achieves fair presentation.

Materiality is the magnitude of misstatements in the standalone Financial Statements that, individually or in aggregate, makes it probable that the economic decisions of a reasonably knowledgeable user of the Financial Statements may be influenced. We consider quantitative materiality and qualitative factors in (i) planning the scope of our audit work and in evaluating the results of our work; and (ii)to evaluate the effect of any identified misstatements in the standalone Financial Statements.

We communicate with those charged with governance regarding, among other matters, the planned scope and timing of the audit and significant audit findings, including any significant deficiencies in internal control that we identify during our audit.

We also provide those charged with governance with a statement that we have complied with relevant ethical requirements regarding independence, and to communicate with them all relationships and other matters that may reasonably be thought to bear on our independence, and where applicable, related safeguards.

Report on Other Legal and Regulatory Requirements

- 1. As required by the Companies (Auditor's Report) Order, 2016 ("the Order") issued by the Central Government of India in terms of sub-section (11) of section 143 of the Act, we give in the Annexure 'A' a statement on the matters specified in paragraphs 3 and 4 of the Order, to the extent applicable.
- 2. As required by section 143 (3) of the Act, we report, that:
 - a) We have sought and obtained all the information and explanations which to the best of our knowledge and belief were necessary for the purposes of our audit.
 - b) In our opinion, proper books of account as required by law have been kept by the Company so far as it appears from our examination of those books.
 - c) The Standalone Balance Sheet, the Standalone Statement of Profit and Loss (including Other Comprehensive Income), the Standalone Statement of Cash Flows and the Standalone Statement of Changes in Equity dealt with by this report are in agreement with the books of account.
 - d) In our opinion, the aforesaid standalone Ind AS financial statements comply with the Ind AS specified under section 133 of the Act.
 - e) On the basis of written representations received from the directors as on March 31, 2023 taken on record by the Board of Directors, none of the directors is disqualified as on March 31, 2023 from being appointed as a director in terms of section 164(2) of the Act.
 - f) With respect to the adequacy of the internal financial controls with reference to the standalone Ind AS financial statements of the Company and the operating effectiveness of such controls, refer to our separate report in Annexure 'B'.
 - g) With respect to other matters to be included in the Auditor's Report in accordance with the requirements of section 197(16) of the Act, as amended, in our opinion and to the best of our information and according to the explanations given to us, the remuneration paid by the Company to its directors during the year is in accordance with the provisions of section 197 of the Act. The Ministry of Corporate Affairs has not prescribed other details under section 197(16) which are required to be commented upon by us.
 - h) With respect to the other matters to be included in the Auditor's Report in accordance with Rule 11 of the Companies (Audit and Auditors) Rules, 2014, in our opinion and to the best of our information and according to the explanations given to us, we further report that:
 - i. The Company has no pending litigation which may impact its financial position;.
 - ii. The Company did not have any Long Term Contracts including derivative contracts for which there were any material foreseeable losses.

iii. There were no amounts which were required to be transferred to the Investor Education and Protection Fund by the Company.

iv.

- a) The Management has represented that, to the best of its knowledge and belief, no funds (which are material either individually or in the aggregate) have been advanced or loaned or invested (either from borrowed funds or share premium or any other sources or kind of funds) by the Company to or in any other person or entity, including foreign entity ("Intermediaries"), with the understanding, whether recorded in writing or otherwise, that the Intermediary shall, whether, directly or indirectly lend or invest in other persons or entities identified in any manner whatsoever by or on behalf of the Company ("Ultimate Beneficiaries") or provide any guarantee, security or the like on behalf of the Ultimate Beneficiaries;
- b) The Management has represented, that, to the best of its knowledge and belief, no funds (which are material either individually or in the aggregate) have been received by the Company from any person or entity, including foreign entity ("Funding Parties"), with the understanding, whether recorded in writing or otherwise, that the Company shall, whether, directly or indirectly, lend or invest in other persons or entities identified in any manner whatsoever by or on behalf of the Funding Party ("Ultimate Beneficiaries") or provide any guarantee, security or the like on behalf of the Ultimate Beneficiaries;
- c) Based on the audit procedures that have been considered reasonable and appropriate in the circumstances, nothing has come to our notice that has caused us to believe that the representations under sub-clause (i) and (ii) of Rule II(e), as provided under (a) and (b) above, contain any material misstatement.

V.

- a) The Company has not paid any dividend during the year.
- b) The Board of Directors of the Company has neither proposed nor paid any dividend for the year.
- c) Proviso to Rule 3(1) of the Companies (Accounts) Rules, 2014 for maintaining books of account using accounting software which has a feature of recording audit trail (edit log) facility is applicable to the Company with effect from April 1, 2023, and accordingly, reporting under Rule 11(g) of Companies (Audit and Auditors) Rules, 2014 is not applicable for the financial year ended March 31, 2023.
- 3. Further, as required by 'Non Banking Financial Companies Auditor's Report (Reserve Bank) Directions, 2016', we further state that we have submitted a separate report to the Board of Directors of the Company on the matters specified in said directions as under:
 - a) The company applied for registration as provided in section 45IA of the Reserve Bank of India Act, 1934 and has obtained certificate of registration from the Reserve Bank of India.
 - b) The Company is entitled to continue to hold the Certificate of Registration in terms of its asset/income pattern as on 31st March, 2023.
 - c) The Board of Directors of the company has passed a resolution for non acceptance of any public deposits.
 - d) The company has not accepted any public deposit during the year under reference.
 - e) The company has complied with the prudential norms relating to income recognition, accounting standards, assets classification and provisioning of bad and doubtful debts as applicable to it in terms of Non-Banking Financial (Non-Deposit Accepting or Holding) Companies Prudential Norms (Reserve Bank) Directions, 2007.
 - f) The Company has not accepted any public deposit during the year under reference.

g) The Company has requisite Net Owned Fund as required by Master direction -Non Banking Financial Company - Non systemically Important Non-Deposit taking Company (Reserve Bank) Direction, 2016

For B.M. Gattani & Co. Chartered Accountants FRN: 113536W

Balmukund N Gattani

Proprietor

Mem. No.: 047066

UDIN: 23047066BGQFGE1126

Mumbai 30.05.2023

Annexure A referred to in Paragraph of Report on other legal and regulatory requirement of even date to the members of Garnet International Limited on the accounts of the Company for the year ended March 31, 2023

On the basis of such checks as we considered appropriate and according to the information and explanations given to us during the course of our audit, we report that:

i.

- a) The Company has maintained proper records showing full particulars, including quantitative details and situation of fixed assets;
- As explained to us, these fixed assets have been physically verified by the management at regular intervals; as informed to us no material discrepancies were noticed on such verification:
- c) The title deeds of immovable properties are held in the name of the Company.
- d) The Company has not revalued any of its property, plant and equipments during the year.
- e) No proceedings have been initiated or are pending against the Company for holding any benami property under the Benami Transactions (Prohibitions) Act, 1988 (45 of 1988) and rules made there under

ii.

- a) The inventory of the company comprises equity shares, which are in dematerialized form, and which have been verified by the management with reference to holding statement from depository participant. In our opinion, the procedure of verification of inventory followed by the management is satisfactory. Further, the company is maintaining proper records of its inventory and no discrepancies were noticed on verification.
- b) According to the information and explanations given to us, the Company has not been sanctioned any working capital limits in excess of Rs. 5 crores, in aggregate, at any point of time during the year, from banks or financial institutions on the basis of security of current assets. Therefore, the provision of paragraph 3(ii) (b) of the said order is not applicable to the Company.
- iii. The Company has made investments in, provided guarantees (letter of comfort) and granted loans, secured or unsecured, to companies, firms, Limited Liability Partnerships or any other parties during the year, in respect of which:

a) The Company has provided loans or advances in the nature of loans to one of its subsidiary company.

- b) In our opinion, the investments made and the terms and conditions of the grant of loans, during the year are prima facie, not prejudicial to the Company's interest.
- c) In respect of loans granted by the Company, the schedule of repayment of principal and payment of interest has not been stipulated.
- d) In respect of loans granted by the Company, there is no stipulated repayment schedule so the balance outstanding cannot be called as overdue.
- e) No loan granted by the Company which has fallen due during the year, has been renewed or extended or fresh loans granted to settle the over dues of existing loans given to the same parties.
- iv. In our opinion and according to the information and explanations given to us, the Company has not given loan to any director in accordance with the provisions of Section 185 of the Companies Act, 2013. The Company has not given any loans or guarantees and being a Non-banking financial company, its investments are exempted under section 186(11) (b), hence the Company has complied with the provisions of Section 185 and 186 of the Act, as applicable.
- v. In our opinion and according to the information and explanations given to us, the Company has not accepted any deposits within the meaning of Sections 73 to 76 or any other relevant provisions of the Companies Act, 2013 and the rules framed there under. Accordingly, paragraph 3(v) of the Order is not applicable to the Company.
- vi. The central Government has not prescribed the maintenance of cost records under Section 148(1) of the Act, for any of the services rendered by the Company and hence clause 3(vi) of the Order is not applicable to the Company.

vii.

- a) According to the information and explanations given to us and based on the records of the Company examined by us, in our opinion, the Company is generally regular in depositing the undisputed statutory dues, including Provident Fund, 'Employees' State Insurance, Income-tax, Goods and Service Tax, Wealth Tax, Sales Tax, Custom Duty, Excise Duty and other material statutory dues, as applicable, with the appropriate authorities in India; According to the information and explanations given to us, no undisputed amounts payable in respect of aforesaid dues were in arrears, as at March 31, 2023 for a period of more than six months from the date they became payable.
- b) According to the information and explanations given to us and based on the records of the Company examined by us, there are no dues of Income Tax, Wealth Tax, Goods and Service Tax, Customs Duty and Excise Duty which have not been deposited on account of any disputes.
- viii. There are no amounts in the nature of undisclosed transactions or amounts surrendered as income in assessments under the Income Tax Act, 1961 (43 of 1961).

ix.

- a) The Company has not defaulted in repayment of loans or other borrowings or in the payment of interest thereon to any lender.
- b) The Company has not been declared wilful defaulter by any bank or financial institution or government or any government authority.
- c) The Company has not taken any term loan during the year and there are no outstanding term loans at the beginning of the year and hence, reporting under clause 3(ix) (c) of the Order is not applicable to the Company.
- d) According to the information and explanations given to us, and the procedures performed by us, and on an overall examination of the financial statements of the company, we report that no funds raised on short-term basis have been used for long-term purposes by the company.

- e) On an overall examination of the financial statements of the Company, the Company has not taken any funds from any entity or person on account of or to meet the obligations of its subsidiaries or associates.
- f) The Company has not raised any loans during the year and hence reporting on clause 3(ix) (f) of the Order is not applicable to the Company.

X.

- a) According to the information and explanations given to us and the records of the Company examined by us, the Company has not raised any money by way of initial public offer or further public offer and term loans during the year. Accordingly, provisions of Clause 3(x) (a) of the Order are not applicable to the Company.
- b) According to the information and explanations given to us and based on our examination of the records of the Company, the Company has not made any preferential allotment or private placement of shares or fully, partly or optionally convertible debentures during the year. Accordingly, the provisions stated in paragraph 3 (x) (b) of the Order are not applicable to the Company.

xi.

- a) According to the information and explanations given by the management, there have been no instances of fraud on the Company by its customers. No fraud by the Company has been noticed or reported during the year, nor have we been informed of any such case by the Management. Hence reporting under clause 3(xi) (a) of the Order is not applicable to the Company.
- b) To the best of our knowledge, no report under sub-section (12) of section 143 of the Companies Act has been filed by the auditors (including Secretarial Auditor) in Form ADT-4 as prescribed under rule 13 of Companies (Audit and Auditors) Rules, 2014 with the Central Government, during the year and up to the date of this report.
- c) As represented to us by the Management, there were no whistle blower complaints received by the Company during the year and up to the date of this report.
- xii. In our opinion and according to the information and explanations given to us, the Company is not a Nidhi Company. Accordingly the provisions of Clause 3(xii) of the Order are not applicable.
- xiii. In our opinion and as per information and explanations provided to us by management all the transactions with the related parties are in compliance with the provisions of sections 177 and 188 of Companies Act, 2013 where applicable and the details have been disclosed in the financial statements as required under Accounting Standard (AS) 18, Related Party Disclosures specified under Section 133 of the Act, read with rule 7 of the Companies (Accounts) Rules, 2014.

xiv.

- a) In our opinion and based on our examination, the Company has an internal audit system commensurate with the size and nature of its business.
- b) We have taken into consideration, the reports of the Internal Auditors received by the company during the year and provided to us while determining the nature, timing and extent of audit procedures.
- xv. According to the information and explanations given to us and based on our examination of the records of the Company, the Company has not entered into non- cash transactions with directors or person connected with them. Accordingly provisions of clause 3 (xv) of the Order are not applicable to the Company.

xvi.

- a) The Company is required to be registered under Section 45-IA of the Reserve Bank of India Act, 1934 and has obtained the requisite registration as a non-banking financial institution under section 45 IA of the Reserve Bank of India Act, 1934.
- b) The Company has not conducted any Non Banking Financial activities without a valid Certificate of registration from Reserve Bank of India as per the Reserve Bank of India Act, 1934.
- c) According to the information and explanations given to us by the management, the company is not a Core Investment Company (CIC) as defined in the regulations made by the Reserve Bank of India.
- d) The Group does not have any Core Investment Company (CIC) as part of the Group and hence reporting under clause 3(xvi) (d) of the Order is not applicable to the Company.
- xvii. Based on the overall review of financial statements, the Company has not incurred cash loss in the current financial year, however in the immediately preceding financial year Company incurred cash losses of Rs.282.87 lakhs.
- xviii. There has been no resignation of the statutory auditors during the year. Hence, the provisions stated in paragraph clause 3 (xviii) of the Order are not applicable to the Company.
- xix. According to the information and explanations given to us and based on our examination of financial ratios, ageing and expected date of realisation of financial assets and payment of liabilities, other information accompanying the standalone financial statements, our knowledge of the Board of Directors and management plans, we are of the opinion that no material uncertainty exists as on the date of audit report and the Company is capable of meeting its liabilities existing at the date of balance sheet as and when they fall due within a period of one year from the balance sheet date. We, however, state that this is not an assurance as to the future viability of the Company. We further state that our reporting is based on the facts up to the date of the audit report and we neither give any guarantee nor any assurance that all liabilities falling due within a period of one year from the balance sheet date, will get discharged by the Company as and when they fall due.
- xx. The provisions of section 135 of the Companies Act, 2013 are not applicable to the Company, hence reporting under clause 3 (xx) (a) & (b) are not applicable.

For B.M. Gattani & Co. Chartered Accountants FRN: 113536W

Balmukund N Gattani

Proprietor

Mem. No.: 047066

UDIN: 23047066BGQFGE1126

Mumbai 30.05.2023

Annexure "B" to Independent Auditors' Report

Report on the Internal Financial Controls under Clause (i) of Sub-section 3 of Section 143 of the Companies Act,

Report on the Standalone Financial Statements

We have audited the internal financial controls over financial reporting of Garnet International Limited ("the Company") as of March 31, 2023 in conjunction with our audit of the Financial Statements of the Company for the year ended on that date.

Management's Responsibility for Internal Financial Controls

The Company's management is responsible for laying down and maintaining internal financial controls based on the essential components of internal control stated in the Guidance Note on Audit of Internal Financial Controls Over Financial Reporting issued by the Institute of Chartered Accountants of India These responsibilities include the design, implementation and maintenance of adequate internal financial controls that were operating effectively for ensuring the orderly and efficient conduct of its business, including adherence to company's policies, the safeguarding of its assets, the prevention and detection of frauds and errors, the accuracy and completeness of the accounting records, and the timely preparation of reliable financial information, as required under the Act.

Auditors' Responsibility

Our responsibility is to express an opinion on the Company's internal financial controls over financial reporting based on our audit. We conducted our audit in accordance with the Guidance Note on Audit of Internal Financial Controls over Financial Reporting (the "Guidance Note") and the Standards on Auditing, issued by ICAI and deemed to be prescribed under section 143(10) of the Companies Act, 2013, to the extent applicable to an audit of internal financial controls, both applicable to an audit of Internal Financial Controls and, both issued by the Institute of Chartered Accountants of India. Those Standards and the Guidance Note require that we comply with ethical requirements and plan and perform the audit to obtain reasonable assurance about whether adequate internal financial controls over financial reporting was established and maintained and if such controls operated effectively in all material respects.

Our audit involves performing procedures to obtain audit evidence about the adequacy of the internal financial controls system over financial reporting and their operating effectiveness. Our audit of internal financial controls over financial reporting included obtaining an understanding of internal financial controls over financial reporting, assessing the risk that a material weakness exists, and testing and evaluating the design and operating effectiveness of internal control based on the assessed risk. The procedures selected depend on the auditor's judgment, including the assessment of the risks of material misstatement of the financial statements, whether due to fraud or error.

We believe that the audit evidence we have obtained is sufficient and appropriate to provide a basis for our audit opinion on the Company's internal financial controls system over financial reporting.

Meaning of Internal Financial Controls over Financial Reporting

A company's internal financial control over financial reporting is a process designed to provide reasonable assurance regarding the reliability of financial reporting and the preparation of financial statements for external purposes in accordance with generally accepted accounting principles. A company's internal financial control over financial reporting includes those policies and procedures that:

(1) pertain to the maintenance of records that, in reasonable detail, accurately and fairly reflect the transactions and dispositions of the assets of the company;

- (2) provide reasonable assurance that transactions are recorded as necessary to permit preparation of financial statements in accordance with generally accepted accounting principles, and that receipts and expenditures of the company are being made only in accordance with authorizations of management and directors of the company; and
- (3) provide reasonable assurance regarding prevention or timely detection of unauthorized acquisition, use, or disposition of the company's assets that could have a material effect on the financial statements.

Inherent Limitations of Internal Financial Controls over Financial Reporting

In view of the inherent limitations of internal financial controls over financial reporting, including the possibility of collusion or improper management override of controls, material misstatements due to error or fraud may occur and not be detected. Also, projections of any evaluation of the internal financial controls over financial reporting to future periods are subject to the risk that the internal financial control over financial reporting may become inadequate because of changes in conditions, or that the degree of compliance with the policies or procedures may deteriorate.

Opinion

In our opinion, the Company has, in all material respects, an adequate internal financial controls system over financial reporting and such internal financial controls over financial reporting were operating effectively as at March 31, 2023, based on the essential components of internal control stated in the Guidance Note on Audit of Internal Financial Controls Over Financial Reporting issued by the Institute of Chartered Accountants of India.

For B M Gattani & Co Chartered Accountants Firm Registration No. 113536W

Balmukund N Gattani Proprietor M.No .047066

UDIN: 23047066BGQFGE1126

Place: Mumbai Date: 30/05/2023

BALANCE SHEET AS AT 31st MARCH 2023

1			(Rs. in Lacs)	
Particulars	Note No.	As at 31.03.2023	As at 31.03.2022	
ASSETS				
Financial assets				
Cash and cash equivalents	4	8.81	8.55	
Bank balances other than cash and cash equivalents	5	2.78	38.18	
Trade receivables	6	228.76	228.88	
Loans	7	1,047.77	757.24	
Investments	8	1,174.63	1,174.63	
Other Financial assets	9	1.09	1.97	
Total Financial Assets		2,463.84	2,209.45	
Non Financial assets				
Inventories - Shares & Securities	10	32.75	43.29	
Deferred tax assets (net)	11	617.09	617.26	
Property ,Plant & equipment	12	0.78	1.08	
Intangible Assets	13	_	~	
Current tax assets (net)	14	3.28	3.63	
Other non-financial assets	15	103.13	17.00	
Total Non Financial Assets		757.03	682.27	
TOTAL ASSETS		3,220.87	2,891.72	
IABILITIES AND EQUITY				
iabilities				
inancial Liabilities				
Payables				
Trade Payables	16			
Total outstanding dues of micro enterprises ar	nd	-	-	
small enterprises				
Total outstanding dues of creditors other that micro and small enterprises	an 16	6.61	5.74	
Borrowings(other than debt securities)	17	550.84	408.28	
Other financial liabilities	18	0.64	2.06	
Total Financial Liabilities	10	558.08	416.09	
Non- financial liabilites				
Provisions	19	6.45	5.27	
Other non-financial liabilities	20	0.45	0.83	
Total Non Financial Liabilites	20	7.40	6.10	
			0.10	
quity Equity share capital	21	1,963.50	1,963.50	
Other equity	22	691.89	506.03	
Total Equity	22	2,655.39	2,469.53	
TOTAL LIABILITIES AND EQUITY		3,220.87	2,891.72	
TOTAL ENDIETTES AND EQUIT		3,220.07	2,091.72	
Accompaning Notes on Financial Statements These notes form an integral part of the Financial St	1-49 catements			
As per our attached report of even date				
For B M Gattani & Co Chartered Accountants Firm Registration No. : 113536W		For and on behalf of th	e board	
Balmukund N Gattani Proprietor Membership No. 047066	Suresh Gaggar Chairman DIN : 00599561	Ramakant Gaggar Managing Director DIN : 01019838	Vishnu Kant Bhangadi Director DIN: 02405217	
VIEUDETSDID INO U4/UDD				
remoeranp ivo. o ivode				

STATEMENT OF PROFIT AND LOSS FOR THE YEAR ENDED 31ST MARCH 2023

Particulars	Note No.	For the year ended 31.03.2023	(Rs. in Lacs) For the year ended 31.03.2022	
Revenue from operations				
Interest Income	23	35.65	31.12	
Dividend Income		0.01	0.01	
Other Income	24		10.30	
Net gain on fair value changes	25	212.27	~	
Sale of Shares		1,913.64	998.02	
TOTAL REVENUE FROM OPERATIONS		2,161.57	1,039.45	
Expenses:				
Net loss on fair value changes	25	-	181.60	
Purchases of stock-in-trade		1,709.02	1,016.91	
Changes in Inventories of finished goods, stock-in-trade & WII	26	10.54	40.13	
Employee benefits expense	27	31.45	34.25	
Depreciation and amortisation expense	12 & 13	0.30	0.44	
Other expenses	28	224.64	49.00	
TOTAL EXPENSES	20	1,975.96	1,322.32	
Profit/(loss) before exceptional items and tax		185.62	(282.87)	
Exceptional items		105.02	(202.01)	
Profit before tax		185.62	(282.87)	
Tax expense:			,	
Current tax		2	*	
Deferred tax		(0.04)	0.39	
Tax adjustment for earlier years		-	*	
Minimum alternate tax credit entitlement		()	-	
D. fie/(1) f. d		(0.04)	(203.26)	
Profit/(loss) for the period from continuing operations (A)		185.66	(283.26)	
Profit/(loss) from discontinued operations		_	~	
Tax Expense of discontinued operations		~	-	
Profit/(loss) from discontinued operations(After tax) (B)		~	-	
Profit/(loss) for the period $[C=(A+B)]$		185.66	(283.26)	
Other comprehensive income Items that will not be reclassified subsequently to profit or				
loss				
Remeasurements of the net defined benefit plans		0.40	0.95	
Income tax on above		0.21	(0.24)	
Other comprehensive income for the year (D)		0.62	0.71	
Total comprehensive income for the year (C+D)		186.28	(282.56)	
Family a very series of any	20			
Earning per equity share Basic	29	0.95	(1.44)	
Diluted		0.95	(1.44)	
Accompaning Notes on Financial Statements	1-49		,	
These notes form an integral part of the Financial Statements				
As per our attached report of even date				
For B M Gattani & Co	For and on behal	f of the board		
Chartered Accountants				
Firm Registration No.: 113536W				
	Suresh Gaggar Chairman	Ramakant Gaggar Managing Director	Vishnu Kant Bhangadia Director	
Balmukund N Gattani	DIN: 00599561	DIN: 01019838	DIN: 02405217	
Proprietor				
Membership No. 047066				
		Sanjay Raut	Shipra Rathi	
Place : Mumbai		Chief Financial Office		
Date : 30/05/2023				

STATEMENT OF CASH FLOW FOR THE YEAR ENDED 31ST MARCH 2023

STATEMENT OF CASH FLOW FOR THE YEAR ENDED 3IST MARCH 2023		(Rs. in Lacs)
Particulars	For the year ended 31.03.2023	For the year ended 31.03.2022
A) CASH FLOWS FROM OPERATING ACTIVITIES		
Profit before tax	185.62	(282.87)
Adjustments to reconcile net profit to net cash provided by operating activities	165.62	(202101)
Depreciation and amortization	0.30	0.44
Interest income	(35.65)	(31.12)
Dividend income	(0.01)	(0.01)
Provision for standard assets	(0.01)	(0.01)
Interest and other borrowing costs		_
Operating profit before working capital changes	150.26	(313.56)
Adjustments for :		
(Increase)/Decrease in Trade Receivables	0.12	21.63
(Increase)/Decrease in Inventories	10.54	40.13
(Increase)/Decrease in Other Financial Assets	0.87	0.82
(Increase)/Decrease in Long term Loans and Advances	(290.53)	(15.38)
Increase/(Decrease) in Other Non Financial Assets	(85.96)	(2.19)
Increase/(Decrease) in Trade Payables	0.87	(0.03)
Increase/(Decrease) in Provisions	1.18	(0.42)
Increase/(Decrease) in Other Financial liabilities	(1.42)	(2.19)
Increase/(Decrease) in Other Non Financial liablities	0.12	(0.08)
Cash generated from operations	(213.94)	(271.27)
Direct taxes paid	0.59	(1.09)
Cash flow before extraordinary items	(213.35)	(272.36)
Extraordinary items	,	(')
NET CASH FROM/(USED IN) OPERATING ACTIVITIES	(213.35)	(272.36)
B) CASH FLOWS FROM INVESTING ACTIVITIES		
Proceeds from sale of tangible assets		-
Purchase of tangible assets	-	-
Sale of Investments	-	0.16
(Increase)/ decrease in bank fixed deposits	35.40	19.01
Interest income	35.65	31.12
Dividend income	0.01	0.01
NET CASH FROM/(USED IN) INVESTING ACTIVITIES	71.06	50.29
C) CASH FLOW FROM FINANCING ACTIVITIES		
Proceeds from issue of share capital & premium		-
Repayment of long term borrowings	-	-
Proceeds from long term borrowings	142.55	228.00
Interest expense		
NET CASH FROM/ (USED IN) FINANCING ACTIVITIES	142.55	228.00
NET INCREASE IN CASH AND CASH EQUIVALENTS (A+B+C)	0.26	5.93
OPENING BALANCE OF CASH AND CASH EQUIVALENTS	8.55	2.62
CLOSING BALANCE OF CASH AND CASH EQUIVALENTS	8.81	8.55

Notes :

1. The above cash flow statement has been prepared under the indirect method as set out in Indian Accounting Standard 7 on 'Statement of Cash Flow' notified u/s 133 of Companies Act, 2013 ('Act') read with relevant rules issued thereunder and the relevant provisions of the Act.

Accompaning Notes on Financial Statements

1-49

These notes form an integral part of the Financial Statements

As per our attached report of even date

For B M Gattani & Co Chartered Accountants For and on behalf of the board

Firm Registration No.: 113536W

Suresh Gaggar Ramakant Gaggar Vishnu Kant Bhangadia
Chairman Managing Director DIN: 00599561 DIN: 01019838 DIN: 02405217

Proprietor

Membership No. 047066

Place: Mumbai Date: 30/05/2023 Sanjay Raut Shipra Rathi
Chief Financial Officer Company Secretary

^{2.} All figures in brackets reflects cash outflow.

^{3.} Figures of the previous year have been regrouped wherever necessary.

STATEMENT OF CHANGES IN EQUITY FOR THE YEAR ENDED 3IST MARCH 2023

A. Equity Share Capital

(Rs. in Lacs)

	31.03.2023	31.03.2022
Balance at the beginning of the reporting period	1,963.50	1,963.50
Changes in Equity Share Capital due to prior period errors	-	~
Restated balance at the beginning of the reporting period	1,963.50	1,963.50
Changes in equity share capital during the current year	~	~
Balance at the end of the reporting period	1,963.50	1,963.50

B. Other Equity (Rs. in Lacs)

b. Other Equity						(RS. III Lacs)
	Reserves and Surplus			Other Reserves		
Particulars	Securities Premium	Reserve fund u/s 45-IC(1) of RBI,1934	Retained Earnings	net detined	Money received against share warrants	Total
Balance at the beginning of the reporting period i.e. 1st April, 2021	4,546.49	-	(3,759.92)	1.54	-	788.12
Profit for the year			(202.26)			(202.26)
Other Comprehensive Income (net of tax)	-	-	(283.26)	1.18	-	(283.26) 1.18
Total Comprehensive Income for the year*	,	,	(283.26)	1.18	-	(282.08)
Add/ Less:- Change during the year	-	*	-	*	-	-
Balance at the end of the reporting period i.e. 31st March, 2022	4,546.49	·	(4,043.18)	2.73	•	506.03
Profit for the year Other Comprehensive Income (net of tax)	-		185.66	0.19	-	185.66 0.19
Total Comprehensive Income for the year*			185.66	0.19		185.85
Total Comprehensive medile for the year	-	-	105.00	0.19	_	105.05
Add/ Less:- Change during the year	~	-	~	-	-	-
Balance at the end of the reporting period i.e. 31st March, 2023	4,546.49	,	(3,857.52)	2.92		691.89

^{*}Movement in other comprehensive income relates to remeasurements of the net defined benefit plans

Refer note no. 22 for nature and purpose of reserves

Accompaning Notes on Financial Statements

1-49

These notes form an integral part of the Financial Statements

As per our attached report of even date

For B M Gattani & Co For and on behalf of the board

Chartered Accountants Firm Registration No.: 113536W

Suresh Gaggar Ramakant Gaggar Vishnu Kant Bhangadia

Chairman Managing Director Director
Balmukund N Gattani DIN: 00599561 DIN: 01019838 DIN: 02405217

Proprietor

Membership No. 047066

Place : MumbaiSanjay RautShipra RathiChief Financial OfficerCompany Secretary

Date : 30/05/2023

Notes to Financial Statements for the year ended 31st March 2023:

1. COMPANY OVERVIEW:

Garnet International Limited ('the Company') is a Non-Banking Finance Company ("NBFC"), holding a Certificate of Registration from the Reserve Bank of India ("RBI"). The Company is non deposit accepting NBFC engaged in financial services. The Company is domiciled in India and its registered office is situated at 901, Raheja Chambers, Free Press Journal Marg, Nariman Point, Mumbai 400021.

2. BASIS OF PREPARATION:

(i) Statement of compliance with Indian Accounting Standards (Ind AS)

These standalone financial statements ("the Financial Statements") have been prepared in accordance with the Indian Accounting Standards ('Ind AS') as notified by Ministry of Corporate Affairs ('MCA') under Section 133 of the Companies Act, 2013 ('Act') read with the Companies (Indian Accounting Standards) Rules, 2015, as amended and other relevant provisions of the Act. The Company has uniformly applied the accounting policies for all the periods presented in this financial statement.

The financial statements for the year ended March 31, 2023 are the first financial statements which has been prepared in accordance with Ind AS and other applicable guidelines issued by the Reserve Bank of India ('RBI').

The financial statements for the year ended March 31, 2023 were authorised and approved for issue by the Board of Directors on May 30, 2023.

(ii) Historical cost convention

The financial statements have been prepared on going concern basis in accordance with accounting principles generally accepted in India. Further, the financial statements have been prepared on historical cost basis except for certain financial assets and financial liabilities and share based payments which are measured at fair values as explained in relevant accounting policies.

3. SUMMARY OF SIGNIFICANT ACCOUNTING POLICIES

The financial statements have been prepared using the significant accounting policies and measurement bases summarised as below. These policies are applied consistently for all the periods presented in the financial statements, except where the Company has applied certain accounting policies and exemptions upon transition to Ind AS.

3.1 Property, plant and equipment:

a. Recognition and initial measurement

Property, plant and equipment are stated at their cost of acquisition. The cost comprises purchase price, borrowing cost if capitalisation criteria are met and directly attributable cost of bringing the asset to its working condition for the intended use. Any trade discount and rebates are deducted in arriving at the purchase price.

Subsequent costs are included in the asset's carrying amount or recognised as a separate asset, as appropriate, only when it is probable that future economic benefits associated with the item will flow to the Company and the cost of the item can be measured reliably. All other repair and maintenance costs are recognised in statement of profit and loss.

b. Subsequent measurement (depreciation method, useful lives and residual value)

Property, plant and equipment are subsequently measured at cost less accumulated depreciation and impairment losses. Depreciation on property, plant and equipment is provided on the written down method over the useful life of the assets as prescribed under Part 'C' of Schedule II of the Companies Act, 2013.

Depreciation is calculated on pro rata basis from the date on which the asset is ready for use or till the date the asset is sold or disposed.

The residual values, useful lives and method of depreciation are reviewed at the end of each financial year.

c. <u>De-recognition</u>

An item of property, plant and equipment and any significant part initially recognised is de-recognised upon disposal or when no future economic benefits are expected from its use or disposal. Any gain or loss arising on de-recognition of the asset (calculated as the difference between the net disposal proceeds and the carrying amount of the asset) is recognised in the statement of profit and loss, when the asset is derecognised.

d. Capital work-in-progress

Capital work-in-progress is carried at cost, comprising direct cost and related incidental expenses acquire property, plant and equipment. Assets which are not ready to intended use are also shown under capital work-in-progress.

e. Transition to Ind AS

The Company has elected to measure all its property, plant and equipment at the previous GAAP carrying amount as its deemed cost on the date of transition of Ind AS i.e. April 1, 2018.

3.2 Intangible assets:

a. Recognition and initial measurement

Intangible assets are stated at their cost of acquisition. The cost comprises purchase price including any import duties and other taxes (other than those subsequently recoverable from taxation authorities), borrowing cost if capitalisation criteria are met and directly attributable cost of bringing the asset to its working condition for the intended use.

b. Subsequent measurement (amortisation method, useful lives and residual value)

Intangible assets are amortised over a period of 3 years from the date when the assets are available for use. The estimated useful life (amortisation period) of the intangible assets is arrived basis the expected pattern of consumption of economic benefits and is reviewed at the end of each financial year and the amortisation period is revised to reflect the changed pattern, if any.

c. Transition to Ind AS

The Company has elected to measure all its intangible assets at the previous GAAP carrying amount as its deemed cost on the date of transition of Ind AS i.e. April 1, 2018.

3.3 Revenue Recognition:

a. Sale of assets

Revenue from the sale of assets (shares and securities) is recognised when the significant risks and rewards of ownership have passed to the buyer, based on the applicable terms. The Company recognises revenue when the amount of revenue can be reliably measured, it is probable that future economic benefits will flow to the Company and the revenue recognition criteria have been complied.

b. <u>Interest</u>

Interest income from a financial asset is recognised when it is probable that the economic benefits will flow to the Company and the amount of income can be measured reliably. Interest income is accrued on a time basis, by reference to the amortised cost and at the effective interest rate applicable.

c. Dividend income

Dividend income is recognised at the time when the right to receive is established by the reporting date.

d. <u>Miscellaneous income</u>

All other income is recognised on an accrual basis, when there is no uncertainty in the ultimate realisation/collection.

3.4 Borrowing costs:

Borrowing costs that are directly attributable to the acquisition and/or construction of a qualifying asset, till the time such qualifying assets become ready for its intended use, are capitalised. Borrowing cost consists of interest and other cost that the Company incurred in connection with the borrowing of funds. A qualifying asset is one that necessarily takes substantial period of time to get ready for its intended use. All other borrowing costs are charged to the Statement of Profit and Loss as incurred basis the effective interest rate method.

3.5 Taxation

Tax expense recognised in Statement of Profit and Loss comprises the sum of deferred tax and current tax except to the extent it recognised in other comprehensive income or directly in equity.

Current tax comprises the tax payable or receivable on taxable income or loss for the year and any adjustment to the tax payable or receivable in respect of previous years. Current tax is computed in accordance with relevant tax regulations. The amount of current tax payable or receivable is the best estimate of the tax amount expected to be paid or received after considering uncertainty related to income taxes, if any. Current tax relating to items recognised outside profit or loss is recognised outside profit or loss (either in other comprehensive income or in equity).

Current tax assets and liabilities are offset only if there is a legally enforceable right to set off the recognised amounts, and it is intended to realise the asset and settle the liability on a net basis or simultaneously.

Minimum alternate tax ('MAT') credit entitlement is recognised as an asset only when and to the extent there is convincing evidence that normal income tax will be paid during the specified period. In the year in which MAT credit becomes eligible to be recognised as an asset, the said asset is created by way of a credit to the Statement of Profit and Loss and shown as MAT credit entitlement. This is reviewed at each balance sheet date and the carrying amount of MAT credit entitlement is written down to the extent it is not reasonably certain that normal income tax will be paid during the specified period.

Deferred tax is recognised in respect of temporary differences between carrying amount of assets and liabilities for financial reporting purposes and corresponding amount used for taxation purposes. Deferred tax assets are recognised on unused tax loss, unused tax credits and deductible temporary differences to the extent it is probable that the future taxable profits will be available against which they can be used. This is assessed based on the Company's forecast of future operating results, adjusted for significant non-taxable income and expenses and specific limits on the use of any unused tax loss. Unrecognised deferred tax assets are re-assessed at each reporting date and are recognised to the extent that it has become probable that future taxable profits will allow the deferred tax asset to be recovered.

Deferred tax assets and liabilities are measured at the tax rates that are expected to apply in the year when the asset is realised or the liability is settled, based on tax rates (and tax laws) that have been enacted or substantively enacted at the reporting date. The measurement of deferred tax reflects the tax consequences that would follow from the manner in which the Company expects, at the reporting date to recover or settle the carrying amount of its assets and liabilities. Deferred tax assets and liabilities are offset only if there is a legally enforceable right to set off the recognised amounts, and it is intended to realise the asset and settle the liability on a net basis or simultaneously. Deferred tax relating to items recognised outside statement of profit and loss is recognised outside statement of profit or loss (either in other comprehensive income or in equity).

3.6 Employee benefits

Short-term employee benefits

Short-term employee benefits including salaries, short term compensated absences (such as a paid annual leave) where the absences are expected to occur within twelve months after the end of the period in which the employees render the related service, profit sharing and bonuses payable within twelve months after the end of the period in which the employees render the related services and non-monetary benefits for current employees are estimated and measured on an undiscounted basis.

Post-employment benefit plans are classified into defined benefits plans and defined contribution plans as under:

Defined contribution plans

The Company has a defined contribution plans namely provident fund, pension fund and employees state insurance scheme. The contributions made by the Company in respect of these plans are charged to the Statement of Profit and Loss.

Defined benefit plans

The following post – employment benefit plans are covered under the defined benefit plans:

Gratuity Fund

The Company provides for gratuity, a defined benefit retirement plan covering eligible employees. The Gratuity Plan provides a lump-sum payment to vested employees at retirement, death, incapacitation or termination of employment, of an amount based on the respective employee's salary and the tenure of employment with the Company. The calculation of defined benefit obligations is performed annually by a qualified actuary using the projected unit credit method.

Remeasurement gains and losses arising from experience adjustments and changes in actuarial assumptions are recognized in the period in which they occur, directly in other comprehensive income.

Other long-term employee benefits

The Company also provides the benefit of compensated absences to its employees which are in the nature of long-term employee benefit plan. Liability in respect of compensated absences becoming due and expected to availed after one year from the Balance Sheet date is estimated in the basis of an actuarial valuation performed by an independent actuary using the projected unit credit method as on the reporting date. Actuarial gains and losses arising from past experience and changes in actuarial assumptions are charged to Statement of Profit and Loss in the year in which such gains or losses are determined.

3.7 Impairment of Assets

The Company assesses at each Balance Sheet date whether there is any indication that an asset may be impaired. For the purposes of assessing impairment, the smallest identifiable group of assets that generates cash inflows from continuing use that are largely independent of the cash inflows from other assets or group of assets, is considered as a cash generating unit. If any such indication exists, the Company estimates the recoverable amount of the asset. The recoverable amount is the higher of an asset's fair value less costs of disposal and value in use. If such recoverable amount of the asset or the recoverable amount of the cash generating unit to which the asset belongs is less than its carrying amount, the carrying amount is reduced to its recoverable amount. The reduction is treated as an impairment loss and is recognised in the Statement of Profit and Loss. If at the Balance Sheet date there is an indication that a previously assessed impairment loss no longer exists or may have decreased, the recoverable amount is reassessed and the asset is reflected at the recoverable amount.

3.8 Financial instruments

A Financial instrument is any contract that gives rise to financial asset of one entity and a financial liability or equity instrument of another party.

I. Financial Assets

a. Initial recognition:

The Company classifies financial instruments, or their component parts, on initial recognition as a financial asset, a financial liability or an equity instrument in accordance with the substance of the contractual arrangement. Financial instruments are recognized when the Company becomes a party to the contractual provisions of the instrument. Financial instruments are recognized initially at fair value plus transactions costs that are directly attributable to the acquisition or issue of the financial instrument, except for financial assets at fair value through statement of profit and loss, which are initially measured at fair value, excluding transaction costs (which is recognized in statement of profit and loss).

b. Subsequent measurement:

- i. <u>Financial assets carried at amortized cost (AC)</u>: A financial asset is subsequently measured at amortized cost if it is held within a business model whose objective is to hold the asset in order to collect contractual cash flows and the contractual terms of the financial asset give rise on specified dates to cash flows that are solely payments of principal and interest on the principal amount outstanding.
- ii. <u>Financial assets at fair value through other comprehensive income (FVTOCI)</u>: All equity instruments are measured at fair value. Equity instruments held for trading is classified as FVTPL. For all other equity instruments, the Company may make an irrevocable election to present subsequent changes in the fair value in OCI. The Company makes such election on an instrument-by-instrument basis.
 - If the Company decides to classify an equity instrument as FVTOCI, then all fair value changes on the instrument, excluding dividend are recognised in OCI. There is no recycling of the amount from OCI to statement of profit and loss, even on sale of the instrument. However, the Company may transfer the cumulative gain or loss within the equity.
- iii. <u>Financial assets at fair value through statement of profit and loss (FVTPL) Equity instruments</u>: Equity instruments included within the FVTPL category are measured at fair value with all changes recognized in the Statement of Profit & Loss.

c. De-recognition:

A Financial Asset (or where applicable, part of financial asset) is primarily derecognized when the contractual right to receive cash flows from the asset has expired or the Company has transferred its right to receive cash flow from the financial asset and consequently all the risks and rewards of ownership of the asset to third party.

d. Impairment of financial assets:

The Company recognizes loss allowance using the expected credit loss (ECL) model for the financial assets which are not fair valued through Statement of Profit and Loss. Loss allowance for trade receivables with no significant financing component is measured at an amount equal to life time ECL. For all other financial assets, expected credit loss are measured at an amount equal to the twelve month ECL, unless there has been a significant increase in credit risk from initial recognition in which case those are measured at lifetime ECL.

II. Financial Liabilities

a. Initial recognition and measurement:

All financial liabilities are recognized initially at fair value and in case of loans and borrowings and payables, net of directly attributable cost. The Company's financial liabilities include trade and other payable and loans and borrowings.

b. Subsequent measurement:

Financial liabilities are subsequently carried at amortized cost using the effective interest method. For trade and other payables maturing within one year from the balance sheet date, the carrying amounts approximate fair value due to the short maturity of these instruments.

After initial recognition, interest bearing loans and borrowings are subsequently measured at amortized cost using the effective interest rate (EIR) method. Gains and losses are recognized in statement of profit and loss when liabilities are de-recognized. Amortized cost is calculated by taking into account any discount or premium on acquisition and fees or costs that are an integral part of the EIR. The EIR amortization is included as finance cost in the statement of profit and loss. Short term borrowings maturing within one year from the balance sheet date are measured at fair value at the balance sheet date due to short maturity.

c. De-recognition:

A financial liability is derecognized where the obligation under the liability is discharged or cancelled or expires where an existing financial liability is replaced by another from the same lender on substantially different terms, or the terms of an existing liability are substantially modified. Such an exchange or modification is treated as the de-recognition of the original liability and the recognition of new liability. The difference in the respective carrying amounts is recognized in the statement of Profit and Loss.

III. Reclassification of financial assets and liabilities

Company determines the classification of financial assets and liabilities on initial recognition. After initial recognition, no reclassification is made for financial assets and financial liabilities.

IV. Offsetting of financial instruments

Financial assets and financial liabilities including derivative instruments are offset and the net amount is reported in the Balance sheet, if there is a currently enforceable legal right to offset the recognized amounts and there is an intention to settle on a net basis or to realize the assets and settle the liabilities simultaneously

V. Fair value measurement

Fair value is a market-based measurement, not an entity-specific measurement. Under Ind AS, fair valuation of financial instruments is guided by Ind AS 113 "Fair Value Measurement" (Ind AS - 113). For some assets and liabilities, observable market transactions or market information might be available. For other assets and liabilities, observable market transactions and market information might not be available. However, the objective of a fair value measurement in both cases is the same to estimate the price at which an orderly transaction to sell the asset or to transfer the liability would take place between market participants at the measurement date under current market conditions (i.e. an exit price at the measurement date from the perspective of a market participant that holds the asset or owes the liability).

Three widely used valuation techniques specified in the said Ind AS are the market approach, the cost approach and the income approach which have been dealt with separately in the said Ind AS.

Each of the valuation techniques stated as above proceeds on different fundamental assumptions, which have greater or lesser relevance, and at times there is no relevance of a particular methodology to a given situation. Thus, the methods to be adopted for a particular purpose must be judiciously chosen. The application of any particular method of valuation depends on the Company being evaluated, the nature of industry in which it operates, the Company's intrinsic strengths and the purpose for which the valuation is made.

In determining the fair value of financial instruments, the Company uses a variety of methods and assumptions that are based on market conditions and risks existing at each balance sheet date.

The Company uses the following hierarchy for determining and disclosing the fair value of financial instruments by valuation technique:

Level 1: Quoted prices (unadjusted) in active markets for identical assets or liabilities.

Level 2: Inputs other than quoted prices included within Level 1 that are observable for the asset or liability, either directly or indirectly.

Level 3: Inputs for the assets or liabilities that are not based on observable market data (unobservable inputs)

3.9 Cash and cash equivalents

Cash and cash equivalents comprise cash on hand (including imprest), demand deposits and short-term highly liquid investments (certificate of deposits and commercial paper) that are readily convertible into known amount of cash and which are subject to an insignificant risk of changes in value. The Company has netted off the balance of bank overdraft with cash and cash equivalents for cash flow statement.

3.10 Equity investment in subsidiaries

Investments representing equity interest in subsidiaries are accounted for at cost in accordance with Ind AS 27 Separate Financial Statements.

3.11 Provisions, contingent assets and contingent liabilities

Provisions are recognised only when there is a present obligation, as a result of past events, and when a reliable estimate of the amount of obligation can be made at the reporting date. These estimates are reviewed at each reporting date and adjusted to reflect the current best estimates. Provisions are discounted to their present values, where the time value of money is material.

Contingent liability is disclosed for:

- > Possible obligations which will be confirmed only by future events not wholly within the control of the Company or
- ➤ Present obligations arising from past events where it is not probable that an outflow of resources will be required to settle the obligation or a reliable estimate of the amount of the obligation cannot be made.

Contingent assets are neither recognised nor disclosed except when realisation of income is virtually certain, related asset is disclosed.

3.12 Leases

Company as a lessee

At the inception of each lease, the lease arrangement is classified as either a finance lease or an operating lease, based on the substance of the lease arrangement.

Finance leases

Assets leased by the Company in its capacity as lessee where substantially all the risks and rewards of ownership vest in the Company are classified as finance leases. A finance lease is recognised as an asset and a liability at the commencement of the lease, at the lower of the fair value of the asset and the present value of the minimum lease payments.

Minimum lease payments made under finance leases are apportioned between finance charges and reduction of the lease liability. The Finance expense is allocated to each period during the lease term so as to produce a constant periodic rate of interest on the remaining balance of the liability.

A leased asset is depreciated over the useful life of the asset. However, if there is no reasonable certainty that the Company will obtain ownership by the end of the lease term, the asset is depreciated over the shorter of the estimated useful life of the asset and the lease term.

Operating leases

Leases in which the lessor does not transfer substantially all the risks and rewards of ownership of an asset to the lessee are classified as operating leases. Lease rental are charged to statement of profit and loss on straight line basis except where scheduled increase in rent compensates the lessor for expected inflationary costs.

3.13 Earnings per share

Basic earnings per share is calculated by dividing the net profit or loss for the period attributable to equity shareholders (after deducting attributable taxes) by the weighted average number of equity shares outstanding during the period. The weighted average number of equity shares outstanding during the period is adjusted for events including a bonus issue.

For the purpose of calculating diluted earnings per share, the net profit or loss (interest and other finance cost associated) for the period attributable to equity shareholders and the weighted average number of shares outstanding during the period are adjusted for the effects of all dilutive potential equity shares.

3.14 Segment reporting

The Company identifies segment basis of the internal organisation and management structure. The operating segments are the segments for which separate financial information is available and for which operating profit/loss amounts are regularly reviewed by the CODM ('chief operating decision maker') and in assessing performance. The accounting policies adopted for segment reporting are in line with the accounting policies of the Company. Segment revenue, segment expenses, segment assets and segment liabilities have been identified to segments on the basis of their relationship with the operating activities of the segment.

3.15 Government grants

Grants and subsidies from the government are recognised when there is reasonable assurance that (i) the Company will comply with the conditions attached to them, and (ii) the grant/subsidy will be received.

Grant or subsidy relates to revenue, it is recognised as income on a systematic basis in profit or loss over the periods necessary to match them with the related costs, which they are intended to compensate.

3.16 Significant management judgment in applying accounting policies and estimation uncertainty

The preparation of the financial statements in conformity with Ind AS requires the management to make estimates and assumptions considered in the reported amounts of assets and liabilities (including contingent liabilities) and the reported income and expenses during the year. The management believes that the estimates used in preparation of the financial statements are prudent and reasonable. Future results could differ due to these estimates and the differences between the actual results and the estimates are recognised in the periods in which the results are known/materialise.

a. Fair Valuation:

Some of the company's assets and liabilities are measured at fair value for financial reporting purposes. In estimating the fair value of an asset and liability, the company uses market observable data to the extent it is available. When Level 1 inputs are not available, the company engages third party qualified external valuers to establish the appropriate valuation techniques and inputs to the valuation model. Such valuations are based on existing circumstances and assumptions about future developments which may change due to market changes or circumstances arising that are beyond the control of the Company which may have impact on such valuations.

b. Expected Credit Loss:

When determining whether the risk of default on a financial instrument has increased significantly since initial recognition, the company considers reasonable and supportable information that is relevant and available without undue cost or effort. This includes both quantitative and qualitative information and analysis, based on the company's historical experience and credit assessment and including forward-looking information.

c. Impairment loss in Investments carried at cost:

The Company conducts impairment reviews of investments whenever events or changes in circumstances indicate that their carrying amounts may not be recoverable or tests for impairment annually. Determining whether an asset is impaired requires an estimation of the recoverable amount, which requires the Company to estimate the value in use based on future cash flows and a suitable discount rate in order to calculate the present value.

d. Useful life of Assets:

Depreciation on property, plant and equipment is derived after determining an estimate of an asset's expected useful life and the expected residual value at the end of its life. The useful lives and residual values of Company's assets are determined by management at the time the asset is acquired and reviewed periodically, including at each financial year end. The lives are based on historical experience with similar assets as well as anticipation of future events, which may impact their life, such as changes in technology.

e. Deferred Taxes

Deferred tax is recorded on temporary differences between the tax bases of assets and liabilities and their carrying amounts, at the rates that have been enacted or substantively enacted at the reporting date. The ultimate realization of deferred tax assets is dependent upon the generation of future taxable profits during the periods in which those temporary differences and tax loss carry-forwards become deductible. The Company considers the expected reversal of deferred tax liabilities and projected future taxable income in making this assessment. The amount of the deferred tax assets considered realizable, however, could be reduced in the near term if estimates of future taxable income during the carry forward period are reduced.

rticulars	As at 31.03.2023	(Rs. in Lacs As at 31.03.202
ote 4: Cash and cash equivalents	120 00 5110 5120 25	120 00 51.05.202
Cash on hand	8.80	4.8
Balance with banks in current account	0.01	3.7
Total	8.81	8.5
ote 5: Bank balances other than Cash and cash equivalents		
Balances with bank for unpaid dividend	0.64	2.0
Fixed deposit with banks (with original maturity more than 3 months)	2.15	36.1
Total	2.78	38.1
No amount out of unpaid dividend is required to be transferred to Investor Educ		
ote 6: Trade Receivables		
Unsecured, considered good		
Sundry debtors	228.76	228.8
Total	228.76	228.8
(Refer Note no. 46 for Trade Receivable Ageing Schedule) No trade or other receivable are due from directors or other officers of the Comp.	. 1 11	1 (1 1
person. Nor any trade or other receivable are due from firms or private companies partner, a director or a member. ote 7: Unsecured Loans At cost	s respectively in which at	ry director is a
Loan to Subsidiary (Refer Note no. 35)	357.51	357.
Loan repayable on demand	690.25	399.7
Total	1.047.77	757
Loans in India	1,047.77	757.2
(i) Public sector		_
(ii) Others	1,047.77	757.2
	1,047.77	757.2
(A) At cost: Unquoted: Investments in fully paid equity instruments: a) Investment in a Subsidiary Company: 211000 (March 31, 2022: 211000) Equity shares of face value of Rs.10/- each of		
Sukartik Clothing Private Limited	542.00	542.0
b) Investment in Shares of Other Companies:		572.0
b) Investment in Shares of Other Companies: 10000 (March 31, 2022 : 10000) Equity shares of face valur of Rs.10/- each of		-
10000 (March 31, 2022 : 10000) Equity shares of face valur of Rs.10/- each of A&G Accelerators Private Limited	1.00	-
10000 (March 31, 2022 : 10000) Equity shares of face valur of Rs.10/- each of A&G Accelerators Private Limited 736875 (March 31, 2022 : 736875) Equity shares of face value of Rs.10/- each of Shree Narayan Silk House Private Limited	1.00 147.38	1.0
10000 (March 31, 2022: 10000) Equity shares of face valur of Rs.10/- each of A&G Accelerators Private Limited 736875 (March 31, 2022: 736875) Equity shares of face value of Rs.10/- each of Shree Narayan Silk House Private Limited 40000 (March 31, 2022: 40000) Equity shares of face value of Rs.10/- each of		1.C 147.3
10000 (March 31, 2022: 10000) Equity shares of face valur of Rs.10/- each of A&G Accelerators Private Limited 736875 (March 31, 2022: 736875) Equity shares of face value of Rs.10/- each of Shree Narayan Silk House Private Limited 40000 (March 31, 2022: 40000) Equity shares of face value of Rs.10/- each of Mangal Savitri Investment Private Limited 4550 (March 31, 2022: 4550) Equity shares of face value of Rs.10/- each of	147.38 46.00	1.0 147.3 46.0
10000 (March 31, 2022: 10000) Equity shares of face valur of Rs.10/- each of A&G Accelerators Private Limited 736875 (March 31, 2022: 736875) Equity shares of face value of Rs.10/- each of Shree Narayan Silk House Private Limited 40000 (March 31, 2022: 40000) Equity shares of face value of Rs.10/- each of Mangal Savitri Investment Private Limited 4550 (March 31, 2022: 4550) Equity shares of face value of Rs.10/- each of Kuntunath Merchants Private Limited	147.38	1.0 147.3 46.0
10000 (March 31, 2022: 10000) Equity shares of face valur of Rs.10/- each of A&G Accelerators Private Limited 736875 (March 31, 2022: 736875) Equity shares of face value of Rs.10/- each of Shree Narayan Silk House Private Limited 40000 (March 31, 2022: 40000) Equity shares of face value of Rs.10/- each of Mangal Savitri Investment Private Limited 4550 (March 31, 2022: 4550) Equity shares of face value of Rs.10/- each of Kuntunath Merchants Private Limited Investments in Government securities	147.38 46.00 434.98	1.0 147.3 46.0 434.9
10000 (March 31, 2022: 10000) Equity shares of face valur of Rs.10/- each of A&G Accelerators Private Limited 736875 (March 31, 2022: 736875) Equity shares of face value of Rs.10/- each of Shree Narayan Silk House Private Limited 40000 (March 31, 2022: 40000) Equity shares of face value of Rs.10/- each of Mangal Savitri Investment Private Limited 4550 (March 31, 2022: 4550) Equity shares of face value of Rs.10/- each of Kuntunath Merchants Private Limited Investments in Government securities National Saving Certficates*	147.38 46.00	1.0 147.3 46.0 434.9
10000 (March 31, 2022: 10000) Equity shares of face valur of Rs.10/- each of A&G Accelerators Private Limited 736875 (March 31, 2022: 736875) Equity shares of face value of Rs.10/- each of Shree Narayan Silk House Private Limited 40000 (March 31, 2022: 40000) Equity shares of face value of Rs.10/- each of Mangal Savitri Investment Private Limited 4550 (March 31, 2022: 4550) Equity shares of face value of Rs.10/- each of Kuntunath Merchants Private Limited Investments in Government securities	147.38 46.00 434.98	1.0 147.3 46.0 434.9
10000 (March 31, 2022 : 10000) Equity shares of face valur of Rs.10/- each of A&G Accelerators Private Limited 736875 (March 31, 2022 : 736875) Equity shares of face value of Rs.10/- each of Shree Narayan Silk House Private Limited 40000 (March 31, 2022 : 40000) Equity shares of face value of Rs.10/- each of Mangal Savitri Investment Private Limited 4550 (March 31, 2022 : 4550) Equity shares of face value of Rs.10/- each of Kuntunath Merchants Private Limited Investments in Government securities National Saving Certficates* * stands in the name of one of the directors Other non-current investment Silver bar	147.38 46.00 434.98 0.23	1.0 147.3 46.0 434.9
10000 (March 31, 2022 : 10000) Equity shares of face valur of Rs.10/- each of A&G Accelerators Private Limited 736875 (March 31, 2022 : 736875) Equity shares of face value of Rs.10/- each of Shree Narayan Silk House Private Limited 40000 (March 31, 2022 : 40000) Equity shares of face value of Rs.10/- each of Mangal Savitri Investment Private Limited 4550 (March 31, 2022 : 4550) Equity shares of face value of Rs.10/- each of Kuntunath Merchants Private Limited Investments in Government securities National Saving Certficates* * stands in the name of one of the directors Other non-current investment Silver bar (A)	147.38 46.00 434.98 0.23	1.0 147.3 46.0 434.9 0.2
10000 (March 31, 2022 : 10000) Equity shares of face valur of Rs.10/- each of A&G Accelerators Private Limited 736875 (March 31, 2022 : 736875) Equity shares of face value of Rs.10/- each of Shree Narayan Silk House Private Limited 40000 (March 31, 2022 : 40000) Equity shares of face value of Rs.10/- each of Mangal Savitri Investment Private Limited 4550 (March 31, 2022 : 4550) Equity shares of face value of Rs.10/- each of Kuntunath Merchants Private Limited Investments in Government securities National Saving Certficates* * stands in the name of one of the directors Other non-current investment Silver bar (A)	147.38 46.00 434.98 0.23	1.0 147.: 46.0 434.9 0.:
10000 (March 31, 2022 : 10000) Equity shares of face valur of Rs.10/- each of A&G Accelerators Private Limited 736875 (March 31, 2022 : 736875) Equity shares of face value of Rs.10/- each of Shree Narayan Silk House Private Limited 40000 (March 31, 2022 : 40000) Equity shares of face value of Rs.10/- each of Mangal Savitri Investment Private Limited 4550 (March 31, 2022 : 4550) Equity shares of face value of Rs.10/- each of Kuntunath Merchants Private Limited Investments in Government securities National Saving Certficates* * stands in the name of one of the directors Other non-current investment Silver bar (A) (B) At FVTPL Quoted: Investments in fully paid equity instruments: Nil	147.38 46.00 434.98 0.23	1.0 147.3 46.0 434.9 0.2
10000 (March 31, 2022: 10000) Equity shares of face valur of Rs.10/- each of A&G Accelerators Private Limited 736875 (March 31, 2022: 736875) Equity shares of face value of Rs.10/- each of Shree Narayan Silk House Private Limited 40000 (March 31, 2022: 40000) Equity shares of face value of Rs.10/- each of Mangal Savitri Investment Private Limited 4550 (March 31, 2022: 4550) Equity shares of face value of Rs.10/- each of Kuntunath Merchants Private Limited Investments in Government securities National Saving Certficates* * stands in the name of one of the directors Other non-current investment Silver bar (A)	147.38 46.00 434.98 0.23 3.05 1,174.63	1.0 147.3 46.0 434.9 0.2 3.0 1,174.6
10000 (March 31, 2022 : 10000) Equity shares of face valur of Rs.10/- each of A&G Accelerators Private Limited 736875 (March 31, 2022 : 736875) Equity shares of face value of Rs.10/- each of Shree Narayan Silk House Private Limited 40000 (March 31, 2022 : 40000) Equity shares of face value of Rs.10/- each of Mangal Savitri Investment Private Limited 4550 (March 31, 2022 : 4550) Equity shares of face value of Rs.10/- each of Kuntunath Merchants Private Limited Investments in Government securities National Saving Certficates* * stands in the name of one of the directors Other non-current investment Silver bar (A) (B) At FVTPL Quoted: Investments in fully paid equity instruments: Nil	147.38 46.00 434.98 0.23 3.05 1,174.63	1.0 147.3 46.0 434.9 0.2 3.0 1,174.6
10000 (March 31, 2022 : 10000) Equity shares of face valur of Rs.10/- each of A&G Accelerators Private Limited 736875 (March 31, 2022 : 736875) Equity shares of face value of Rs.10/- each of Shree Narayan Silk House Private Limited 40000 (March 31, 2022 : 40000) Equity shares of face value of Rs.10/- each of Mangal Savitri Investment Private Limited 4550 (March 31, 2022 : 4550) Equity shares of face value of Rs.10/- each of Kuntunath Merchants Private Limited Investments in Government securities National Saving Certficates* * stands in the name of one of the directors Other non-current investment Silver bar (A) (B) At FVTPL Quoted: Investments in fully paid equity instruments: Nil	147.38 46.00 434.98 0.23 3.05 1,174.63 1,174.63	1.0 147.3 46.0 434.9 0.2 3.0 1,174.6 1,174.6
10000 (March 31, 2022 : 10000) Equity shares of face valur of Rs.10/- each of A&G Accelerators Private Limited 736875 (March 31, 2022 : 736875) Equity shares of face value of Rs.10/- each of Shree Narayan Silk House Private Limited 40000 (March 31, 2022 : 40000) Equity shares of face value of Rs.10/- each of Mangal Savitri Investment Private Limited 4550 (March 31, 2022 : 4550) Equity shares of face value of Rs.10/- each of Kuntunath Merchants Private Limited Investments in Government securities National Saving Certficates* * stands in the name of one of the directors Other non-current investment Silver bar (A) (B) At FVTPL Quoted: Investments in fully paid equity instruments: Nil Total (i) Investments outside India (ii) Investments outside India	147.38 46.00 434.98 0.23 3.05 1,174.63 1,174.63 1,174.63	1.0 147.3 46.0 434.9 0.2 3.0 1,174.6 1,174.6
10000 (March 31, 2022 : 10000) Equity shares of face valur of Rs.10/- each of A&G Accelerators Private Limited 736875 (March 31, 2022 : 736875) Equity shares of face value of Rs.10/- each of Shree Narayan Silk House Private Limited 40000 (March 31, 2022 : 40000) Equity shares of face value of Rs.10/- each of Mangal Savitri Investment Private Limited 4550 (March 31, 2022 : 4550) Equity shares of face value of Rs.10/- each of Kuntunath Merchants Private Limited Investments in Government securities National Saving Certficates* * stands in the name of one of the directors Other non-current investment Silver bar (A) (B) At FVTPL Quoted: Investments in fully paid equity instruments: Nil (B) Total (I) Investments in India	147.38 46.00 434.98 0.23 3.05 1,174.63 1,174.63	1.0 147.3 46.0 434.9 0.2 3.0 1,174.6 1,174.6

Sukartik Clothing Private LimitedIndia70.10# Investment in subsidiaries are measured at cost as per Ind AS 27 'Separate Financial Statements'.

,		(Rs. in Lacs)
Particulars	As at 31.03.2023	As at 31.03.2022
Note 9: Other financial assets		
Interest accrued	0.29	1.17
Security Deposit	0.80	0.80
Total	1.09	1.97
Note 10: Inventories		
Stock in Trade - Shares	32.75	43.29
Total	32.75	43.29

 $Stock\ includes\ 105000\ shares\ of\ Vakrangee\ limited\ not\ found\ in\ the\ Demat\ Holding\ statement\ .$

Note II: Deferred tax assets(net)

Deferred Tax Assets:		
Difference between book and tax depreciation	1.76	2.01
MAT Credit Entitlement*	613.37	613.37
Gratuity	0.91	1.12
Provision for Standard Asset	1.05	0.76
Investments at Fair value	-	-
<u>Deferred Tax Liabilities:</u> Investments at Fair value	-	-
Total	617.09	617.26

^{*}As per Ind AS 12, the Company has considered MAT entitlement credit as deferred tax asset being unused tax credit entitl

The movement in deferred tax assets and liabilities during the year ended March 31, 2023 and March 31, 2022:

	As at		As at		As at
	01.04.2021	Credit/(charg e)	31.03.2022		31.03.2023
Particulars	Deferred Tax	in statement	Deferred Tax		Deferred Tax
	A 2224/	of	A 000t/	Credit/(charge)	A 2224/
	Asset/	Profit and	Asset/	in statement of	Asset/
	(Liabilities)	Loss	(Liabilities)	Profit and Loss	(Liabilities)
Provision for Standard Asset	0.75	0.02	0.76	0.29	1.05
Provision for Gratuity	1.00	0.12	1.12	(0.21)	0.91
PPE	2.30	(0.29)	2.01	(0.25)	1.76
Investments at Fair value	(0.00)	0.00	-	-	-

Note 12: Property, plant and equipment

(Rs. in Lacs)

			Office		Electric	
Gross carrying amount	Land	Vehicle	Equipments	Computers	Equiptment	TOTAI
Balance as at April 1, 2021	0.78	51.60	14.29	8.38	1.93	76.97
Additions	-	-	-	-	-	-
Disposals	-	-	-	-	-	-
Balance as at March 31, 2022	0.78	51.60	14.29	8.38	1.93	76.97
Additions	-	-	-		-	-
Disposals	-	-	-	-	-	-
Balance as at March 31, 2023	0.78	51.60	14.29	8.38	1.93	76.97
Accumulated depreciation						
Balance as at April 1, 2021	-	51.60	13.55	8.38	1.93	75.46
Depreciation charge for the year	-	-	0.44	-	-	0.44
Balance as at March 31, 2022	-	51.60	13.99	8.38	1.93	75.89
Depreciation charge for the year	-	-	0.30	-	,	0.30
Balance as at March 31, 2023	-	51.60	14.29	8.38	1.93	76.19
Net block						
Balance as at March 31, 2022	0.78	0.00	0.30	,	-	1.08
Balance as at March 31, 2023	0.78	0.00	(0.00)	,	-	0.78

Note 13: Intangile assets

	Computer	
Gross carrying amount	Software	TOTAL
Balance as at April 1, 2021	34.81	34.81
Additions	-	-
Disposals		-
Balance as at March 31, 2022	34.81	34.81
Additions	-	-
Disposals		-
Balance as at March 31, 2023	34.81	34.81

Accumulated depreciation

Balance as at April 1, 2021	34.81	34.81
Depreciation charge for the year	-	
Balance as at March 31, 2022	34.81	34.81
Depreciation charge for the year	-	
Balance as at March 31, 2023	34.81	34.81

Net block

Balance as at March 31, 2022	-	-
Balance as at March 31, 2023	-	,

1,000000	the infahelal statements for the year chiefe 91st Wafen 20		(Rs. in Lacs)
Particula	ars	As at 31.03.2023	As at 31.03.2022
Note 14:	Current tax assets(net)		
TVOCC I I.	Advance Income tax (net)	3.28	3.63
	Total	3.28	3.63
Note 15:	Other Non- financial assets	0.11	0.12
	Prepaid expenses Misc. Expenses	5.74	0.13 5.74
	Other assets	12.62	8.99
	Other Advances given	84.65	2.14
	Total	103.13	17.00
Note 16:	Payables		
	Trade Payables		
	Total outstanding dues of micro enterprises and small enterprises	-	-
	Total outstanding dues of creditors other than	6.61	5 7 4
	micro and small enterprises	6.61	5.74
	Other Payables	6.61	5.74
	Total outstanding dues of micro enterprises and		
	small enterprises	-	-
	Total outstanding dues of creditors other than		_
	micro and small enterprises		
	Total	6.61	5.74
	(Refer Note no. 47 for Trade Payable Ageing Schedule)		
Note 17:	Borrowings		
	Loan from related parties (Refer Note no. 35)	549.88	408.28
	Other Loan Repayable on demand	0.95	-
	Total	550.84	408.28
	Borrowings in India	550.84	408.28
	Borrowings outside India	550.84	408.28
NI - 4 - 10 -			
Note 18:	Other financial liabilities Unpaid dividends	0.64	2.06
	-		
	Total	0.64	2.06
Note 19:	Provisions		
	Provision for employee benefits(Gratuity)	2.26	2.23
	Provision for Standard assets	4.19	3.04
	Total	6.45	5.27
Note 20:	Other Non-financial liabilites		
	Statutory dues payable	0.85	0.71
	Outstanding expenses	0.10	0.12
	Total	0.95	0.83

(Rs. in Lacs)

				(165. III Laco)
Particulars	As at 31.03.	.2023	As at 31.03.	2022
Note 21: Equity share capital				
	Numbers	Amount	Numbers	Amount
Authorised				
Equity shares of Rs.10/- each	3000000	3,000.00	30000000	3,000.00
Total	_	3,000.00		3,000.00
Issued, subscribed and paid-up				
Equity shares of Rs. 10/- each fully paid up	19635000	1,963.50	19635000	1,963.50
Total		1,963.50	_	1,963.50

2.a Reconciliation of number of equity shares outstanding at the beginning and at the end of the year:

Particulars	Numbers	Amount	Numbers	Amount
At the beginning of the year	19635000	1,963.50	19635000	1,963.50
Add : Equity shares issued on conversion of warrants	0	~	0	-
Allotted as fully paid by way of Bonus Shares	0	-	0	-
At the end of the year	19635000	1,963.50	19635000	1,963.50

2.b The company has issued only one class of equity shares having a par value of Rs. 10/- per share. Each shareholder is entitled to one vote per share. The dividend proposed by the board of directors is subject to the approval of shareholders, except in case of interim dividend. In the event of liquidation, the equity shareholders are eligible to receive the remaining assets of the company, after distribution of preferential amounts, in proportion of their shareholding.

2.c Shareholders holding more than 5% of share capital at the end of the year:

Name of shareholders	Numbers	% of Holding	Numbers	% of Holding
Shri Ramakant Gaggar	37,57,670	19.14	37,57,670	19.14
Shri Suresh Gaggar	30,73,205	15.65	32,60,021	16.60

2.d Details of Shareholding of Promoters at the beginning and at the end of the year

	As at 31	.03.2023	As at 31.	.03.2022	% Change
Name of Promoter		% of Total		% of Total	during the
	No. of Share	Shares	No. of Share	Shares	year
Rama Kant Gaggar	37,57,670	19.14	37,57,670	19.14	0.00
Suresh Gaggar	28,49,259	14.51	28,63,131	14.58	0.07
Navratan Gaggar	9,15,075	4.66	9,15,075	4.66	0.00
Indira Suresh Gaggar	9,00,532	4.59	9,00,532	4.59	0.00
Suresh Gaggar HUF	2,23,946	1.14	3,43,200	1.75	0.61
Kartik Gaggar	-	-	2,31,351	1.18	1.18
Sarika Gaggar	-	-	47,468	0.24	0.24
Swati Kartik Gaggar	_	_	26,466	0.13	0.13
TOTAL	86,46,482	44.04	90,84,893	46.27	2.23

				(Rs. in Lacs)
articulars	As at 31.03	.2023	As at 31.03.2	2022
Tote 22: Other equity				
Reserve fund in terms of Section 45-IC(1) of RBI Act,1934				
Balance at the beginning of the year	-		~	
Add:- Transferred from surplus in Statement of Profit or los_	37.13		-	
Balance at the end of the year		37.13		,
Securities Premium account				
Balance at the beginning of the year	4,546.49		4,546.49	
Add : on account of issue of equity shares on				
conversion of share warrants	-		*	
Less:- Bonus shares issued				
Balance at the end of the year		4,546.49		4,546.49
Retained Earnings				
Balance at the beginning of the year	(4,043.18)		(3,759.92)	
Add : Profit (loss) after tax for the year	185.66		(283.26)	
Balance at the end of the year		(3,857.52)	<u>.</u>	(4,043.18)
Less: Appropriations				
Transfer to Reserve fund u/s 45-IC(1) of RBI,act	37.13		-	
Proposed Dividend	-		-	
Tax on Proposed Dividend		(37.13)		,
OTHER RESERVES				
Other Comprehensive income				
Balance at the beginning of the year	2.73		1.54	
Add: Movement in OCI (Net) during the year	0.40		0.95	
Less: Tax on above	0.21		(0.24)	
Balance at the end of the year		2.92		2.73
Total		691.89		506.03

Nature and purpose of reserve:

Securities premium

Securities premium represents premium received on issue of shares. The amount is utilised in accordance with the provisions of the Companies Act 2013.

Reserve fund u/s 45-IC(1) of RBI,1934

The reserve is created as per the provision of Section 45(IC) of Reserve Bank of India Act, 1934. This is a restricted reserve and no appropriation can be made from this reserve fund except for the purpose as may be prescribed by Reserve Bank of India.

Retained Earnings

Retained earnings generally represents the undistributed profits/ amount of accumulated earnings of the company and includes remeasurement gains/losses on defined benefit obligations.

Particulars	For the year ended 31.03.2023	(Rs. in Lacs) For the year ended 31.03.2022
Note 23: Interest Income	- - -	
On Financial Assets measured at Amortised Cost		
Interest on Loans	35.27	28.89
Interest on deposits with Banks	0.38	2.23
Total	35.65	31.12
Note 24: Other Income		
Commission / Brokerage	~	10.30
Total		10.30
Note 25 : Net gain / (loss) on Fair Value Changes		
(A) Net gain/ (loss) on financial instruments at fair value		
(i) On trading portfolio		
Investments	(6.12)	13.47
Derivatives	218.39	168.12
Others	-	-
(ii) On financial instruments designated at fair value	-	_
(B) Others	~	~
Total Net gain/(loss) on fair value changes (C)	212.27	(181.60)
Fair Value changes:		
Realised	212.27	181.84
Unrealised	212.21	(0.24)
Total	212.27	(181.60)
Note 26: Changes in Inventories		_
Opening stocks:		
Stock in trade	43.29	83.43
Closing stocks:		
Stock in trade	32.75	43.29
1		
Total	10.54	40.13
Note 27: Employee benefit expenses		
Salaries and Wages	12.48	15.28
Director Remuneration	18.00	18.00
Contribution to Provident Fund and other funds	0.62	0.72
Staff Welfare Expenses	0.36	0.24
Total	31.45	34.25
Note 20. Other expenses	·	
Note 28: Other expenses Advertisement and Publicity	0.86	0.59
Auditors remuneration (Refer Note no. 30)	3.30	3.38
Bank charges	0.01	0.00
Communication expenses	0.23	0.31
Demat charges	0.12	0.07
GST Expenses	27.48	5.13
General expenses	1.91	8.09
Insurance	0.11	0.13
Legal and professional charges	8.89	9.58
Printing & Stationery	0.21	0.02
Provision for Standard assets	1.15	0.06
Donation Determined Torons	1.75	6.27
Rates and Taxes Share Trading Expenses & STT	3.53 169.54	6.27 11.07
Travelling and Conveyance	109.3 4 5.54	11.07 4.28
Total	224.64	49.00
1000	221.01	19.00

Note 29:	Earning per equity share		2022-2023	2021-2022
	Net profit / (loss) after tax	Rs.	185.66	(283.26)
	Weighted average number of shares used in computing basic earnings per share	Numbers	19635000	19635000
	Effect of potential equity shares on allotment of shares on conversion of warants	Numbers	0	0
	Weighted average number of shares used in computing basic earnings per share	Numbers	19635000	19635000
	Basic earnings per share	Rs.	0.95	(1.44)
	Diluted earnings per share	Rs.	0.95	(1.44)
Note 30:	Payment to auditors(Including Goods & Service Tax)			(Rs. in Lacs)
			2022-2023	2021-2022
	Statutory audit fees		2.00	2.00
	Tax audit fees		0.35	0.35
	Income tax matter & ITR		0.35	0.35
	Certification work		0.60	0.68
		_	3.30	3.38

Note 31: Contingent liabilities, commitments & Contingent Assets(to the extent not provided for)

Contingent Liabilities:

There is no contingent liability not acknowledged as debt.

Contingent Assets:

The Company's Trade Receivables include amount of Rs. 228.75 Lakhs. which is outstanding for substantial period of time, Company has received balance confirmations from the parties, therefore management is of the opinion that no provision is required for possible loss on such trade receivables.

- Note 32: The management is of view that as per Ind AS 36, no impairment loss is required to be recognised, as the present values of assets are higher than the carrying amount of such assets.
- Note 33: The Company has granted Interest free loans to its subsidiary company.

Note 34: Employee benefits expense

The Company has adopted Indian Accounting Standard (Ind AS) - 19 on Employee Benefit as under

(a) Defined contribution plan

The Company makes contributions, determined as a specified percentage of employee salaries, in respect of qualifying employees towards Provident Fund, which is a defined contribution plan. The Company has no obligations other than to make the specified contributions. The contributions are charged to the Statement of Profit and Loss as they accrue.

Contribution to defined contribution plan recognised, charged off for the year, are as under:		
2022-20	2021-2022	
Employer's contribution to provident fund 2.2	26 2.23	

(b) Defined benefit plan:

I)

Leave Encashment: During the year 2022-23, the amount paid to employees as leave encashment is Rs. NIL Gratuity:

The employee's gratuity scheme is non-fund based. The present value of obligation is determined based on actuarial valuation using the Projected Unit Credit Method, which recognizes each period of service as giving rise to additional unit of employee benefit entitlement and measures each unit separately to build up the final obligation.

)	Reconciliation of defined benefit obligation		(Rs. in Lacs)
		2022-2023	2021-2022
	Defined Benefit obligation at	2.23	2.71
	Current service cost	0.28	0.28
	Interest cost	0.15	0.18
	Benefits paid	~	-
	Components of Actuarial (gains)/losses on obligations	-	-
	- due to demographic assumptions	~	-
	- due to financial assumptions	(0.09)	(0.03)
	- due to experience adjustments	(0.32)	(0.91)
	Past service cost	-	-
	Defined Benefit obligation at year end	2.26	2.23

Notes to the financial statements for the year ended 31st March 2023

II) Net liability / (asset) recognised in the balance sheet

Present value of defined benefit obligation

2.26

Eair value of plan assets

(Rs. in Lacs)
2022-2023
2021-2022
2.23

Present value of defined benefit obligation	2.26	2.23
Fair value of plan assets		~
Net liability / (asset)	2.26	2.23
Less: Unrecognised past service cost		-
Liability / (asset) recognised in the balance sheet	2.26	2.23
Of which short term defined benefit obligation at end of the year	0.07	0.06
,		

III) Expenses recognized during the year (Rs. in Lacs)
2022-2023 2021-2022

Current service cost	0.28	0.28
Interest cost	0.15	0.18
Defined benefit cost included in Statement of profit and loss	0.43	0.47
Remeasurements of the net defined benefit plans-Actuarial		
(gains)/losses on obligations	(0.40)	(0.95)
Defined benefit cost included in Other Comprehensive Income	(0.40)	(0.95)
Total defined benefit recognized in Statement of profit & loss and		
Other Comprehensive Income	0.03	(0.48)

IV)	Actuarial assumptions	2022-2023	2021-2022
,	Salary growth rate	7.50%	7.50%
	Discount rate	7.44%	7.00%
	Withdrawal rate Up to 25 years 25 to 35 years 35 to 45 years 45 to 55 years 55 years & above	10.00% 6.00% 4.00% 2.00%	10.00% 6.00% 4.00% 2.00%
	33 years & above	1.00% IALM 2012-14	1.00% IALM 2012-14
	Mortality Rate	(Ult.)	(Ult.)

V) Sensitivity analysis for gratuity liability

The following table summarizes the impact in percentage terms on the reported defined benefit obligation at the end of the reporting period arising on account of an increase or decrease in the reported assumption by 50 basis points.

_ 1 01 0		1 /	1	
Particulars	31 March	2023	31 March 2022	
	Increase	Decrease	Increase	Decrease
Discount rate (50 bps movement)	-4.12%	4.39%	-4.52%	4.84%
Rate of increase in salaries (50bps movement)	4.36%	-4.14%	4.79%	-4.52%

The above Sensitivity analysis is performed by varying a single parameter while keeping all the other parameters unchanged. Sensitivity analysis fails to focus on the interrelationship between underlying parameters. Hence, the results may vary if two or more variables are changed simultaneously. The method used does not indicate anything about the likelihood of change in any parameter and the extent of the change if any.

Note 35: Related Party Disclosures:

I) Names of related parties and description of relationships

a) Key Managerial Personnel (KMP)

Suresh Gaggar Chairman

Ramakant Gaggar Managing Director Navratan Gaggar ExecutiveDirector

Kumkum Shah Company Secretary (Resigned on 10th October, 2022) Company Secretary (Appointed on 11th October, 2022) Shipra Rathi

Sanjay Ravindra Raut **CFO**

b) Other Directors

Sandhya Lotlikar Independent Director Vishnu Kant Bhangadia Independent Director Shyam Taaparia Independent Director

c) Holding / Subsidiary Company

Sukartik Clothing Private Limited Subsidiary Company

d) Other related parties with whom transactions have taken place during the year

Alaukik Mines & Power Private Limited Entity controlled by Director Minex Explore Pvt. Ltd. Entity controlled by Director

Anandmangal Fintrade Limited Entity controlled by Director's relative

II) Transactions during the year and balances outstanding as at year end with the related parties are as follows:

		(Rs. in Lacs)
Particulars	Volume of	Transactions
	2022-2023	2021-2022
LOAN TAKEN / (REPAYMENTS MADE)	•	
Suresh Gaggar	560.80	47.00
ouredir ouggar	(408.80)	(25.00)
Alaukik Mines & Power Private Limited	59.00	20.00
Thatrix Willes & Tower Trivate Emilieu	(79.00)	-
Minex Explore Private Limited	45.00	203.00
mica Explore i fivate Emitted	(34.00)	(18.00)
Sarika Gaggar	-	-
	1.40	-
PURCHASE		
Minex Explore Private Limited	646.25	~
White Explore I fivate Elimeed		-
Ramakant Gaggar	0.18	
Kaniakant Gaggai		-
SALE		
Minex Explore Private Limited	646.25	-
White Explore I fivate Elimeed		-
Ramakant Gaggar	0.18	-
ω		
Remuneration to KMP		
Salary to Director	18.00	18.00
Salary to CFO	4.74	5.08
Salary to Company secretary	1.94	1.80
, 1 / /		

Notes to the financial statements for the year ended 31st March 2023

III) Outstanding balances with related parties in ordinary course of business:

Name of Related Party	Nature of balance	As at 31.03.2023	As at 31.03.2022
Sarika Gaggar	Borrowings	-	1.40
Suresh Gaggar	Borrowings	292.00	140.00
Alaukik Mines & Power Private Lir	n Borrowings	-	20.00
Sukartik Clothing Private Limited	Loans Given	357.51	357.51
Minex Explore Private Limited	Borrowings	256.88	245.88
Ramakant Gaggar	Borrowings	1.00	-
CFO	Remuneration	-	-
Company Secretary	Remuneration	-	-

Compensation of Key management personnel	31.03.2023	31.03.2022
Short-term benefits	24.68	24.88
Post employment benefits*	-	-

^{*} Remuneration does not include gratuity as employee wise break up is not available.

Note:

- 1) Related party relationship is identified by the Company and relied upon by the auditors.
- 2) Figure in the brackets pertains to previous year.

Note 36: Capital Management

The Company is cash surplus and has only equity capital. The Company operates as an Investment Company and is registered as as Non-Banking Financial Company - Investments Company with Reserve Bank Of India. The Company has to maintain the minimum net-worth as prescribed by SEBI and RBI. The net-worth is monitored by Company on half yearly basis.

The Company manages its capital so as to safeguard its ability to continue as a going concern and to optimise returns to shareholders through the optimisation of the debt and equity balanceThe management and the Board of Directors monitors the return on capital to shareholders.

Particulars	As at 31.03.2023	As at 31.03.2022
Net Debt *	540	363
Total Equity	1,964	1,964
Net debt to equity ratio	0.27	0.18

^{*} Net debt includes borrowings other than debt securities + interest accrued - cash and cash equivalents - bank balances other than cash and cash equivalents.

No changes were made in the objectives, policies and processes of capital management during the year.

Note 37: Financial Instruments

A. Financial assets and Liabilities

The carrying amounts and fair values of financial instruments by category are as follows:

Particulars	Note	As at 31.03.2023	As at 31.03.2022
Financial assets measured at fair value			
Investments measured at :			
(i) Fair value through other comprehensive Income	Note 8	-	-
(ii) Fair value through profit and loss	Note 8		-
Financial assets measured at amortised cost			
Cash and cash equivalents	Note 4	8.81	8.55
Bank balances other than cash & cash equivalents above	Note 5	2.78	38.18
Trade receivables	Note 6	228.76	228.88
Loans	Note 7	1,047.77	757.24
Investments	Note 8	1,174.63	1,174.63
Other Financial assets	Note 9	1.09	1.97
TOTAL		2,463.84	2,209.45

Notes to the financial statements for the year ended 31st March 2023

Particulars	Note	As at 31.03.2023	As at 31.03.2022
Financial Liabilities measured at amortised cost			
Trade Payables	Note 16	6.61	5.74
Borrowings(other than debt securities)	Note 17	550.84	408.28
Other financial liabilities	Note 18	0.64	2.06
TOTAL		558.08	416.09

B. Fair values hierarchy

Financial assets and financial liabilities are measured at fair value in the financial statements and are grouped into three levels of a fair value hierarchy. The three levels are defined based on the observability of significant inputs to the measurement, as follows::

- Level 1: Quoted prices (unadjusted) for identical instruments in an active market;
- Level 2: Directly (i.e. as prices) or indirectly (i.e. derived from prices) observable market inputs, other than Level 1 inputs; and
- Level 3: Inputs which are not based on observable market data (unobservable inputs).

B.1 Financial assets and liabilities measured at fair value - recurring fair value measurements

As at March 31, 2023	Level 1	Level 2	Level 3	Total
Assets				
Investments at fair value through profit and loss (refer Note 8)	,	-	-	
As at March 31, 2022	Level 1	Level 2	Level 3	Total
Assets				

Valuation

The fair values of the financial assets and liabilities (other than above) are defined as the price that would be received to sell an asset or paid to transfer a liability in an orderly transaction between market participants at the measurement date. Methods and assumptions used to estimate the fair values are consistent.

Financial assets and liabilities measured at fair value as at Balance Sheet date:

- (i) Short-term financial assets and liabilities are stated at carrying value which is approximately equal to their fair value.
- (ii) Management uses its best judgement in estimating the fair value of its financial instruments. However, there are inherent limitations in any estimation technique. Therefore, for substantially all financial instruments (other than above), the fair value estimates presented above are not necessarily indicative of the amounts that the Company could have realised or paid in sale transactions as of respective dates. As such, fair value of financial instruments subsequent to the reporting dates may be different from the amounts reported at each reporting date.

C. Financial Risk Management Framework

The Company's business activities are exposed to a variety of financial risks, namely market risk, liquidity risk, interest rate risk and credit risk. The Company's management and the Board of Directors has the overall responsibility for establishing and governing the Company's risk management framework. The Board of Directors which is responsible for developing and monitoring the Company's risk management policies. The Company's risk management policies are established to identify and analyse the risks faced by the Company, to set and monitor appropriate risk limits and controls, periodically review the changes in market conditions and reflect the changes in the policy accordingly. The key risks and mitigating actions are also placed before the Audit Committee of the Company.

i) Credit Risk

Credit risk is the risk of financial loss to the Company if a customer or counter-party fails to meet its contractual obligations. Financial instruments that are subject to credit risk principally consist of trade receivables, investments, loans, cash and cash equivalents, other balances with banks and other financial assets. None of the financial instruments of the Company result in material credit risk.

Credit risk with respect to trade receivables are limited, due to the Company has a policy of dealing only with credit worthy counter parties and obtaining sufficient collateral, where appropriate as a means of mitigating the risk of financial loss from defaults. All trade receivables are reviewed and assessed for default on a quarterly basis. Our historical experience of collecting receivables is that credit risk is low. Hence, trade receivables are considered to be a single class of financial assets.

Credit risk on cash and cash equivalents, other bank balances with bank is limited as the Company generally invest in deposits with banks.

The Company's maximum exposure to credit risk as at 31st March, 2023 and 2022 is the carrying value of each class of financial assets.

Notes to the financial statements for the year ended 31st March 2023

ii) Liquidity risk

The Company's principal sources of liquidity are cash and cash equivalents' and cash flows generated from operations. The Company believes that its working capital is sufficient to meet the financial liability. The company has no borrowings. The Company has invested its surplus funds in fixed deposits with banks, thereby ensuring safety of capital and availability of liquidity as and when required. Hence, the Company carries a negligible liquidity risk.

The Company maintained a cautious liquidity strategy, with a positive cash balance throughout the year ended 31st March, 2023 and 31st March, 2022. Cash flow from operating activities provides the funds to service the financial liabilities on a day-to-day basis. The Company invests its surplus funds in bank fixed deposit which carry no or low market risk.

Maturities of financial assets and liabilities

The tables below analyse the Group financial assets and liabilities into relevant maturity groupings based on their contractual maturities.

Particulars Carring Value 0-1 years 1-3 years above 3 years Cash and cash equivalents 8.81 8.81	a. Financial Assets		31.03.2023		(Amount in Rs.)
Cash and cash equivalents 8.81 8.81 - - Bank balances other than cash and cash equivalents above 2.78 2.78 - - Trade receivables 228.76 228.76 - - Loans 1,047.77 1,047.77 - - Investments 1,174.63 1,174.63 - - Other Financial assets 1,09 1,09 - - Total 2,463.84 2,463.84 - - Particulars Carring Value 0-1 years 1-3 years above 3 years Cash and cash equivalents 8.55 8.55 - - - Bank balances other than cash and cash equivalents above 38.18 38.18 - <th>in indicat / assets</th> <th></th> <th>31.03.2023</th> <th></th> <th></th>	in indicat / assets		31.03.2023		
Bank balances other than cash and cash equivalents above 2.78 2.78 - - Trade receivables 228.76 228.76 - - Loans 1,047.77 1,047.77 - - Investments 1,174.63 1,174.63 - - Other Financial assets 1,09 1,09 - - Total 2,463.84 2,463.84 - - Particulars Carring Value 0-1 years 1-3 years above 3 years Cash and cash equivalents 8.55 8.55 - - Bank balances other than cash and cash equivalents above 38.18 38.18 - - Trade receivables 228.88 28.88 - - Trade receivables 228.88 28.88 - - Iowestments 1,174.63 1,174.63 - - Other Financial sasets 1,97 1,97 - - Total 2,209.45 2,209.45 - -		Carring Value	•	1-3 years	above 3 years
cash equivalents above 2.78 2.876 - - Trade receivables 228.76 228.76 - - Loans 1,047.77 1,047.77 - - Investments 1,174.63 1,174.63 - - Other Financial assets 1.09 1.09 - - Total 2,463.84 2,463.84 - - Particulars Carring Value 0-1 years 1-3 years above 3 years Cash and cash equivalents 8.55 8.55 - - - Bank balances other than cash and cash equivalents above 38.18 38.18 -	Cash and cash equivalents	8.81	8.81	-	
Trade receivables	Bank balances other than cash and				
Loans	cash equivalents above	2.78	2.78	-	-
Investments	Trade receivables	228.76	228.76	-	-
Other Financial assets 1.09 1.09 - - Total 2,463.84 2,463.84 - - Particulars Carring Value 0-1 years 1-3 years above 3 years Cash and cash equivalents 8.55 8.55 - - Bank balances other than cash and cash equivalents above 38.18 38.18 - - Trade receivables 228.88 228.88 - - - Loans 757.24 757.24 - - - Investments 1,174.63 1,174.63 - - - - Other Financial assets 1.97 1.97 -	Loans	1,047.77	1,047.77	-	-
Total 2,463.84 2,463.84 - -	Investments	1,174.63	1,174.63	-	-
Particulars	Other Financial assets	1.09	1.09	-	-
Particulars Carring Value 0-1 years 1-3 years above 3 years Cash and cash equivalents 8.55 8.55 - - Bank balances other than cash and cash equivalents above 38.18 38.18 - - Trade receivables 228.88 228.88 - - - Loans 757.24 757.24 - - - Investments 1,174.63 1,174.63 - - - - Other Financial assets 1,97 1,97 - </td <td>Total</td> <td>2,463.84</td> <td>2,463.84</td> <td>,</td> <td>-</td>	Total	2,463.84	2,463.84	,	-
Cash and cash equivalents 8.55 8.55 - - Bank balances other than cash and cash equivalents above 38.18 38.18 - - Trade receivables 228.88 228.88 - - Loans 757.24 757.24 - - Investments 1,174.63 1,174.63 - - - Other Financial assets 1.97 1.97 -<			31.03.2022		_
Cash and cash equivalents 8.55 8.55 - - Bank balances other than cash and cash equivalents above 38.18 38.18 - - Trade receivables 228.88 228.88 - - Loans 757.24 757.24 - - Investments 1,174.63 1,174.63 - - Other Financial assets 1.97 1.97 - - Total 2,209.45 2,209.45 - - - Particulars Carring Value 0-1 years 1-3 years above 3 years Borrowings 550.84 550.84 - - Trade payables 6.61 6.61 - - Other financial liabilities 0.64 0.64 - - Particulars Carring Value 0-1 years 1-3 years above 3 years Borrowings 408.28 408.28 - - Trade payables 5.74 5.74 - - Other financial liabilities 2.06 2.06 - - <td>Particulars</td> <td>Carring Value</td> <td>0-1 years</td> <td>1-3 years</td> <td>above 3 years</td>	Particulars	Carring Value	0-1 years	1-3 years	above 3 years
cash equivalents above 38.18 38.18 - - Trade receivables 228.88 228.88 - - Loans 757.24 757.24 - - Investments 1,174.63 1,174.63 - - Other Financial assets 1.97 1.97 - - Total 2,209.45 2,209.45 - - b. Financial Liabilities 31.03.2023 - - Particulars Carring Value 0-1 years 1-3 years above 3 years Borrowings 550.84 550.84 - - Trade payables 6.61 6.61 - - Other financial liabilities 0.64 0.64 - - Total 558.08 558.08 - - Particulars Carring Value 0-1 years 1-3 years above 3 years Borrowings 408.28 408.28 - - Trade payables 5.74 5.74 <	Cash and cash equivalents	_	8.55	-	
Trade receivables 228.88 228.88 - - Loans 757.24 757.24 - - Investments 1,174.63 1,174.63 - - Other Financial assets 1.97 1.97 - - Total 2,209.45 2,209.45 - - Particulars Carring Value 0-1 years 1-3 years above 3 years Borrowings 550.84 550.84 - - Trade payables 6.61 6.61 - - Other financial liabilities 0.64 0.64 - - Total 558.08 558.08 - - Particulars Carring Value 0-1 years 1-3 years above 3 years Borrowings 408.28 408.28 - - Trade payables 5.74 5.74 - - Other financial liabilities 2.06 2.06 - -	Bank balances other than cash and				
Loans 757.24 757.24 - -	cash equivalents above	38.18	38.18	_	,
Investments	Trade receivables	228.88	228.88	-	,
Other Financial assets 1.97 1.97 - - Total 2,209.45 2,209.45 - - b. Financial Liabilities Garring Value 0-1 years 1-3 years above 3 years Borrowings 550.84 550.84 - <td>Loans</td> <td>757.24</td> <td>757.24</td> <td>-</td> <td>,</td>	Loans	757.24	757.24	-	,
Total 2,209.45 2,209.45 - - b. Financial Liabilities 31.03.2023 1-3 years above 3 years Particulars Carring Value 0-1 years 1-3 years above 3 years Borrowings 6.61 6.61 -	Investments	1,174.63	1,174.63	-	-
b. Financial Liabilities Carring Value 0-1 years 1-3 years above 3 years	Other Financial assets	1.97	1.97	-	-
Particulars Carring Value 0-1 years 1-3 years above 3 years Borrowings 550.84 550.84 - - Trade payables 6.61 6.61 - - Other financial liabilities 0.64 0.64 - - - Total 558.08 558.08 - - - 31.03.2022 Particulars Carring Value 0-1 years 1-3 years above 3 years Borrowings 408.28 408.28 - - Trade payables 5.74 5.74 - - Other financial liabilities 2.06 2.06 - -	Total	2,209.45	2,209.45		-
Particulars Carring Value 0-1 years 1-3 years above 3 years Borrowings 550.84 550.84 - - Trade payables 6.61 6.61 - - Other financial liabilities 0.64 0.64 - - Total 558.08 558.08 - - Particulars Carring Value 0-1 years 1-3 years above 3 years Borrowings 408.28 408.28 - - Trade payables 5.74 5.74 - - Other financial liabilities 2.06 2.06 - -	b. Financial Liabilities				(Amount in Rs.)
Borrowings 550.84 550.84 - - Trade payables 6.61 6.61 - - Other financial liabilities 0.64 0.64 - - Total 558.08 558.08 - - 31.03.2022 Particulars Carring Value 0-1 years 1-3 years above 3 years Borrowings 408.28 408.28 - - Trade payables 5.74 5.74 - - Other financial liabilities 2.06 2.06 - -			31.03.2023		
Trade payables 6.61 6.61 - - Other financial liabilities 0.64 0.64 - - Total 558.08 558.08 - - 31.03.2022 Particulars Carring Value 0-1 years 1-3 years above 3 years Borrowings 408.28 408.28 - - Trade payables 5.74 5.74 - - Other financial liabilities 2.06 2.06 - -	Particulars	Carring Value	0-1 years	1-3 years	above 3 years
Other financial liabilities 0.64 0.64 - - Total 558.08 558.08 - - 31.03.2022 Particulars Carring Value 0-1 years 1-3 years above 3 years Borrowings 408.28 408.28 - - Trade payables 5.74 5.74 - - Other financial liabilities 2.06 2.06 - -	Borrowings	550.84	550.84	-	,
Total 558.08 558.08 - - 31.03.2022 Particulars Carring Value 0-1 years 1-3 years above 3 years Borrowings 408.28 408.28 - - Trade payables 5.74 5.74 - - Other financial liabilities 2.06 2.06 - -		6.61	6.61	-	,
Particulars Carring Value 0-1 years 1-3 years above 3 years Borrowings 408.28 408.28 Trade payables 5.74 5.74 Other financial liabilities 2.06 2.06	Other financial liabilities	0.64	0.64	-	,
ParticularsCarring Value0-1 years1-3 yearsabove 3 yearsBorrowings408.28408.28Trade payables5.745.74-Other financial liabilities2.062.06-	Total	558.08	558.08	-	-
ParticularsCarring Value0-1 years1-3 yearsabove 3 yearsBorrowings408.28408.28Trade payables5.745.74-Other financial liabilities2.062.06-			31.03.2022		
Borrowings 408.28 408.28 Trade payables 5.74 5.74 Other financial liabilities 2.06 2.06	Particulars	Carring Value		1-3 years	ahove 3 years
Trade payables 5.74 5.74 • Other financial liabilities 2.06 2.06 • •		=	•	1 5 years	above 5 years
Other financial liabilities 2.06 2.06	O .				
·	± ,	·	·	_	_
	Total	416.09	416.09		-

iii) Market Risk

Market risk is the risk that the changes in market prices such as interest rates and equity prices will affect the Company's income or the value of its holdings of financial instruments. The objective of market risk management is to manage and control market risk exposures within acceptable parameters, while optimising the return.

a) Interest rate risk

Interest rate risk is measured by using the cash flow sensitivity for changes in variable interest rates. Any movement in the reference rates could have an impact on the Company's cash flows as well as costs. The Company is subject to variable interest rates on some of its interest bearing liabilities. The Company's interest rate exposure is mainly related to borrowing obligations. The Company has no borrowings and hence the Interest rate risk is negligible.

Notes to the financial statements for the year ended 31st March 2023

b) Price risk

The Company's exposure to price risk arises from investments held and classified in the balance sheet either as fair value through other comprehensive income or at fair value through profit and loss. To manage the price risk arising from investments, the Company diversifies its portfolio of assets.

To manage its price risk arising from investments in equity securities, the Company diversifies its protfolio across capitalisation sectors with large cap bias and active monitoring of the portfolio using effective strategic tools. Diversification of the portfolio is as per the Investment policy of the Company.

Note 38: As the Company has no activities other than those of an investment company, the segment reporting under Indian Accounting Standard Ind AS 108 - 'Operating Segments' is not applicable. The Company does not have any reportable geographical segment.

Note 39: No amount is due to Micro, Small or Medium Enterprises.

Note 40: Previous year's figures have been re-grouped/re-classified, wherever necessary, to make them comparable with the current year's figures.

Note 41: The Company has neither paid nor provided interest on its borrowings during the financial year.

Note 42: The Company has granted interest free unsecured Inter-Corporate loan of Rs. 1,22,00,000/-.

Some of the balances of Trade Receivables, Deposits, Loans and Advances, Advance received from customers and Trade payable Note 43: are subject to confirmation from the respective parties and consequential reconciliation/adjustment.

Note 44: Ratios as per the Schedule III requirements:

	31.03.2023	31.03.2022
Liqudity coverage ratio (LCR)		
Current assets	273.10	318.91
Current liabilities	6.61	5.74
LIQUIDITY RATIO	41.31	55.53

Note 45: Following are the additional disclosures required as per Schedule III to the Companies Act, 2013 vide Notification dated March 24, 2021:

a. <u>Title deeds of Immovable Property</u>

Title deeds of immovable properties in the case of land are held in the name of the Company.

b. Fair valuation of Investment property

The company has not classified any property as Investment property, hence fair valuation of Investment property by a registered valuer as defined under Rule 2 of Companies (Registered Valuers and Valuation) Rules, 2017 does not arise

c. Revaluation of Property, Plant and Equipment and Right -of- Use Assets

The Company has not revalued any of its Property, Plant and Equipment (including Right-of-Use Assets) during the current reporting period and also reporting period and also for previous year's reporting period.

d. Loans or advances to specified persons

	Amount of loan or	% to the total Loans
	advance in the nature	and Advances in the
Type of borrower	of loan outstanding	nature of loans
		0.1.70-1
Related Parties	357.51	34.12%

e. Details of Benami Property held:

There are no proceedings which have been initiated or pending against the Company for holding any benami property under the Benami Transactions (Prohibition) Act, 1988 and rules made thereunder.

f. Willful Defaulter:

The Company has not been declared as Willful Defaulter by any Bank or Financial Institution or other Lender.

g. Relationship with Struck off Companies :

During the year, the Company does not have any transactions with the companies struck off under section 248 of Companies Act, 2013 or section 560 of Companies Act, 1956.

h. Borrowings secured against current assets

The Company does not have any borrowings from banks or financial institutions on the basis of security of

i. Registration of Charges or Satisfaction with Registrar of Companies (ROC)

There are no charges against the companies which are yet to be registered or satisfaction yet to be registered

j. Compliance with number of layers of companies

The Company has complied with the number of layers prescribed under clause (87) of section 2 of the Act read

k. Utilisation of Borrowed funds and share premium:

No funds (which are material either individually or in the aggregate) have been advanced or loaned or invested

No funds (which are material either individually or in the aggregate) have been received by the Company from

l. Undisclosed Income

The Company does not have any transactions not recorded in the books of accounts that has been surrendered

m. Details of Crypto Currency Or Virtual Currency

The Company has not traded or invested in Crypto Currency or Virtual Currency during the financial year,

n. Corporate Social Responsibility Activities

The Company is not required to comply with the provisions of Section 135 of the Companies Act, 2013

Note 46: Aging Schedule of Receivables

As at 31st March,2023 (Rs. in Lacs)

	Outstanding for following periods #					
	Less than 6	6 months to 1			More than 3	
Particulars	months	year	1-2 years	2-3 years	years	Total
(i)Undisputed Trade Receivable-						
Consider Good	-	-	-	-	228.76	228.76
(ii)Undisputed Trade Receivables –						
which have significant increase in						
credit risk	-	-	-	-	-	-
(iii) Undisputed Trade Receivables –						
credit impaired	-	-	-	-	-	-
(iv) Disputed Trade						
Receivables–considered good	-	-	-	-	-	-
(v) Disputed Trade Receivables –						
which have significant increase in						
credit risk	-	-	-	-	-	-
(vi) Disputed Trade Receivables –						
credit impaired	-	-	-	-	-	-
TOTAL	-	-	-	-	228.76	228.76

As at 31st March,2022 (Rs. in Lacs)

	Outstanding for following periods #					
	Less than 6	6 months to 1			More than 3	
Particulars	months	year	1-2 years	2-3 years	years	Total
(i)Undisputed Trade Receivable-						
Consider Good	0.12	-	-	-	228.76	228.88
(ii)Undisputed Trade Receivables –						
which have significant increase in						
credit risk	=	-	-	-	-	-
(iii) Undisputed Trade Receivables –						
credit impaired	=	=	-	-	=	-
(iv) Disputed Trade						
Receivables-considered good	=	=	-	-	=	-
(v) Disputed Trade Receivables –						
which have significant increase in						
credit risk	-	-	-	-	=	-
(vi) Disputed Trade Receivables –						
credit impaired	=	-	-	-	=	-
TOTAL	0.12	-	-	-	228.76	228.88

[#] Outstanding for following periods from the date of transaction

Note 47: <u>Trade Payables Aging Schedule</u>

As at 31st March,2023 (Rs. in Lacs)

		Outstanding for following periods #				
	Less than 1			More than 3		
Particulars	year	1-2 years	2-3 years	years	Total	
(i)MSME	-	-	-	-		
(ii)Others	5.11	-	1.50	-	6.61	
(iii)Disputed Dues- MSME	-	-	-	-	-	
(iv) Disputed Dues- Others	-	-	-	-	-	
TOTAL	5.11	-	1.50	-	6.61	

As at 31st March,2022 (Rs. in Lacs)

		Outstanding for following periods #				
	Less than 1	Less than 1 More than 3				
Particulars	year	1-2 years	2-3 years	years	Total	
(i)MSME	-	1	-	-	-	
(ii)Others	4.24	-	1.50	-	5.74	
(iii)Disputed Dues- MSME	-	-	-	-	-	
(iv) Disputed Dues- Others	-		-	-	-	
TOTAL	4.24	-	1.50	-	5.74	

[#] Outstanding for following periods from the date of transaction

Note 48: Disclosures required by regulation 34(3) of the SEBI (Listing Obligations and Disclosure Requirements) Regulations, 2015

Amount of loans / advances in nature	of loans outstanding during 2022-20	(Rs. in Lacs)
		Direct Investment

					Direct investment
			Maximum		in
		Outstanding	amount	Investment in	shares of
		as at March 31,	outstanding	shares	subsidiaries
Name of the Party	Relationship	2023	during the year	of the Company	of the Company
Sukartik Clothing Private Limited	Subsidiary	357.51	357.51	542.00	-

Amount of loans / advances in nature of loans outstanding during 2021-2022

(Rs. in Lacs)

					Direct Investment
			Maximum		in
		Outstanding	amount	Investment in	shares of
		as at	outstanding	shares	subsidiaries
Name of the Party	Relationship	March 31, 2023	during the year	of the Company	of the Company
Sukartik Clothing Private Limited	Subsidiary	357.51	357.51	542.00	-

Note 49: Other Disclosure

Disclosure of details as required in terms of paragraph 13 of Non-Systemically important Non-Banking Financial Non-Deposit Accepting or Holding) Companies Prudential Norms (Reserve Bank) Directions 2016 is as per

For B M Gattani & Co For and on behalf of the board

Chartered Accountants

Firm Registration No.: 113536W Suresh Gaggar Ramakant Gaggar Vishnu Kant Bhangadia

Director Managing Director Director

DIN: 00599561 DIN: 01019838 DIN: 02405217

Balmukund N Gattani

Proprietor

Membership No. 047066 Sanjay Raut Shipra Rathi
Chief Financial Officer Company Secretary

Place: Mumbai Date: 30/05/2023 Disclosures of details as required in terms of Paragraph 13 of Non-Systemically Important Non-Banking Companies Prudential Financial (Non-Deposit Accepting or Holding) Norms (Reserve Bank) Directions, 2015

Particulars Rs. in Lacs

Liabilities side :

(1) Loans and advances availed by the non-banking financial company inclusive of interest accrued thereon but not paid:

		Amount	Amount
Particulars	О	utstanding	Overdue
a) Debentures : Secured		~	1
: Unsecured		*	1
(other than falling within the meaning of public deposits*)		· ·	,
(b) Deferred Credits		· ·	2
(c) Term Loans		~	1
(d) Inter-Corporate loans and borrowing		550.84	^
(e) Commercial Paper		-	Λ.
(f) Other Loans (specify nature)		×	-

Asset side:

(2) Break-up of Loans and Advances including bills receivables [other than those included in (4) below]:

	Amount
Particulars	Outstanding
(a) Secured	
(b) Unsecured	1,047.77

(3) Break up of Leased Assets and stock on hire and other assets counting towards AFC activities

Particulars	Amount Outstanding
	Outstanding
(i) Lease assets incluidng lease rentals under sundry debtors:	
(a) Financial lease	-
(b) Operating lease	2
(ii) Stock on hire inleuding hire charges under sundry debtors:	
(a) Assets on hire	-
(b) Repossessed Assets	-
(iii) Other loans counting towards AFC activities	
(a) Loans where assets have been reposessed	2
(b) Loans other than (a) above	-

(4) Break-up of Investments:

	Amount
Particulars	Outstanding
Current Investments:	
1. Quoted :	
(i) Shares: (a) Equity	-
(b) Preference	-
(ii) Debentures and Bonds	-
(iii) Units of mutual funds	-
(iv) Government Securities	-
(v) Others (please specify)	-
2. Unquoted :	
(i) Shares: (a) Equity	-
(b) Preference	-
(ii) Debentures and Bonds	-
(iii) Units of mutual funds	-
(iv) Government Securities	-
(v) Others (please specify)	-
Long Term Investments:	
1. Quoted :	
(i) Shares: (a) Equity	2
(b) Preference	-
(ii) Debentures and Bonds	-
(iii) Units of mutual funds	
(iv) Government Securities	
(v) Others (please specify)	
2. Unquoted :	
(i) Shares: (a) Equity	1,171.36
(b) Preference	
(ii) Debentures and Bonds	
(iii) Units of mutual funds	
(iv) Government Securities	
(v) Others (Share application money , NSC and Silver bar)	3.28

(5) Borrower group-wise classification of assets financed as in (2) and (3) above :

	Amo	ount net of Provisions		
Category	Secured	Unsecured Total		
1. Related Parties**				
(a) Subsidiaries	-	357.51	357.51	
(b) Companies in the same group	-	~	~	
(c) Other related parties	~	-	~	
2. Other than related parties	~	690.25	690.25	
Total	-	1,047.77	1,047.77	

Investor group-wise classification of all investments (current and long term) in shares and securities (both quoted and (6) unquoted)

	Amount net	of Provisions
	Market	
	Value/	
	Break up or	Book Value
	fair	(Net of
Category	value or NAV	Provisions)
1. Related Parties**		
(a) Subsidiaries	542.00	542.00
(b) Companies in the same group	47.00	47.00
(c) Other related parties	-	-
2. Other than related parties	585.63	585.63
Total	1,174.63	1,174.63

(7) Other information

Particulars	Amount
(i) Gross Non-Performing Assets	
(a) Related parties	
(b) Other than related parties	-
(ii) Net Non-Performing Assets	
(a) Related parties	-
(b) Other than related parties	-
(iii) Assets acquired in satisfaction of debt	-

INDEPENDENT AUDITOR'S REPORT

To

The Board of Directors of Garnet International Limited

Report on the audit of the Consolidated Financial Results

Opinion

We have audited the accompanying Statement of Consolidated Financial results of Garnet International Limited ("Holding Company") and its subsidiaries (the Holding Company and its subsidiaries together referred to as the Group") for the year ended 31st March, 2023 together with notes thereon ("the Statement"), being submitted by the Holding Company pursuant to the requirement of Regulation 33 of the SEBI (Listing Obligations and Disclosure Requirements) Regulations, 2015, as amended (the "Listing Regulations").

In our opinion and to the best of our information and according to the explanations given to us, the Statement:

- i. includes the result of one subsidiary: Sukartik Clothing Private Limited
- ii. is presented in accordance with the requirements of the Listing Regulations in this regard; and
- iii. gives a true and fair view, in conformity with the recognition and measurement principles laid down in the applicable Indian Accounting Standards ("Ind AS"), prescribed under Section 133 of the Companies Act, 2013 ("the Act"), read with relevant rules issued there under and other accounting principles generally accepted in India, of the consolidated net loss and other comprehensive loss and other financial information of the Company for year ended March 31, 2023.

Basis for Qualified Opinion

- 1. As mentioned in Note No. 40 to the Statement, the Holding Company has granted interest free unsecured loan to its subsidiary company (parties covered under section 186 of the Companies Act, 2013), which is in non-compliance of provisions of Section 186(7) of the Act.
- 2. As mentioned in Note No. 47 to the Statement, the Holding Company has granted interest free unsecured Inter-Corporate loan (parties covered under section 186 of the Companies Act, 2013) of Rs. 1,22,00,000/-, which is in non-compliance of provisions of Section 186(7) of the Act.
- 3. As mentioned in Note No. 46 to the Statement, the Holding Company has neither paid nor provided interest on its borrowings during the financial year. Had such interest been recognised, the finance cost and interest liability for the year ended March 31, 2023 would have been further increased to that extent. Consequently, the reported Profit after Other Comprehensive Income by the Company for the year would have been further reduced to that extent.
- 4. We reproduce hereunder the 'Basis for Qualified Opinion' issued by the independent auditor(s) of a subsidiary viz. Sukartik Clothing Private limited vide their audit report dated 30.05.2023, to the extent the same are found significant as per the Guidance issued by the Institute of Chartered Accountants of India, from time to time and which also forms the basis for qualified opinion in our audit report on the accompanying Statement of the Group:

a. The Subsidiary company has not made provision for Employee benefits as per IND-AS 19 which deals with "Employee Benefits".

b. The Subsidiary Company has neither paid nor provided interest on its borrowings during the financial year. Had such interest been recognised, the finance cost and interest liability for the year ended March 31, 2023 would have been further increased to that extent. Consequently, the reported Profit after Other Comprehensive Income by the Holding Company for the year would have been further reduced to that extent.

In respect of the matters specified above, from the available information we are unable to express our opinion as to the extent of their effect on the profit for the year ended and net assets as at 31.03.2023.

Emphasis of Matter

- 1. Due to technical error on the RBI Portal, the Holding Company was unable to digitally sign all the mandatory RBI returns for the year ended 2022, already filed on the portal.
- 2. Some of the balances of Trade Receivables, Deposits, Loans and Advances, Advance received from customers and Trade payable are subject to confirmation from the respective parties and consequential reconciliation/adjustment. The Consequential impact thereof on the account is not ascertainable.

Our report is unmodified in respect of these matters.

We conducted our audit in accordance with the Standards on Auditing (SAs), as specified under Section 143(10) of the Companies Act, 2013, as amended ("the Act"). Our responsibilities under those Standards are further described in the "Auditor's Responsibilities for the Audit of the Consolidated Financial Results" section of our report. We are independent of the Group in accordance with the 'Code of Ethics' issued by the Institute of Chartered Accountants of India together with the ethical requirements that are relevant to our audit of the financial statements under the provisions of the Act and the Rules thereunder, and we have fulfilled our other ethical responsibilities in accordance with these requirements and the Code of Ethics. We believe that the audit evidence obtained by us and other auditors in terms of their reports referred to in "Other Matter" paragraph below, is sufficient and appropriate to provide a basis for our qualified audit opinion on the financial statements.

Key Audit Matters

Key audit matters are those matters that, in our professional judgment, were of most significance in our audit of the standalone Ind AS financial statements for the year ended March 31, 2023. These matters were addressed in the context of our audit of the standalone Ind AS financial statements as a whole, and in forming our opinion thereon, and we do not provide a separate opinion on these matters.

Information Other than the Consolidated Ind AS financial statements and Auditor's Report Thereon The Holding Company's Board of Directors is responsible for the preparation of the other information. The other information comprises the information included in the Holding Company's Directors' Report (including annexures) and Report on Corporate Governance, but does not include the Consolidated Ind AS financial statements and our auditor's report thereon.

Our opinion on the Consolidated Ind AS financial statements does not cover the other information and we do not express any form of assurance conclusion thereon.

In connection with our audit of the Consolidated Ind AS financial statements, our responsibility is to read the other information and, in doing so, consider whether the other information is materially inconsistent with the standalone Ind AS financial statements or our knowledge obtained during the course of our audit or otherwise appears to be materially misstated.

If, based on the work we have performed, we conclude that there is a material misstatement of this other information; we are required to report that fact. We have nothing to report in this regard.

Management's Responsibilities for the Consolidated Financial Results

The Statement has been prepared on the basis of the consolidated annual financial statements. The Holding Company's Board of Directors is responsible for the preparation and presentation of the Statement that give a true and fair view of the net profit and other comprehensive loss and other financialinformation of the Group including in accordance with the applicable accounting standards prescribed under section 133 of the Act read with relevant rules issued thereunder and other accounting principles generally accepted in India and in compliance with Regulation 33 of the Listing Regulations.

The respective Board of Directors of the companies included in the Group are responsible for maintenance of adequate accounting records in accordance with the provisions of the Act for safeguarding of the assets of the Group and for preventing and detecting frauds and other irregularities; selection and application of appropriate accounting policies; making judgments and estimates that are reasonable and prudent; and the design, implementation and maintenance of adequate internal financial controls, that were operating effectively for ensuring the accuracy and completeness of the accounting records, relevant to the preparation and presentation of the Statement that give a true and fair view and are free from material misstatement, whether due to fraud or error, which have been used for the purpose of preparation of the Statement by the Directors of the Holding Company, as aforesaid.

In preparing the Statement, the respective Board of Directors of the companies included in the Group are responsible for assessing the ability of the Group to continue as a going concern, disclosing, as applicable, matters related to going concern and using the going concern basis of accounting unless the respective Board of Directors either intends to liquidate the Group or to cease operations, or has no realistic alternative but to do so.

The respective Board of Directors of the companies included in the Group are also responsible for overseeing the financial reporting process of the Group.

Auditor's Responsibilities for the Audit of the Consolidated Financial Results

Our objectives are to obtain reasonable assurance about whether the Statement as a whole is free from material misstatement, whether due to fraud or error, and to issue an auditor's report that includes our opinion. Reasonable assurance is a high level of assurance, but is not a guarantee that an audit conducted in accordance with SAs will always detect a material misstatement when it exists. Misstatements can arise from fraud or error and are considered material if, individually or in the aggregate, they could reasonably be expected to influence the economic decisions of users taken on the basis of the Statement.

As part of an audit in accordance with SAs, we exercise professional judgment and maintain professional skepticism throughout the audit. We also:

i. Identify and assess the risks of material misstatement of the Statement, whether due to fraud or error, design and perform audit procedures responsive to those risks, and obtain audit evidence that is sufficient and appropriate to provide a basis for our opinion. The risk of not detecting a material

misstatement resulting from fraud is higher than for one resulting from error, as fraud may involve collusion, forgery, intentional omissions, misrepresentations, or the override of internal control.

- ii. Obtain an understanding of internal control relevant to the audit in order to design audit procedures that are appropriate in the circumstances. Under Section 143(3)(i) of the Act, we are also responsible for expressing our opinion on whether the company has adequate internal financial controls with reference to financial statements in place and the operating effectiveness of such controls.
- iii. Evaluate the appropriateness of accounting policies used and the reasonableness of accounting estimates and related disclosures made by the Board of Directors.
- iv. Conclude on the appropriateness of the Board of Directors' use of the going concern basis of accounting and, based on the audit evidence obtained, whether a material uncertainty exists related to events or conditions that may cast significant doubt on the ability of the Group to continue as a going concern. If we conclude that a material uncertainty exists, we are required to draw attention in our auditor's report to the related disclosures in the Statement or, if such disclosures are inadequate, to modify our opinion. Our conclusions are based on the audit evidence obtained up to the date of our auditor's report. However, future events or conditions may cause the Group to cease to continue as a going concern.
- v. Evaluate the overall presentation, structure and content of the Statement, including the disclosures, and whether the Statement represent the underlying transactions and events in a manner that achieves fair presentation.
- vi. Obtain sufficient appropriate audit evidence regarding the financial results/financial information of the entities within the Group of which we are the independent auditors, to express an opinion on the Statement. We are responsible for the direction, supervision and performance of the audit of the financial information of such entities included in the Statement of which we are the independent auditors.

Materiality is the magnitude of misstatements in the standalone financial statements that, individually or in aggregate, makes it probable that the economic decisions of a reasonably knowledgeable user of the standalone financial statements may be influenced. We consider quantitative materiality and qualitative factors in (i) planning the scope of our audit work and in evaluating the results of our work; and (ii) to evaluate the effect of any identified misstatements in the standalone financial statements.

We communicate with those charged with governance of the Holding Company and such other entities included in the Statement of which we are the independent auditors regarding, among other matters, the planned scope and timing of the audit and significant audit findings, including any significant deficiencies in internal control that we identify during our audit.

We also provide those charged with governance with a statement that we have complied with relevant ethical requirements regarding independence, and to communicate with them all relationships and other matters that may reasonably be thought to bear on our independence, and where applicable, related safeguards.

We also performed procedures in accordance with the Circular issued by the SEBI under Regulation 33 (8) of the Listing Regulations, as amended, to the extent applicable.

Other Matters

We did not audit the financial statements of the subsidiary company, whose financial statements reflect total assets of Rs. 4038.89 Lacs as at 31 March, 2023, total revenue of Rs.3771.51 Lacs, total net Profit after tax of Rs. 140.61 Lacs and net cash inflows amounting to Rs.26.05 Lacs, for the year ended on that date, as considered in the consolidated financial statements. These financial statements have been audited by other auditor whose report have been furnished to us by the Management and our opinion on the consolidated financial statements, in so far as it relates to the amounts and disclosures included in respect of the

subsidiary and our report in terms of sub-sections (3) of Section 143 of the Act, in so far as it relates to the aforesaid subsidiary, is based solely on the reports of the other auditors.

Our opinion on the consolidated financial statements, and our report on Other Legal and Regulatory Requirements below, is not modified in respect of the above matters with respect to our reliance on the work done and the reports of the other auditors.

Report on Other Legal and Regulatory Requirements

- I. As required by section 143 (3) of the Act, we report, that:
 - a) We have sought and obtained all the information and explanations which to the best of our knowledge and belief were necessary for the purposes of our audit of the aforesaid consolidated financial statements.
 - b) In our opinion, proper books of account as required by law relating to preparation of the aforesaid consolidated financial statements have been kept so far as it appears from our examination of those books.
 - c) The Consolidated Balance Sheet, the Consolidated Statement of Profit and Loss, the Consolidated statement of changes in equity and the Consolidated Cash Flow Statement dealt with by this Report are in agreement with the relevant books of account maintained for the purpose of preparation of the consolidated financial statements.
 - d) In our opinion, the aforesaid Consolidated Ind AS financial statements comply with the Ind AS specified under section 133 of the Act.
 - e) On the basis of the written representations received from the directors of the Holding Company as on 31st March, 2023 taken on record by the Board of Directors of the Holding Company and its subsidiary company, none of the directors of the Group companies incorporated in India is disqualified as on 31st March, 2023 from being appointed as a director in terms of Section 164(2) of the Act.
 - f) With respect to the adequacy of the internal financial controls over financial reporting of the group and the operating effectiveness of such controls, refer to our separate report in Annexure 'A'.
 - g) With respect to the other matters to be included in the Auditor's Report in accordance with the requirements of section 197(16) of the Act, as amended:

 In our opinion and to the best of our information and according to the explanations given to us, the remuneration paid by the holding Company to its managing director during the year is in
 - the remuneration paid by the holding Company to its managing director during the year is in accordance with the provisions of section 197 of the Act.
 - h) With respect to the other matters to be included in the Auditor's Report in accordance with Rule 11 of the Companies (Audit and Auditors) Rules, 2014, in our opinion and to the best of our information and according to the explanations given to us, we further report that:
 - i. The Group has no pending litigation which may impact Consolidated financial position of the Group;.
 - ii. The Group did not have any Long Term Contracts including derivative contracts for which there were any material foreseeable losses.
 - iii. There were no amounts which were required to be transferred to the Investor Education and Protection Fund by the Holding Company and its subsidiary companies incorporated in India.

iv.

a) The respective Managements of the Company and its subsidiary, whose financial statements have been audited under the Act, have represented to us that, to the best of their knowledge and belief, no funds (which are material either individually or in the aggregate) have been advanced or loaned or invested (either from borrowed funds or share premium or any other sources or kind of funds) by the Company or its subsidiary or to or in any other person or entity, including foreign entity ("Intermediaries"), with the understanding, whether recorded in writing or otherwise, that the Intermediary shall, directly or indirectly lend or invest in other persons or entities identified in any manner whatsoever by or on behalf of the Company or its subsidiary ("Ultimate Beneficiaries") or provide any guarantee, security or the like on behalf of the Ultimate Beneficiaries;

- a) The respective Managements of the Company and its subsidiary, whose financial statements have been audited under the Act, have represented to us that, to the best of their knowledge and belief, no funds (which are material either individually or in the aggregate) have been received by the Company or its subsidiary from any person or entity, including foreign entity ("Funding Parties"), with the understanding, whether recorded in writing or otherwise, that the Company or its subsidiary shall, directly or indirectly, lend or invest in other persons or entities identified in any manner whatsoever by or on behalf of the Funding Party ("Ultimate Beneficiaries") or provide any guarantee, security or the like on behalf of the Ultimate Beneficiaries.
- b) Based on the audit procedures that have been considered reasonable and appropriate in the circumstances and the reports of the auditors of its subsidiary, whose financial statements have been audited under the Act, nothing has come to our notice that has caused us to believe that the representations under sub-clause (i) and (ii) of Rule II(e), as provided under (a) and (b) above, contain any material misstatement.

v.

- a) The Company has not paid any dividend during the year.
- b) The Board of Directors of the Company has neither proposed nor paid any dividend for the year.
- c) Proviso to Rule 3(1) of the Companies (Accounts) Rules, 2014 for maintaining books of account using accounting software which has a feature of recording audit trail (edit log) facility is applicable to the Company with effect from April 1, 2023, and accordingly, reporting under Rule 11(g) of Companies (Audit and Auditors) Rules, 2014 is not applicable for the financial year ended March 31, 2023.
- II. With respect to the matters specified in paragraphs 3(xxi) and 4 of the Companies (Auditor's Report) Order, 2020 (the "Order"/ "CARO") issued by the Central Government in terms of Section 143(11) of the Act, to be included in the Auditors' report, according to the information and explanations given to us, and based on the CARO reports issued by us for the Company, and CARO reports issued by other auditors in case of subsidiary included in the consolidated financial statements of the Company, we report that there are no qualifications or adverse remarks in these CARO reports.

For B.M. Gattani & Co. Chartered Accountants FRN: 113536W

Balmukund N Gattani

Proprietor

Mem. No.: 047066

UDIN: 23047066BGQFGF9755

Mumbai 30.05.2023

Annexure "A" to Independent Auditors' Report

Report on the Internal Financial Controls under Clause (i) of Sub-section 3 of Section 143 of the Companies Act,

Report on the Consolidated Financial Statements

We have audited the internal financial controls with reference to the consolidated Ind AS financial statements of Garnet International Limited ("hereinafter referred to as "the Holding Company"), its subsidiary company incorporated in India, as of March 31, 2023 in conjunction with our audit of the Consolidated Financial Statements of the Company for the year ended on that date.

Management's Responsibility for Internal Financial Controls

The respective Board of Directors of the Holding Company and its subsidiary company incorporated in India are responsible for establishing and maintaining internal financial controls with reference to consolidated Ind AS financial statements based on the criteria established by the Holding Company and its subsidiary company incorporated in India considering the essential components of internal control stated in the Guidance Note on Audit of Internal Financial Controls over Financial Reporting issued by the Institute of Chartered Accountants of India (the "Guidance Note"). These responsibilities include the design, implementation and maintenance of adequate internal financial controls that were operating effectively for ensuring the orderly and efficient conduct of its business, including adherence to Company's policies, the safeguarding of its assets, the prevention and detection of frauds and errors, the accuracy and completeness of the accounting records, and the timely preparation of reliable financial information, as required under the Act.

Auditors' Responsibility

Our responsibility is to express an opinion on the Company's internal financial controls with reference to these consolidated Ind AS financial statements based on our audit. We conducted our audit in accordance with the Guidance Note on Audit of Internal Financial Controls over Financial Reporting (the "Guidance Note") and the Standards on Auditing, issued by ICAI and deemed to be prescribed under section 143(10) of the Companies Act, 2013, to the extent applicable to an audit of internal financial controls, both applicable to an audit of Internal Financial Controls and, both issued by the Institute of Chartered Accountants of India. Those Standards and the Guidance Note require that we comply with ethical requirements and plan and perform the audit to obtain reasonable assurance about whether adequate internal financial controls over financial reporting was established and maintained and if such controls operated effectively in all material respects.

Our audit involves performing procedures to obtain audit evidence about the adequacy of the internal financial controls with reference to these consolidated Ind AS financial statements and their operating effectiveness. Our audit of internal financial controls with reference to these consolidated Ind AS financial statements included obtaining an understanding of internal financial controls with reference to these consolidated Ind AS financial statements, assessing the risk that a material weakness exists, and testing and evaluating the design and operating effectiveness of internal control based on the assessed risk. The procedures selected depend on the auditor's judgment, including the assessment of the risks of material misstatement of the financial statements, whether due to fraud or error.

We believe that the audit evidence we have obtained is sufficient and appropriate to provide a basis for our audit opinion on the Company's internal financial controls system with reference to these consolidated Ind AS financial statements..

Meaning of Internal Financial Controls over Financial Reporting

A Group's internal financial control with reference to these consolidated Ind AS financial statements is a process designed to provide reasonable assurance regarding the reliability of financial reporting and the preparation of Consolidated Ind-As financial statements for external purposes in accordance with generally accepted accounting principles. A company's internal financial control over financial reporting includes those policies and procedures that:

- (1) pertain to the maintenance of records that, in reasonable detail, accurately and fairly reflect the transactions and dispositions of the assets of the company;
- (2) provide reasonable assurance that transactions are recorded as necessary to permit preparation of financial statements in accordance with generally accepted accounting principles, and that receipts and expenditures of the company are being made only in accordance with authorizations of management and directors of the company; and
- (3) provide reasonable assurance regarding prevention or timely detection of unauthorized acquisition, use, or disposition of the company's assets that could have a material effect on the financial statements.

Inherent Limitations of Internal Financial Controls over Financial Reporting

In view of the inherent limitations of internal financial controls with reference to these consolidated Ind AS financial statements, including the possibility of collusion or improper management override of controls, material misstatements due to error or fraud may occur and not be detected. Also, projections of any evaluation of the internal financial controls with reference to these consolidated Ind AS financial statements to future periods are subject to the risk that the internal financial control with reference to these consolidated Ind AS financial statements may become inadequate because of changes in conditions, or that the degree of compliance with the policies or procedures may deteriorate.

Opinion

In our opinion, to the best of our information, according to the explanations given to us, and based on the consideration of reports of the other auditors referred to in the Other Matter Paragraph below, the Holding Company and its subsidiary company incorporated in India, have, in all material respects, an adequate internal financial controls with reference to these consolidated Ind AS financial statements and such internal financial controls with reference to these consolidated Ind AS financial statements were operating effectively as at March 31, 2023, based on the internal financial controls with reference to the financial statements criteria established by the Holding Company, its subsidiary company considering the essential components of internal control stated in the Guidance Note issued by the Institute of Chartered Accountants of India.

For B M Gattani & Co Chartered Accountants Firm Registration No. 113536W

Balmukund N Gattani

Proprietor M.No .047066

UDIN: 23047066BGQFGF9755

Date: 30.05.2023 Place: Mumbai

CONSOLIDATED BALANCE SHEET AS AT 31st MARCH 2023

				(Rs. in Lacs)
Particulars		Note No.	As at 31.03.2023	As at 31.03.2022
ASSETS				
Financial assets				
Cash and cash equivalents		4	38.50	12.20
Bank balances other than cash and cash		5	10.02	45.42
Trade receivables		6	1,185.20	1,338.44
Loans		7	692.25	402.59
Investments		8	649.63	632.63
		9		
Other Financial assets		9	167.75	152.78
Total Financial Assets			2,743.35	2,584.06
Non Financial assets				
Inventories - Shares & Securities		10	900.99	861.70
Deferred tax assets (net)		11	571.95	576.97
Property ,Plant & equipment		12	1,020.28	847.24
Intangible Assets		13	1,020.20	017.21
Capital Work in Progress		14	874.31	234.77
Goodwill			167.46	167.46
Other non-financial assets		15	200.94	25.39
otal Non Financial Assets			3,735.93	2,713.53
TOTAL ASSETS			6,479.29	5,297.59
TOTALTROLLO			0,179.29	3,231.33
IABILITIES AND EQUITY				
iabilities				
inancial Liabilities				
Payables				
Trade Payables				
Total outstanding dues of micro				
		16		
enterprises and small enterprises		16		
Total outstanding dues of creditors		16	548.97	740.71
other than micro and small enterprises				
Borrowings(other than debt securities)		17	2,160.30	1,106.38
Other financial liabilities		18	49.07	107.02
otal Financial Liabilities			2,758.34	1,954.11
Non- financial liabilites				-
		10	46.00	15.50
Current tax liabilities (net)		19	46.08	15.58
Provisions		20	6.45	5.27
Other non-financial liabilities		21	57.34	38.02
otal Non Financial Liabilites			109.87	58.87
quity				· .
Equity share capital		22	1,963.50	1,963.50
Other equity		23	1,235.75	951.33
	1 1 11	23		
Equity attributable to equity holders of t	ne holding company		3,199.25	2,914.83
Non-controlling interest			411.83	369.78
Total Equity			3,611.08	3,284.61
TOTAL LIABILITIES AND EQUITY			6,479.29	5,297.59
Accompaning Notes on Financial Stateme These notes form an integral part of the Fi		1-50		
As per our attached report of even date				
For B M Gattani & Co Chartered Accountants		For and on l	behalf of the boar	d
irm Registration No. : 113536W	Suresh Gaggar	Ramakant (Vishnu Kant Bhangac
Balmukund N Gattani Proprietor	Chairman DIN : 00599561	Managing I DIN : 01019		Director DIN: 02405217
Membership No. 047066		Sanjay Rau	t	Shipra Rathi

CONSOLIDATED STATEMENT OF PROFIT AND LOSS FOR THE YEAR ENDED 3IST MARCH 2023

PRICE Section Sectio	
crest Income dided Income	0.01 10.30 998.02 3,342.32 4,384.39 32.97 181.60 1,507.06 1,018.14 (78.48 615.01 80.92 1,113.45 4,470.68 (86.29
Addition Continue	0.01 10.30 998.02 3,342.32 4,384.39 32.97 181.60 1,507.06 1,018.14 (78.48 615.01 80.92 1,113.45 4,470.68 (86.29
ther Income t gain on fair value changes 1 gain on fair value changes 1 col Shares 1	998.02 3,342.32 4,384.39 32.97 181.60 1,507.06 1,018.14 (78.48 615.01 80.92 1,113.45 4,470.68 (86.29
t gain on fair value changes	998.02 3,342.32 4,384.39 32.97 181.60 1,507.06 1,018.14 (78.48 615.01 80.92 1,113.45 4,470.68 (86.29
1913.64 e of Products 3,766.51 171AL REVENUE FROM OPERATIONS 5,933.09 171AL REVENUE FROM OPERATIONS 5,933.09 1715 175	998.02 3,342.32 4,384.39 32.97 181.60 1,507.06 1,018.14 (78.48 615.01 80.92 1,113.45 4,470.68 (86.29
e of Products	3,342.32 4,384.39 32.97 181.60 1,507.06 1,018.14 (78.48 615.01 80.92 1,113.45 4,470.68 (86.29 (86.29
PRIAL REVENUE FROM OPERATIONS penses: stance costs tance costs to Material Consumed to those on fair value changes 27 st of Material Consumed to thaterial Consumed anges in Inventories of finished goods, stock-in-trade and work-in-progress anges in Inventories of finished goods, stock-in-trade and work-in-progress 29 (3.85) pulpoyee benefits expense preciation and amortisation expense 12 6x13 94.26 pher expenses 31 1,433.98 PATAL EXPENSES 31 1,433.98 PATAL EXPENSES 5,551.43 4 5,051.43 4 5,051.43 4 5,057 celerred tax 4,81 xx adjustment for earlier years ATA Credit adjustment for dearlier years ATA Credit adjustment for dearlier years ATA Credit adjustment for earlier years ATA Credit adjustment for earlier years ATA Credit adjustment for earlier years ATA Credit adjustment for dearlier years ATA Credit adjustment for earlier years ATA Credit adju	32.97 181.60 1,507.06 1,018.14 (78.48 615.01 80.92 1,113.45 4,470.68 (86.29
Anne costs 1 closs on fair value changes 1 closs of fair value changes 1 closs of fair value changes 1 closs of finished goods, stock-in-trade and work-in-progress 2 p. (3.83) 3 playope be nefit esex-pense 2 preciation and amortisation expense 1 2 & 21	181.60 1,507.06 1,018.14 (78.48 615.01 80.92 1,113.45 4,470.68 (86.29
Anne costs 1 closs on fair value changes 1 closs of fair value changes 1 closs of fair value changes 1 closs of finished goods, stock-in-trade and work-in-progress 2 p. (3.83) 3 playope be nefit esex-pense 2 preciation and amortisation expense 1 2 & 21	181.60 1,507.06 1,018.14 (78.48 615.01 80.92 1,113.45 4,470.68 (86.29
st of Material Consumed rchases of stock in-trade 1,71513 anges in Inventories of finished goods, stock-in-trade and work-in-progress apply the proper benefits expense 29 (3,85) apply the proper benefits expense 30 749.88 preciation and amortisation expense 12 kc13 94.26 her expenses 31 1,433.98 TAL EXPENSES TAL EXPENSES TOTAL EXPENSES TOTA	1,507.06 1,018.14 (78.48 615.01 80.92 1,113.45 4,470.68 (86.29
rchases of stock-in-trade anges in Inventories of finished goods, stock-in-trade and work-in-progress anges in Inventories of finished goods, stock-in-trade and work-in-progress 30 749.88 preciation and amortisation expense 12 &c13 94.26 her expenses 31 1,433.98 TAL EXPENSES 575.143 Application of the period for active years 10 fit /(loss) for the period from continuing operations 10 fit /(loss) for the period [C-(A+B)] 10 fit /(loss) for the period [C-(A+B)] 11	1,018.14 (78.48 615.01 80.92 1,113.45 1,470.68 (86.29 (86.29
anges in Inventories of finished goods,stock-in-trade and work-in-progress ployee benefits expense 30 749.88 proceiation and amortisation expense 12 &ct3 94.26 per expenses 31 1,433.98 per expense 31 1,433.98 per e	(78.48 615.01 80.92 1,113.45 1,470.68 (86.29 (86.29
poloyee benefits expense preciation and amortisation expense preciations profit (loss) before exceptional items and tax profit (loss) for tax profit (loss) for the period for earlier years profit (loss) for the period from continuing operations (loss) for the period from continuing operations profit (loss) from discontinued operations profit of loss emeasurements of the period [C-(A+B)] profit or loss emeasurements of the net defined benefit plans profit or loss emeasurements of the net defined benefit plans profit or loss emeasurements of the net defined benefit plans profit or loss emeasurements of the net defined benefit plans profit or loss emeasurements of the net defined benefit plans profit or loss emeasurements of the net defined benefit plans profit or loss emeasurements of the net defined benefit plans profit or loss emeasurements of the net defined benefit plans profit or loss emeasurements of the net defined benefit plans profit or loss emeasurements of the net defined benefit plans profit or loss emeasurements of the net defined benefit plans profit profit or loss emeasurements or leaf profit	615.01 80.92 1,113.45 4,470.68 (86.29 (86.29
preciation and amortisation expense 12 &13 94.26 her expenses 31 1,433.98 TAL EXPENSES 5,551.43 5,551	80.92 1,113.45 4,470.68 (86.29 (86.29
ther expenses ATAL EXPENSES 31 1,433.98 1,5551.43 5,551.4	1,113.45 4,470.68 (86.29 (86.29
### ACT AL EXPENSES ### ACT A	(86.29 (86.29 (86.29
soft (loss) before exceptional items and tax ceptional items of the before tax statement tax expense: urrent tax feerred tax tax adjustment for earlier years tax adjustment for earlier years tax Credit adjustment for earlier years tax (loss) for the period from continuing operations (A) of tit/(loss) from discontinued operations for tax persons of discontinued operations of tit/(loss) from discontinued operations of tit/(loss) from the period [C-(A+B)] ther comprehensive income ms that will not be reclassified subsequently to profit or loss emeasurements of the net defined benefit plans occurrent ax on above of tit (loss) from the year (D) at comprehensive income for the year (C+D) of tit or Loss attributable to on-controlling Interest 42.04	(86.29 (86.29
ceptional items offit before tax offit before tax strain tax internet tax tax adjustment for earlier years AT Credit adjustment for earlier years AT Credit adjustment for earlier years offit/(loss) for the period from continuing operations (A) offit/(loss) from discontinued operations ix Expense of discontinued operati	(86.29 55.70
offit before tax 381.66 x expense: urrent tax 50.57 eferred tax 4.81 ax adjustment for earlier years AT Credit adjustment for earlier years AT Credit adjustment for earlier years AT Credit adjustment for earlier years offit/(loss) for the period from continuing operations (A) 326.27 offit/(loss) from discontinued operations x Expense of discontinued operations x Expense of discontinued operations offit/(loss) from discontinued operations x Expense of the period [C-(A+B)] 326.27 offit/(loss) for the period [C-(A+B)] 326.27 ther comprehensive income ms that will not be reclassified subsequently to profit or loss emeasurements of the net defined benefit plans one tax on above 0.21 ther comprehensive income for the year (D) 326.89 offit or Loss attributable to on-controlling Interest 42.04	55.70
turrent tax eferred tax 4.81 ax adjustment for earlier years 4.81 ax adjustment for earlier years 4.81 ax adjustment for earlier years 5.38 offit/(loss) for the period from continuing operations (A) 5.538 offit/(loss) from discontinued operations 6.5538 ax Expense of discontinued operations 6.5538 offit/(loss) from discontinued operations 6.628 offit/(loss) from discontinued operations 6.628 offit/(loss) from discontinued operations 6.628 offit or Loss attributable to 6.628 offit or Loss attributable to 6.629 offit or Loss at	
eferred tax ax adjustment for earlier years AT Credit adjustment for earlier years AT Credit adjustment for earlier years ofit/(loss) for the period from continuing operations (A) ofit/(loss) from discontinued operations ax Expense of discontinued operations ofit/(loss) from discontinued operations ofit/(loss) from discontinued operations ofit/(loss) from discontinued operations ofit/(loss) from discontinued operations ofit/(loss) for the period [C=(A+B)] her comprehensive income ms that will not be reclassified subsequently to profit or loss emeasurements of the net defined benefit plans ocome tax on above her comprehensive income for the year (D) tal comprehensive income for the year (C+D) ofit or Loss attributable to on-controlling Interest 42.04	
ax adjustment for earlier years AT Credit adjustment for earlier years AT Credit adjustment for earlier years 55.38 oftit/(loss) for the period from continuing operations (A) 326.27 oftit/(loss) from discontinued operations Expense of discontinued operations oftit/(loss) from discontinued operations oftit/(loss) from discontinued operations (After tax) (B) oftit/(loss) for the period [C=(A+B)] her comprehensive income ms that will not be reclassified subsequently to profit or loss emeasurements of the net defined benefit plans ocome tax on above her comprehensive income for the year (D) tal comprehensive income for the year (C+D) oftit or Loss attributable to ne-controlling Interest 42.04	(17.07
AT Credit adjustment for earlier years 55.38 oftit/(loss) for the period from continuing operations (A) oftit/(loss) from discontinued operations x Expense of discontinued operations x Expense of discontinued operations oftit/(loss) from discontinued operations oftit/(loss) from discontinued operations oftit/(loss) from discontinued operations (After tax) (B) oftit/(loss) for the period [C=(A+B)] her comprehensive income ms that will not be reclassified subsequently to profit or loss emeasurements of the net defined benefit plans occome tax on above her comprehensive income for the year (D) tal comprehensive income for the year (C+D) oftit or Loss attributable to m-controlling Interest 42.04	
ofit/(loss) for the period from continuing operations (A) ofit/(loss) from discontinued operations ofit/(loss) for the period [C=(A+B)] ofit/(loss) for the period iscontinued operations ofit/(loss) from discontinued operations ofit/(loss) from discont	-
ofit/(loss) from discontinued operations x Expense of discontinued operations ofit/(loss) from discontinued operations(After tax) (B) ofit/(loss) for the period [C=(A+B)] ofit/(loss) for the perio	38.64
Expense of discontinued operations ofit/(loss) from discontinued operations(After tax) (B) ofit/(loss) for the period [C=(A+B)] her comprehensive income ms that will not be reclassified subsequently to profit or loss emeasurements of the net defined benefit plans occome tax on above of the recomprehensive income for the year (D) tat comprehensive income for the year (C+D) offit or Loss attributable to on-controlling Interest discontinued operations 326.27 326.27 326.27 326.27 326.27 326.27 326.27 326.27 326.27 326.27 42.04	(124.92
ofit/(loss) from discontinued operations(After tax) (B) ofit/(loss) for the period [C=(A+B)] 326.27 ther comprehensive income ms that will not be reclassified subsequently to profit or loss emeasurements of the net defined benefit plans 0.40 necome tax on above 0.21 ther comprehensive income for the year (D) 0.62 tal comprehensive income for the year (C+D) 326.89 ofit or Loss attributable to on-controlling Interest 42.04	~
ofit (loss) for the period [C=(A+B)] 326.27 ther comprehensive income ms that will not be reclassified subsequently to profit or loss emeasurements of the net defined benefit plans 0.40 necome tax on above 0.21 ther comprehensive income for the year (D) 0.62 tal comprehensive income for the year (C+D) 326.89 ofit or Loss attributable to m-controlling Interest 42.04	-
ms that will not be reclassified subsequently to profit or loss emeasurements of the net defined benefit plans come tax on above 0.21 ther comprehensive income for the year (D) tal comprehensive income for the year (C+D) offit or Loss attributable to m-controlling Interest 42.04	(124.92
emeasurements of the net defined benefit plans 10.40 10.21 10.21 10.62 1	
her comprehensive income for the year (D) tal comprehensive income for the year (C+D) offit or Loss attributable to on-controlling Interest 0.21 0.62 326.89	0.05
ther comprehensive income for the year (D) tal comprehensive income for the year (C+D) offit or Loss attributable to on-controlling Interest 42.04	0.95
tal comprehensive income for the year (C+D) offit or Loss attributable to in-controlling Interest 42.04	(0.24
ofit or Loss attributable to on-controlling Interest 42.04	0.71
in-controlling Interest 42.04	(124.21
in-controlling Interest 42.04	
v ·	47.34
vners of the Parents 284.23	(172.27
tal Comprehensive Income attributable to	` _
n-controlling Interest 42.04	0.00
wners of the Parents 284.85	(171.56
rning per equity share 36	
sic (Rs.)	(0.64
uted (Rs.)	(0.64
companing Notes on Financial Statements 1-50 ese notes form an integral part of the Financial Statements	
per our attached report of even date	
r B M Gattani & Co	
artered Accountants m Registration No.:113536W	
Suresh Gaggar Ramakant Gaggar Vishnu Kant Bha	ngadia
Chairman Managing Director Director	Ü
lmukund N Gattani DIN : 00599561 DIN : 01019838 DIN: 02405217	
pprietor Divivisors Dividual Divivisors Divivisor Divivisors Divivisors Divivisors Divivisors Divivisors Divivisor Divivis	
embership No. 047066	
Sanjay Raut Shipra Rathi	
ce: Mumbai Chief Financial Officer Company Secret te: 30/05/2023	

CONSOLIDATED STATEMENT OF CASH FLOW FOR THE YEAR ENDED 31ST MARCH 2023

		(Rs. in Lacs)
Particulars	For the year ended 31.03.2023	For the year ended 31.03.2022
) CASH FLOWS FROM OPERATING ACTIVITIES		
Profit before tax	381.66	(86.29)
Adjustments to reconcile net profit to net cash provided by operating activities	2126	22.22
Depreciation and amortization	94.26	80.92
Interest income	(40.65)	(33.74)
Dividend income Provision for standard assets	(0.01)	(0.01)
Interest and other borrowing costs	117.57	32.97
Operating profit before working capital changes	552.83	(6.14)
Adjustments for :		, ,
(Increase)/Decrease in Trade Receivables	153.24	(296.96)
(Increase)/Decrease in Inventories	(39.30)	(113.20)
(Increase)/Decrease in Other Financial Assets	(13.72)	(1.97)
(Increase) / Decrease in Other current assets	(380.34)	(15.38)
Increase/(Decrease) in Other Non Financial Assets	(85.96)	(2.19)
Increase/(Decrease) in Trade Payables	(191.74)	(96.92)
Increase/(Decrease) in Provisions	1.18	(0.42)
Increase/(Decrease) in Other Financial liablities	35.91	169.72
Increase/(Decrease) in Other Non Financial liablities	(44.43)	(0.08)
Cash generated from operations	(12.33)	(363.54)
Direct taxes paid	(49.95)	(1.09)
Cash flow before extraordinary items	(62.28)	(364.63)
Extraordinary items		-
NET CASH FROM/(USED IN) OPERATING ACTIVITIES	(62.28)	(364.63)
CASH FLOWS FROM INVESTING ACTIVITIES		
Proceeds from sale of tangible assets	-	1.00
Purchase of tangible assets	(906.83)	(34.78)
(Purchase) / sale of investments	· · · · · ·	0.16
(Increase)/ decrease in bank fixed deposits	18.40	16.81
Interest income	35.65	31.12
Dividend income	5.02	2.62
NET CASH FROM/(USED IN) INVESTING ACTIVITIES	(847.77)	16.94
CASH FLOW FROM FINANCING ACTIVITIES		
Proceeds from issue of share capital & premium		~
Proceeds / Repayment of long term borrowings	647.77	198.97
Change in working capital borrowings from banks	406.15	185.45
Interest expense	(117.57)	(32.97)
NET CASH FROM/ (USED IN) FINANCING ACTIVITIES	936.35	351.45
ET INCREASE IN CASH AND CASH EQUIVALENTS (A+B+C)	26.30	3.76
PENING BALANCE OF CASH AND CASH EQUIVALENTS	12.20	8.44
LOSING BALANCE OF CASH AND CASH EQUIVALENTS	38.50	12.20

1. The above cash flow statement has been prepared under the indirect method as set out in Indian Accounting Standard 7 on 'Statement of Cash Flow' notified u/s 133 of Companies Act, 2013 ("Act") read with relevant rules issued thereunder and the relevant provisions of the 2. All figures in brackets reflects cash outflow.

Accompaning Notes on Financial Statements These notes form an integral part of the Financial Statements

1-50

As per our attached report of even date

For B M Gattani & Co

For and on behalf of the board

Chartered Accountants Firm Registration No.: 113536W

Suresh Gaggar Ramakant Gaggar Vishnu Kant Bhangadia Chairman Managing Director Director Balmukund N Gattani DIN: 00599561 DIN: 01019838 DIN: 02405217 Proprietor

Membership No. 047066

Sanjay Raut Shipra Rathi Place: Mumbai Chief Financial Officer Company Secretary Date : 30/05/2023

^{3.} Figures of the previous year have been regrouped wherever necessary.

CONSOLIDATED STATEMENT OF CHANGES IN EQUITY FOR THE YEAR ENDED 3IST MARCH 2023

A. Equity Share Capital (Rs. in Lacs)

		(
	31.03.2023	31.03.2022
Balance at the beginning of the reporting period	1,963.50	1,963.50
Changes in Equity Share Capital due to prior period errors	-	~
Restated balance at the beginning of the reporting period	1,963.50	1,963.50
Changes in equity share capital during the current year	-	-
Balance at the end of the reporting period	1,963.50	1,963.50

B. Other Equity (Rs. in Lacs)

b. Other Equity	Reserves and Surplus Other Re			Other Reserves	er Reserves		
Particulars	Capital Reserve	Securities Premium	Reserve fund u/s 45-IC(1) of RBI,1934	Retained Earnings	Remeasureme nts of the net defined benefit plans through OCI		
Balance at the beginning of the reporting period i.e. 1st April, 2021	49.48	4,546.49	-	(3,475.10)	1.54	-	1,122.42
Profit for the year Other Comprehensive Income (net of tax)				(172.27)	1.18		(172.27) 1.18
Total Comprehensive Income for the year*	,	,	,	(172.27)	1.18	-	(171.08)
Final dividend, declared and paid during the year Tax on final dividend	,		,	-	,		
Balance at the end of the reporting period i.e. 31st March, 2022	49.48	4,546.49		(3,647.37)	2.73		951.33
Profit for the year Other Comprehensive Income (net of tax)		•		284.23	0.19		284.23 0.19
Total Comprehensive Income for the year*	,	,	,	284.23	0.19	-	284.42
Final dividend, declared and paid during the year Tax on final dividend	-		•	-		•	
Balance at the end of the reporting period i.e. 31st March, 2023	49.48	4,546.49	,	(3,363.14)	2.92	,	1,235.75

 $[\]hbox{{\tt *}Movement in other comprehensive income relates to remeasurements of the net defined benefit plans}$

Refer note no. 23 for nature and purpose of reserves

Accompaning Notes on Financial Statements

1-50

These notes form an integral part of the Financial Statements

As per our attached report of even date

For B M Gattani & Co Chartered Accountants Firm Registration No.: 113536W

Suresh Gaggar Ramakant Gaggar

Vishu Kant Bhangadia

For and on behalf of the board

Chairman DIN : 00599561 Managing Director Director
DIN: 01019838 DIN: 02405217

Proprietor

Membership No. 047066

Balmukund N Gattani

Sanjay Raut Chief Financial Officer Shipra Rathi Company Secretary

Place: Mumbai Date: 30/05/2023

Notes to Consolidated Financial Statements for the year ended 31st March 2023:

1. COMPANY OVERVIEW

Garnet International Limited ('the Company') is a Non-Banking Finance Company ("NBFC"), holding a Certificate of Registration from the Reserve Bank of India ("RBI"). The Company is non deposit accepting NBFC engaged in financial services. The Company is domiciled in India and its registered office is situated at 901, Raheja Chambers, Free Press Journal Marg, Nariman Point, Mumbai 400021.

The consolidated financial statements relate to Garnet International limited (hereinafter referred to as "the holding Company" and its subsidiary (collectively hereinafter referred to as "Group") as detailed below:

Name of Subsidiaries	Principle Place of Business	Ownership Interest	
	Dusiness	As at 31.03.2023	As at 31.03.2022
Sukartik Clothing Private Limited	India	70.10%	70.10%

2. BASIS OF PREPARATION:

(i) Statement of compliance with Indian Accounting Standards (Ind AS)

These Consolidated financial statements ("the Financial Statements") have been prepared in accordance with the Indian Accounting Standards ('Ind AS') as notified by Ministry of Corporate Affairs ('MCA') under Section 133 of the Companies Act, 2013 ('Act') read with the Companies (Indian Accounting Standards) Rules, 2015, as amended and other relevant provisions of the Act. The Group has uniformly applied the accounting policies for all the periods presented in this financial statement.

The consolidated financial statements for the year ended March 31, 2023 are the first consolidated financial statements which has been prepared in accordance with Ind AS and other applicable guidelines issued by the Reserve Bank of India ('RBI').

The consolidated financial statements for the year ended March 31, 2023 were authorised and approved for issue by the Board of Directors on May 30, 2023.

(ii) Historical cost convention

The consolidated financial statements have been prepared on going concern basis in accordance with accounting principles generally accepted in India. Further, the consolidated financial statements have been prepared on historical cost basis except for certain financial assets and financial liabilities and share based payments which are measured at fair values as explained in relevant accounting policies.

3. SUMMARY OF SIGNIFICANT ACCOUNTING POLICIES

The consolidated financial statements have been prepared using the significant accounting policies and measurement bases summarised as below. These policies are applied consistently for all the periods presented in the consolidated financial statements, except where the Group has applied certain accounting policies and exemptions upon transition to Ind AS.

3.1 Principles of Consolidation

The consolidated financial statements incorporate the financial statements of the Holding Company and entities controlled by the Holding Company i.e., its subsidiaries.

Control is achieved when the Holding Company is exposed to, or has rights to the variable returns of the entity and the ability to affect those returns through its power over the entity.

Subsidiary Companies

The Group combines the financial statements of the Holding Company and its subsidiary companies line-by-line adding together like items of assets, liabilities, equity, income and expenses. The intra group balances and intra group transactions between the entities within the Group are fully eliminated.

Non Controlling Interests in the results and equity of subsidiaries are shown separately in the Consolidated Statement of Profit and Loss, Consolidated Statement of Changes in Equity and Consolidated Balance Sheet respectively.

The difference between the costs of investment in the subsidiaries, over the net assets at the time of acquisition of shares in the subsidiaries is recognised in the consolidated financial statements as Goodwill or Capital reserve as the case may be.

3.2 Property, plant and equipment:

a. Recognition and initial measurement

Property, plant and equipment are stated at their cost of acquisition. The cost comprises purchase price, borrowing cost if capitalisation criteria are met and directly attributable cost of bringing the asset to its working condition for the intended use. Any trade discount and rebates are deducted in arriving at the purchase price.

Subsequent costs are included in the asset's carrying amount or recognised as a separate asset, as appropriate, only when it is probable that future economic benefits associated with the item will flow to the Group and the cost of the item can be measured reliably. All other repair and maintenance costs are recognised in statement of profit and loss.

b. Subsequent measurement (depreciation method, useful lives and residual value)

Property, plant and equipment are subsequently measured at cost less accumulated depreciation and impairment losses. Depreciation on property, plant and equipment is provided on the written down method over the useful life of the assets as prescribed under Part 'C' of Schedule II of the Companies Act, 2013.

Depreciation is calculated on pro rata basis from the date on which the asset is ready for use or till the date the asset is sold or disposed.

The residual values, useful lives and method of depreciation are reviewed at the end of each financial year.

c. De-recognition

An item of property, plant and equipment and any significant part initially recognised is de-recognised upon disposal or when no future economic benefits are expected from its use or disposal. Any gain or loss arising on de-recognition of the asset (calculated as the difference between the net disposal proceeds and the carrying amount of the asset) is recognised in the statement of profit and loss, when the asset is derecognised.

d. Capital work-in-progress

Capital work-in-progress are carried at cost, comprising direct cost and related incidental expenses acquire property, plant and equipment. Assets which are not ready to intended use are also shown under capital work-in-progress.

e. <u>Transition to Ind AS</u>

The Group has elected to measure all its property, plant and equipment at the previous GAAP carrying amount as its deemed cost on the date of transition of Ind AS i.e. April 1, 2018.

3.3 Intangible assets:

a. Recognition and initial measurement

Intangible assets are stated at their cost of acquisition. The cost comprises purchase price including any import duties and other taxes (other than those subsequently recoverable from taxation authorities), borrowing cost if capitalisation criteria are met and directly attributable cost of bringing the asset to its working condition for the intended use.

b. Subsequent measurement (amortisation method, useful lives and residual value)

Intangible assets are amortised over a period of 3 years from the date when the assets are available for use. The estimated useful life (amortisation period) of the intangible assets is arrived basis the expected pattern of consumption of economic benefits and is reviewed at the end of each financial year and the amortisation period is revised to reflect the changed pattern, if any.

c. <u>Transition to Ind AS</u>

The Group has elected to measure all its intangible assets at the previous GAAP carrying amount as its deemed cost on the date of transition of Ind AS i.e. April 1, 2018.

3.4 Revenue Recognition:

a. Sale of assets

Revenue from the sale of assets is recognised when the significant risks and rewards of ownership have passed to the buyer, based on the applicable terms. The Group recognises revenue when the amount of revenue can be reliably measured, it is probable that future economic benefits will flow to the Group and the revenue recognition criteria have been complied.

b. Interest

Interest income from a financial asset is recognised when it is probable that the economic benefits will flow to the Group and the amount of income can be measured reliably. Interest income is accrued on a time basis, by reference to the amortised cost and at the effective interest rate applicable.

c. Dividend income

Dividend income is recognised at the time when the right to receive is established by the reporting date.

d. Miscellaneous income

All other income is recognised on an accrual basis, when there is no uncertainty in the ultimate realisation/collection.

3.5 Borrowing costs:

Borrowing costs that are directly attributable to the acquisition and/or construction of a qualifying asset, till the time such qualifying assets become ready for its intended use, are capitalised. Borrowing cost consists of interest and other cost that the Group incurred in connection with the borrowing of funds. A qualifying asset is one that necessarily takes substantial period of time to get ready for its intended use. All other borrowing costs are charged to the Consolidated Statement of Profit and Loss as incurred basis the effective interest rate method.

3.6 Taxation

Tax expense recognised in Consolidated Statement of Profit and Loss comprises the sum of deferred tax and current tax except to the extent it recognised in other comprehensive income or directly in equity.

Current tax comprises the tax payable or receivable on taxable income or loss for the year and any adjustment to the tax payable or receivable in respect of previous years. Current tax is computed in accordance with relevant tax regulations. The amount of current tax payable or receivable is the best estimate of the tax

amount expected to be paid or received after considering uncertainty related to income taxes, if any. Current tax relating to items recognised outside profit or loss is recognised outside profit or loss (either in other comprehensive income or in equity).

Current tax assets and liabilities are offset only if there is a legally enforceable right to set off the recognised amounts, and it is intended to realise the asset and settle the liability on a net basis or simultaneously.

Minimum alternate tax ('MAT') credit entitlement is recognised as an asset only when and to the extent there is convincing evidence that normal income tax will be paid during the specified period. In the year in which MAT credit becomes eligible to be recognised as an asset, the said asset is created by way of a credit to the Statement of Profit and Loss and shown as MAT credit entitlement. This is reviewed at each balance sheet date and the carrying amount of MAT credit entitlement is written down to the extent it is not reasonably certain that normal income tax will be paid during the specified period.

Deferred tax is recognised in respect of temporary differences between carrying amount of assets and liabilities for financial reporting purposes and corresponding amount used for taxation purposes. Deferred tax assets are recognised on unused tax loss, unused tax credits and deductible temporary differences to the extent it is probable that the future taxable profits will be available against which they can be used. This is assessed based on the Group's forecast of future operating results, adjusted for significant non-taxable income and expenses and specific limits on the use of any unused tax loss. Unrecognised deferred tax assets are re-assessed at each reporting date and are recognised to the extent that it has become probable that future taxable profits will allow the deferred tax asset to be recovered.

Deferred tax assets and liabilities are measured at the tax rates that are expected to apply in the year when the asset is realised or the liability is settled, based on tax rates (and tax laws) that have been enacted or substantively enacted at the reporting date. The measurement of deferred tax reflects the tax consequences that would follow from the manner in which the Group expects, at the reporting date to recover or settle the carrying amount of its assets and liabilities. Deferred tax assets and liabilities are offset only if there is a legally enforceable right to set off the recognised amounts, and it is intended to realise the asset and settle the liability on a net basis or simultaneously. Deferred tax relating to items recognised outside statement of profit and loss is recognised outside statement of profit or loss (either in other comprehensive income or in equity).

3.7 Employee benefits

Short-term employee benefits

Short-term employee benefits including salaries, short term compensated absences (such as a paid annual leave) where the absences are expected to occur within twelve months after the end of the period in which the employees render the related service, profit sharing and bonuses payable within twelve months after the end of the period in which the employees render the related services and non-monetary benefits for current employees are estimated and measured on an undiscounted basis.

"Post-employment benefit plans are classified into defined benefits plans and defined contribution plans as under:"

Defined contribution plans

The Holding Company has a defined contribution plans namely provident fund, pension fund and employees state insurance scheme. The contributions made by the Holding Company in respect of these plans are charged to the Statement of Profit and Loss.

Defined benefit plans

The following post – employment benefit plans are covered under the defined benefit plans:

Gratuity Fund

The Holding Company provides for gratuity, a defined benefit retirement plan covering eligible employees. The Gratuity Plan provides a lump-sum payment to vested employees at retirement, death, incapacitation or termination of employment, of an amount based on the respective employee's salary and the tenure of

employment with the Company. The calculation of defined benefit obligations is performed annually by a qualified actuary using the projected unit credit method.

Remeasurement gains and losses arising from experience adjustments and changes in actuarial assumptions are recognized in the period in which they occur, directly in other comprehensive income.

Other long-term employee benefits

The Company also provides the benefit of compensated absences to its employees which are in the nature of long-term employee benefit plan. Liability in respect of compensated absences becoming due and expected to availed after one year from the Balance Sheet date is estimated in the basis of an actuarial valuation performed by an independent actuary using the projected unit credit method as on the reporting date. Actuarial gains and losses arising from past experience and changes in actuarial assumptions are charged to Statement of Profit and Loss in the year in which such gains or losses are determined.

3.8 Impairment of Assets

The Group assesses at each Balance Sheet date whether there is any indication that an asset may be impaired. For the purposes of assessing impairment, the smallest identifiable group of assets that generates cash inflows from continuing use that are largely independent of the cash inflows from other assets or group of assets, is considered as a cash generating unit. If any such indication exists, the Group estimates the recoverable amount of the asset. The recoverable amount is the higher of an asset's fair value less costs of disposal and value in use. If such recoverable amount of the asset or the recoverable amount of the cash generating unit to which the asset belongs is less than its carrying amount, the carrying amount is reduced to its recoverable amount. The reduction is treated as an impairment loss and is recognised in the Statement of Profit and Loss. If at the Balance Sheet date there is an indication that a previously assessed impairment loss no longer exists or may have decreased, the recoverable amount is reassessed and the asset is reflected at the recoverable amount.

3.9 Financial instruments

A Financial instrument is any contract that gives rise to financial asset of one entity and a financial liability or equity instrument of another party.

I. Financial Assets

a. Initial recognition:

The Group classifies financial instruments, or their component parts, on initial recognition as a financial asset, a financial liability or an equity instrument in accordance with the substance of the contractual arrangement. Financial instruments are recognized when the Group becomes a party to the contractual provisions of the instrument. Financial instruments are recognized initially at fair value plus transactions costs that are directly attributable to the acquisition or issue of the financial instrument, except for financial assets at fair value through statement of profit and loss, which are initially measured at fair value, excluding transaction costs (which is recognized in statement of profit and loss).

b. Subsequent measurement:

- i. <u>Financial assets carried at amortized cost (AC)</u>: A financial asset is subsequently measured at amortized cost if it is held within a business model whose objective is to hold the asset in order to collect contractual cash flows and the contractual terms of the financial asset give rise on specified dates to cash flows that are solely payments of principal and interest on the principal amount outstanding.
- ii. <u>Financial assets at fair value through other comprehensive income (FVTOCI)</u>: All equity instruments are measured at fair value. Equity instruments held for trading is classified as FVTPL. For all other equity instruments, the Group may make an irrevocable election to present subsequent changes in the fair value in OCI. The Group makes such election on an instrument by-instrument basis.

If the Group decides to classify an equity instrument as FVTOCI, then all fair value changes on the instrument, excluding dividend are recognised in OCI. There is no recycling of the amount from OCI

to statement of profit and loss, even on sale of the instrument. However, the Group may transfer the cumulative gain or loss within the equity.

iii. <u>Financial assets at fair value through statement of profit and loss (FVTPL) Equity instruments:</u> Equity instruments included within the FVTPL category are measured at fair value with all changes recognized in the Statement of Profit & Loss.

c. De-recognition:

A Financial Asset (or where applicable, part of financial asset) is primarily derecognized when the contractual right to receive cash flows from the asset has expired or the Group has transferred its right to receive cash flow from the financial asset and consequently all the risks and rewards of ownership of the asset to third party.

d. Impairment of financial assets:

The Group recognizes loss allowance using the expected credit loss (ECL) model for the financial assets which are not fair valued through Consolidated Statement of Profit and Loss. Loss allowance for trade receivables with no significant financing component is measured at an amount equal to life time ECL. For all other financial assets, expected credit loss are measured at an amount equal to the twelve month ECL, unless there has been a significant increase in credit risk from initial recognition in which case those are measured at lifetime ECL.

II. Financial Liabilities

a. Initial recognition and measurement:

All financial liabilities are recognized initially at fair value and in case of loans and borrowings and payables, net of directly attributable cost. The Group's financial liabilities include trade and other payable and loans and borrowings.

b. Subsequent measurement:

Financial liabilities are subsequently carried at amortized cost using the effective interest method. For trade and other payables maturing within one year from the balance sheet date, the carrying amounts approximate fair value due to the short maturity of these instruments.

After initial recognition, interest bearing loans and borrowings are subsequently measured at amortized cost using the effective interest rate (EIR) method. Gains and losses are recognized in statement of profit and loss when liabilities are de-recognized. Amortized cost is calculated by taking into account any discount or premium on acquisition and fees or costs that are an integral part of the EIR. The EIR amortization is included as finance cost in the statement of profit and loss. Short term borrowings maturing within one year from the balance sheet date are measured at fair value at the balance sheet date due to short maturity.

c. De-recognition:

A financial liability is derecognized where the obligation under the liability is discharged or cancelled or expires where an existing financial liability is replaced by another from the same lender on substantially different terms, or the terms of an existing liability are substantially modified. Such an exchange or modification is treated as the de-recognition of the original liability and the recognition of new liability. The difference in the respective carrying amounts is recognized in the statement of Profit and Loss.

III. Reclassification of financial assets and liabilities

Group determines the classification of financial assets and liabilities on initial recognition. After initial recognition, no reclassification is made for financial assets and financial liabilities.

IV. Offsetting of financial instruments

Financial assets and financial liabilities including derivative instruments are offset and the net amount is reported in the Balance sheet, if there is a currently enforceable legal right to offset the recognized amounts

and there is an intention to settle on a net basis or to realize the assets and settle the liabilities simultaneously

V. Fair value measurement

Fair value is a market-based measurement, not an entity-specific measurement. Under Ind AS, fair valuation of financial instruments is guided by Ind AS 113 "Fair Value Measurement" (Ind AS - 113). For some assets and liabilities, observable market transactions or market information might be available. For other assets and liabilities, observable market transactions and market information might not be available. However, the objective of a fair value measurement in both cases is the same to estimate the price at which an orderly transaction to sell the asset or to transfer the liability would take place between market participants at the measurement date under current market conditions (i.e. an exit price at the measurement date from the perspective of a market participant that holds the asset or owes the liability).

Three widely used valuation techniques specified in the said Ind AS are the market approach, the cost approach and the income approach which have been dealt with separately in the said Ind AS.

Each of the valuation techniques stated as above proceeds on different fundamental assumptions, which have greater or lesser relevance, and at times there is no relevance of a particular methodology to a given situation. Thus, the methods to be adopted for a particular purpose must be judiciously chosen. The application of any particular method of valuation depends on the Company being evaluated, the nature of industry in which it operates, the Company's intrinsic strengths and the purpose for which the valuation is made.

In determining the fair value of financial instruments, the Group uses a variety of methods and assumptions that are based on market conditions and risks existing at each balance sheet date.

The Group uses the following hierarchy for determining and disclosing the fair value of financial instruments by valuation technique:

Level 1: Quoted prices (unadjusted) in active markets for identical assets or liabilities.

Level 2: Inputs other than quoted prices included within Level 1 that are observable for the asset or liability, either directly or indirectly.

Level 3: Inputs for the assets or liabilities that are not based on observable market data (unobservable inputs)

3.10 Cash and cash equivalents

Cash and cash equivalents comprise cash on hand (including imprest), demand deposits and short-term highly liquid investments (certificate of deposits and commercial paper) that are readily convertible into known amount of cash and which are subject to an insignificant risk of changes in value. The Group has netted off the balance of bank overdraft with cash and cash equivalents for consolidated cash flow statement.

3.11 Provisions, contingent assets and contingent liabilities

Provisions are recognised only when there is a present obligation, as a result of past events, and when a reliable estimate of the amount of obligation can be made at the reporting date. These estimates are reviewed at each reporting date and adjusted to reflect the current best estimates. Provisions are discounted to their present values, where the time value of money is material.

"Contingent liability is disclosed for:

- Possible obligations which will be confirmed only by future events not wholly within the control of the Group or
- Present obligations arising from past events where it is not probable that an outflow of resources will be required to settle the obligation or a reliable estimate of the amount of the obligation cannot be made."

Contingent assets are neither recognised nor disclosed except when realisation of income is virtually certain, related asset is disclosed.

3.12 Leases

As a lessee

At the inception of each lease, the lease arrangement is classified as either a finance lease or an operating lease, based on the substance of the lease arrangement.

Finance leases

Assets leased by the Group in its capacity as lessee where substantially all the risks and rewards of ownership vest in the Group are classified as finance leases. A finance lease is recognised as an asset and a liability at the commencement of the lease, at the lower of the fair value of the asset and the present value of the minimum lease payments.

Minimum lease payments made under finance leases are apportioned between finance charges and reduction of the lease liability. The Finance expense is allocated to each period during the lease term so as to produce a constant periodic rate of interest on the remaining balance of the liability.

A leased asset is depreciated over the useful life of the asset. However, if there is no reasonable certainty that the Group will obtain ownership by the end of the lease term, the asset is depreciated over the shorter of the estimated useful life of the asset and the lease term.

Operating leases

Leases in which the lessor does not transfer substantially all the risks and rewards of ownership of an asset to the lessee are classified as operating leases. Lease rental are charged to statement of profit and loss on straight line basis except where scheduled increase in rent compensates the lessor for expected inflationary costs.

3.13 Earnings per share

Basic earnings per share is calculated by dividing the net profit or loss for the period attributable to equity shareholders (after deducting attributable taxes) by the weighted average number of equity shares outstanding during the period. The weighted average number of equity shares outstanding during the period is adjusted for events including a bonus issue.

For the purpose of calculating diluted earnings per share, the net profit or loss (interest and other finance cost associated) for the period attributable to equity shareholders and the weighted average number of shares outstanding during the period are adjusted for the effects of all dilutive potential equity shares.

3.14 Segment reporting

The Group identifies segment basis of the internal organisation and management structure. The operating segments are the segments for which separate financial information is available and for which operating profit/loss amounts are regularly reviewed by the CODM ('chief operating decision maker') and in assessing performance. The accounting policies adopted for segment reporting are in line with the accounting policies of the Group. Segment revenue, segment expenses, segment assets and segment liabilities have been identified to segments on the basis of their relationship with the operating activities of the segment.

3.15 Government grants

Grants and subsidies from the government are recognised when there is reasonable assurance that (i) the Group will comply with the conditions attached to them, and (ii) the grant/subsidy will be received.

Grant or subsidy relates to revenue, it is recognised as income on a systematic basis in profit or loss over the periods necessary to match them with the related costs, which they are intended to compensate.

3.16 Significant management judgment in applying accounting policies and estimation uncertainty

The preparation of the consolidated financial statements in conformity with Ind AS requires the management to make estimates and assumptions considered in the reported amounts of assets and liabilities (including contingent liabilities) and the reported income and expenses during the year. The management believes that

the estimates used in preparation of the consolidated financial statements are prudent and reasonable. Future results could differ due to these estimates and the differences between the actual results and the estimates are recognised in the periods in which the results are known / materialise.

a. Fair Valuation:

Some of the Group's assets and liabilities are measured at fair value for financial reporting purposes. In estimating the fair value of an asset and liability, the Group uses market observable data to the extent it is available. When Level 1 inputs are not available, the Group engages third party qualified external valuers to establish the appropriate valuation techniques and inputs to the valuation model. Such valuations are based on existing circumstances and assumptions about future developments which may change due to market changes or circumstances arising that are beyond the control of the Group which may have impact on such valuations.

b. Expected Credit Loss:

When determining whether the risk of default on a financial instrument has increased significantly since initial recognition, the Group considers reasonable and supportable information that is relevant and available without undue cost or effort. This includes both quantitative and qualitative information and analysis, based on the Group's historical experience and credit assessment and including forward-looking information.

c. Impairment loss in Investments carried at cost:

The Group conducts impairment reviews of investments whenever events or changes in circumstances indicate that their carrying amounts may not be recoverable or tests for impairment annually. Determining whether an asset is impaired requires an estimation of the recoverable amount, which requires the Group to estimate the value in use based on future cash flows and a suitable discount rate in order to calculate the present value.

d. Useful life of Assets:

Depreciation on property, plant and equipment is derived after determining an estimate of an asset's expected useful life and the expected residual value at the end of its life. The useful lives and residual values of Group's assets are determined by management at the time the asset is acquired and reviewed periodically, including at each financial year end. The lives are based on historical experience with similar assets as well as anticipation of future events, which may impact their life, such as changes in technology.

e. Deferred Taxes

Deferred tax is recorded on temporary differences between the tax bases of assets and liabilities and their carrying amounts, at the rates that have been enacted or substantively enacted at the reporting date. The ultimate realization of deferred tax assets is dependent upon the generation of future taxable profits during the periods in which those temporary differences and tax loss carry-forwards become deductible. The Group considers the expected reversal of deferred tax liabilities and projected future taxable income in making this assessment. The amount of the deferred tax assets considered realizable, however, could be reduced in the near term if estimates of future taxable income during the carry forward period are reduced.

Particula	urs	As at 31.03.2023	(Rs. in Lacs) As at 31.03.2022
Note 4:	Cash and cash equivalents		
	Cash on hand	38.41	8.41
	Balance with banks in current account	0.09	3.79
	Total	38.50	12.20
Note 5:	Bank balances other than Cash and cash equivalents		
	Earmarked balances (unpaid dividend account)	0.64	2.06
	Fixed deposit with banks (with original maturity more than 3 months)	9.39	43.36
	Total	10.02	45.42
	No amount out of unpaid dividend is required to be transferred to Investor Education & Prote	ction Fund	
Note 6:	Trade Receivables		
	Unsecured, considered good	1.105.20	1 220 44
	Sundry debtors	1,185.20	1,338.44
	Total	1,185.20	1,338.44
	(Refer Note no. 43 for Trade Receivable Ageing Schedule)		
Note 7:	Loans		
	At cost	600.25	200.72
	Loan repayable on demand Loans to Employees	690.25 1.99	399.73 2.86
	Loans to Others	0.01	0.01
	Total	692.25	402.59
	Loans in India		
	(i) Public sector (ii) Others	692.25	402.59
	(ii) Others	692.25	402.59
Note 8:	Investments		
(A)	At cost:		
	Unquoted: Investments in fully paid equity instruments: Investment in Shares of Other Companies:		
	10000(March 31, 2022 : 10000) Equity shares of face valur of Rs.10/- each of		
	A&G Accelerators Private Limited	1.00	1.00
	736875(March 31, 2022 : 736875) Equity shares of face value of Rs.10/- each		
	of Shree Narayan Silk House Private Limited	147.38	147.38
	40000(March 31,2022 : 40000) Equity shares of face value of Rs.10/- each of Mangal Savitri Investment Private Limited	46.00	46.00
	4550(March 31,2022 : 4550) Equity shares of face value of Rs.10/- each of	40.00	40.00
	Kuntunath Merchants Private Limited	434.98	434.98
	Max Life - Growth Super Fund *	17.00	-
	Investments in Government securities	-1.1-	
	National Saving Certficates*	0.23	0.23
	* stands in the name of one of the directors		
	Other non-current investment	2.05	2.05
	Silver bar (A)	3.05 649.63	3.05 632.63
(B)	At FVTPL		
. /	Quoted: Investments in fully paid equity instruments:	-	-
	(B) —		
	Total	649.63	632.63
(i)	Investments in India	649.63	632.63
(ii)	Investments outside India	-	-
		649.63	632.63

(Rs. in Lacs)

Particulars	As at 31.03.2023	As at 31.03.2022
Note 9: Other financial assets		
Interest accrued	0.83	1.71
Security Deposit	31.67	16.21
Other Receivables	0.24	0.24
Balance with Statutory Authorities	135.00	134.62
Total	167.75	152.78
Note 10: Inventories		
Raw Materials and components	364.29	331.76
Shares and Securities	32.75	43.29
Stock in trade	48.47	82.17
Finished goods	395.36	347.27
Stores, spares and Consumables	60.12	57.21
Total	900.99	861.70

 $Stock\ includes\ 105000\ shares\ of\ Vakrangee\ limited\ not\ found\ in\ the\ Demat\ Holding\ statement\ .$

Note II: Deferred tax assets(net)

Total	571.05	576.07
Investments at Fair value	,	
-		
Difference between book and tax depreciation	43.39	38.28
Deferred Tax Liabilities:		
Investments at Fair value		-
Provision for Standard Asset	1.05	0.76
,		
Gratuity	0.91	1.12
MAT Credit Entitlement*	613.37	613.37
Deferred Tax Assets:		
- 6 1- 1		

^{*}As per Ind AS 12, the Company has considered MAT entitlement credit as deferred tax asset being unused tax credit entitlement.

The movement in deferred tax assets and liabilities during the year ended March 31, 2022 and March 31, 2023:

	As at		As at		As at
	01.04.2021		31.03.2022		31.03.2023
Particulars	Deferred Tax	Credit/(charge)	Deferred Tax	Credit/(charge)	Deferred Tax
	Asset/	in statement of	Asset/	in statement of	Asset/
	(Liabilities)	Profit and Loss	(Liabilities)	Profit and Loss	(Liabilities)
Provision for Standard Asset	0.75	0.02	0.76	0.29	1.05
Provision for Gratuity	1.00	0.12	1.12	(0.21)	0.91
PPE	(55.45)	17.17	(38.28)	(5.11)	(43.39)
Investments at Fair value	(0.00)	0.00	-	-	-

Note 12: Property, plant and equipment

(Rs. in Lacs)

		Office	Factory	Plant &	Furniture &		Office		Electric	
Gross carrying amount	Land	Premises	Building	Machinery	Fixtures	Vehicle	Equipments	Computers	Equiptment	TOTAL
Balance as at March 31, 2021	173.33	7.46	206.28	648.34	42.24	80.57	43.71	10.87	1.93	1,214.73
Additions			3.46	2.24	0.80	4.73	6.63	0.75	,	18.61
Disposals			-	-	2	3.74	2	*		3.74
Balance as at March 31, 2022	173.33	7.46	209.73	650.59	43.05	81.56	50.34	11.62	1.93	1,229.61
Additions	-		-	235.46	8.32	17.43	6.08			267.29
Disposals			-	-	2	~	2	*		
Balance as at March 31, 2023	173.33	7.46	209.73	886.05	51.37	98.99	56.41	11.62	1.93	1,496.90
Accumulated depreciation										
Balance as at April 1, 2021	-	1.07	20.57	159.16	12.10	63.99	34.94	10.47	1.93	304.23
Depreciation charge for the year		0.36	7.12	56.81	4.64	5.21	6.30	0.50		80.92
Adjustment on account of disposals	-	-	-	,	~	2.78	2	-	-	2.78
Balance as at March 31, 2022	,	1.42	27.69	215.97	16.74	66.41	41.24	10.96	1.93	382.36
Depreciation charge for the year	,	0.36	7.07	71.73	5.14	5.45	3.95	0.57	*	94.26
Adjustment on account of disposals	-	-	-	/	/	-	-	~	-	-
Balance as at March 31, 2023	,	1.78	34.76	287.69	21.88	71.86	45.18	11.54	1.93	476.62
Net block										
Balance as at March 31, 2022	173.33	6.04	182.05	434.62	26.30	15.15	9.10	0.66		847.24
Balance as at March 31, 2023	173.33	5.68	174.97	598.36	29.48	27.13	11.23	0.09	,	1,020.28

Note 13: Intangile assets

	Computer	
Gross carrying amount	Software	TOTAL
Balance as at April 1, 2021	34.81	34.81
Additions / Disposals		-
Balance as at March 31, 2022	34.81	34.81
Additions / Disposals		-
Balance as at March 31, 2023	34.81	34.81
Accumulated depreciation		
Balance as at April 1, 2021	34.81	34.81
Depreciation charge for the year		-
Balance as at March 31, 2022	34.81	34.81
Depreciation charge for the year		,
Balance as at March 31, 2023	34.81	34.81
Net block		
Balance as at March 31, 2022	,	-
Balance as at March 31, 2023		2

Note 14: Capital Work-in-Progress

	Plant &				
Costs	Machinery	Total			
As at April 1, 2022	234.77	234.77			
Additions	874.31	874.31			
Capitalised During the year	234.77	234.77			
As at March 31, 2023	874.31	874.31			
	Amount in CWIP for a period of				
CWIP	Less than 1	1-2 years	2-3 years	More than 3	Total
	year	1-2 yca18	2°3 years	years	
Project in progress	874.31	,	,	,	874.31
Project temporarily suspended	-	,	,		-

	the Consolidated financial statements for the year ended 31st March 2023		(Rs. in Lacs)
Particula	re	As at	As at
		31.03.2023	31.03.2022
Note 15:	Other Non- financial assets		
	Prepaid Expenses	4.44	0.91
	Misc. Expenses	5.74	5.74
	Others	12.62	8.99
	Other Advances given	178.15	9.74
	Total	200.94	25.39
Note 16 :	Payables		
	Trade Payables		
	Total outstanding dues of micro enterprises and small enterprises	-	-
	Total outstanding dues of creditors other than micro and small enterprises	548.97	740.71
		548.97	740.71
	Other Payables		
	Total outstanding dues of micro enterprises and small enterprises	-	-
	Total outstanding dues of creditors other than micro and small enterprises		-
	Total	548.97	740.71
	(Refer Note no. 44 for Trade Payable Ageing Schedule)		
Note 17:	Borrowings		
	Secured Loans		
	Term Loans		
	Term Loans from banks	731.32	86.06
	Loans repayable on demand from banks:		
	Working Capital Loan	662.05	486.55
	Unsecured Loans		
	Loan from related parties (Refer Note no. 33)	765.98	533.78
	Other loan repayable on demand	0.95	-
	Total	2,160.30	1,106.38
	Borrowings in India	2,160.30	1,106.38
	Borrowings outside India		
		2,160.30	1,106.38
	Terms of Repayment and Security details of Term Loans:		· · · · · · · · · · · · · · · · · · ·

			HDFC AUTO	HDFC AUTO
Name of the Bank	AXIS BANK	AXIS BANK	LOAN	LOAN
Type of Loan	Term Loan	Term Loan	Vehicle Loan	Vehicle Loan
Loan Account No.	52450564	97121421	120709601	140000676
Amount sanctioned	8,25,00,000	1,45,00,000	4,21,761	15,80,902
Amount availed	6,63,10,887	1,45,00,000	4,21,761	15,80,902
Sanction Date	31-08-2022	31-12-2019	05-09-2021	29.03.2023
Total No.of Instalments	42	42	60	60
No.of Instalments paid	0	15	19	0
No.of balance Instalments to be paid	42	27	41	60
Amount of Instalment	1145830	268000	8522	32625
Repayment Type	Monthly	Monthly	Monthly	Monthly

- Nature of Security

 1. Term Loans from Axis bank is secured by way of Equitable Mortgage of Industrial Property situated at Ludhiana.
- 2. Personally guaranteed by two directors of the company.
- 3. Vehicle loan is secured by hypothecation of specific vehicles acquired from the loan.

Note 18:	Other financial liabilities		
Note 16.	Payable to related parties (Refer Note no. 33)	39.24	19.18
	Advance from Customers	9.20	85.78
	Unpaid dividends	0.64	2.06
	Total	49.07	107.02
Note 19 :	Current tax liabilites(net)		
	Provision for income tax(net)	46.08	15.58
	Total	46.08	15.58
Note 20:	Provisions		
	Provision for employee benefits(Gratuity)	2.26	2.23
	Provision for Standard assets	4.19	3.04
	Total	6.45	5.27
Note 21:	Other Non-financial liabilites		
	Statutory dues payable	6.15	4.08
	Outstanding expenses	51.19	33.94
	Total	57.34	38.02

(Rs. in Lacs)

Particulars	As at 31.03.20	As at 31.03.2023		22
Note 22: Equity share capital				
	Numbers	Amount	Numbers	Amount
Authorised				
Equity shares of Rs. 10/- each	30000000	3,000.00	30000000	3,000.00
Total	<u> </u>	3,000.00		3,000.00
Issued, subscribed and paid-up				
Equity shares of Rs. 10/- each fully paid up	19635000	1,963.50	19635000	1,963.50
Total	<u> </u>	1,963.50	_	1,963.50

2.a Reconciliation of number of equity shares outstanding at the beginning and at the end of the year:

Particulars	Numbers	Amount	Numbers	Amount
At the beginning of the year	19635000	1,963.50	19635000	1,963.50
Add: Equity shares issued on conversion of warrants	0	-	0	2
Allotted as fully paid by way of Bonus Shares	0	-	0	~
At the end of the year	19635000	1,963.50	19635000	1,963.50

2.b The company has issued only one class of equity shares having a par value of Rs.10/- per share. Each shareholder is entitled to one vote per share. The dividend proposed by the board of directors is subject to the approval of shareholders, except in case of interim dividend. In the event of liquidation, the equity shareholders are eligible to receive the remaining assets of the company, after distribution of preferential amounts, in proportion of their shareholding.

2.c Shareholders holding more than 5% of share capital at the end of the year:

Name of shareholders	Numbers	% of Holding	Numbers	% of Holding
Shri Ramakant Gaggar	37,57,670	19.14	37,57,670	19.14
Shri Suresh Gaggar	30,73,205	15.65	32,60,021	16.60

2.d Details of Shareholding of Promoters at the beginning and at the end of the year

Name of Promoter	As at 3	31.03.2023	As at 3	1.03.2022	% Change
Name of Promoter	No. of Share	% of Total Shares	No. of Share	% of Total Shares	during the
Rama Kant Gaggar	37,57,670	19.14	37,57,670	19.14	0.00
Suresh Gaggar	28,49,259	14.51	28,63,131	14.58	0.07
Navratan Gaggar	9,15,075	4.66	9,15,075	4.66	0.00
Indira Suresh Gaggar	9,00,532	4.59	9,00,532	4.59	0.00
Suresh Gaggar HUF	2,23,946	1.14	3,43,200	1.75	0.61
Kartik Gaggar	-	-	2,31,351	1.18	1.18
Sarika Gaggar	-	2	47,468	0.24	0.24
Swati Kartik Gaggar	-	-	26,466	0.13	0.13
TOTAL	86,46,482	44.04	90,84,893	46.27	2.23

Particula	re	As at 31.03.20	123	As at 31.03.20	(Rs. in Lacs)
	Other equity	As at 31.03.20	123	As at 31.03.20	122
1,000 23 .	Reserve fund in terms of Section 45-IC(1) of RBI Act,1934				
	Balance at the beginning of the year			_	
	Add:- Transferred from surplus in Statement of Profit or loss	37.13		2	
	Balance at the end of the year		37.13		-
	Securities Premium account				
	Balance at the beginning of the year	4,546.49		4,546.49	
	Add: on account of issue of equity shares on				
	conversion of share warrants	-		-	
	Less: Bonus shares issued			-	
	Balance at the end of the year		4,546.49		4,546.49
	Retained Earnings				
	Balance at the beginning of the year	(3,647.37)		(3,475.10)	
	Add : Profit (loss) after tax for the year	284.23		(172.27)	
	Balance at the end of the year		(3,363.14)		(3,647.37)
	Less: Appropriations				
	Transfer to Reserve fund u/s 45-IC(1) of RBI,act	37.13		-	
	Proposed Dividend	-		-	
	Tax on Proposed Dividend	-		-	
	Profit /loss on Sale of Subsidary		(37.13)	~	2
	Money received against share warrants				
	Balance at the beginning of the year	-		-	
	Conversion of share warrants into equity share				
	capital	-		-	
	Balance at the end of the year		_		-
	Capital Reserve on Consolidation		49.48		49.48
	OTHER RESERVES				
	Other Comprehensive income				
	Balance at the beginning of the year	2.73		1.54	
	Add: Movement in OCI (Net) during the year	0.40		0.95	
	Less: Tax on above	0.21		(0.24)	
	Balance at the end of the year		2.92		2.73
	Total	_	1,235.75	_	951.33
	Iotai		1,200,10		371.33

Nature and purpose of reserve:

Securities premium

Securities premium represents premium received on issue of shares. The amount is utilised in accordance with the provisions of the Companies Act 2013.

Reserve fund u/s 45-IC(1) of RBI,1934

The reserve is created as per the provision of Section 45(IC) of Reserve Bank of India Act, 1934. This is a restricted reserve and no appropriation can be made from this reserve fund except for the purpose as may be prescribed by Reserve Bank of India.

Retained Earnings

Retained earnings generally represents the undistributed profits/ amount of accumulated earnings of the company and includes remeasurement gains/losses on defined benefit obligations.

Particulars	For the year ended 31.03.2023	(Rs. in Lacs) For the year ended 31.03.2022
Note 24: Interest Income		
On Financial Assets measured at Amortised Cost		
Interest on Loans	35.27	28.89
Interest on deposits with Banks	0.38	4.45
Interest on Electricity deposit	-	~
) (; 1]		0.40
Miscellaneous income	~ 00	0.40
Items wrongly classified as Expenses last year instead of Investment	5.00	
Total	40.65	33.74
Note 25: Other Income		
Provision against Standard assets of NBFC's written back		10.20
Commission / Brokerage		10.30
Total		10.30
Note 26: Finance Cost		
On Financial liabilities measured at Amortised Cost		
Interest expense on	24.40	12.76
Loans	24.48	12.76
Bill discounting facility	59.80	2.25
Others	0.00	0.05
Cash Credit Facility	32.91	19.99
Bank Charges	0.38	0.16
Total	117.57	32.97
Total	117.57	32.91
loss (i) On trading portfolio Investments Derivatives Others (ii) On financial instruments designated at fair value through profit or	(6.12) 218.39	13.47 168.12
loss		
(B) Others	-	-
Total Net gain/(loss) on fair value changes	212.27	(181.60)
	-	
Fair Value changes:		
Realised	212.27	181.84
Unrealised		(0.24)
Total	212.27	(181.60)
Note 28: Cost of Material Consumed		
Opening stocks:		
Raw Material		
Yarn	215.00	147.78
Dyes & Chemicals	116.75	117.11
Add : Cost of purchases Raw Material		
Yarn	614.11	827.21
Dyes & Chemicals	862.89	746.71
Less: Closing stock Raw Material		
Yarn	239.19	215.00
Dyes & Chemicals	125.10	116.75
,		
Total	1,444.46	1,507.06

	For the year	(Rs. in Lacs) For the year
Particulars	ended 31.03.2023	ended 31.03.2022
Note 29 : Changes in Inventories		
Opening stocks:		
Stock in trade	125.46	157.44
Finished goods	347.27	236.82
Closing stocks:		
Stock in trade	81.22	125.46
Finished goods	395.36	347.27
Total	(3.85)	(70.40)
rotar	(5.83)	(78.48)
Note 30: Employee benefit expenses		
Salaries and Wages	697.64	569.07
Director Remuneration	30.00	30.00
Contribution to Provident Fund and other funds	11.42	7.27
Staff Welfare Expenses	10.83	8.68
Total	749.88	615.01
Note 31: Other expenses		
Job charges	18.88	48.15
Power and fuel	230.51	217.71
Freight & Cartage Inwards	6.99	5.03
Stores and spares consumed*	793.75	594.98
Repairs & Maintenance(Machinery)	77.85	57.77
Brokerage and Commission	5.00	1.61
Limit processing fee	3.99	0.97
Membership and Subscription	2.40	0.46
Sales Promotion Expenses	0.31	0.39
Advertisement and Publicity	0.86	0.59
Auditors remuneration (Refer Note no. 37)	4.48	4.38
Communication expenses	4.98	4.24
Demat charges	0.12	0.07
GST Expenses	27.48	5.13
General expenses	30.12	97.97
Insurance	0.90	9.13
Legal and professional charges	12.35	12.53
Printing & Stationery Provision for Standard assets	4.01 1.15	3.89 0.06
Packing Expenses	0.10	0.12
Rates and Taxes	3.53	6.27
Repairs and maintenance	10.62	6.04
Share Trading Expenses & STT	169.54	11.07
Travelling and Conveyance	23.12	24.18
Donation	1.79	0.63
Net Foreign exchange loss (gain)	(0.85)	0.06
Total	1,433.98	1,113.45
* All stores and spares consumed are indigenous in nature		_,

^{*} All stores and spares consumed are indigenous in nature.

Note 32: Employee benefits expense

The Company has adopted Indian Accounting Standard (Ind AS) - 19 on Employee Benefit as under

(a) Defined contribution plan

The Company makes contributions, determined as a specified percentage of employee salaries, in respect of qualifying employees towards Provident Fund, which is a defined contribution plan. The Company has no obligations other than to make the specified contributions. The contributions are charged to the Statement of

Contribution to defined contribution plan recognised, charged off for the year, are as under:

		(Rs. in Lacs)
	2022-2023	2021-2022
Employer's contribution to provident fund	2.26	2.23

(b) Defined benefit plan:

Leave Encashment: During the year 2022-23, the amount paid to employees as leave encashment is Rs. NIL

Gratuity:

The employee's gratuity scheme is non -fund based. The present value of obligation is determined based on actuarial valuation using the Projected Unit Credit Method, which recognizes each period of service as giving rise to additional unit of employee benefit entitlement and measures each unit separately to build up the final

(Rs in Lacs)

I) Reconciliation of defined benefit obligation

		(ICS. III Lacs)
	2022-2023	2021-2022
Defined Benefit obligation at beginning of the year	2.23	2.71
Current service cost	0.28	0.28
Interest cost	0.15	0.18
Benefits paid	~	-
Components of Actuarial (gains)/losses on obligations	~	-
due to demographic assumptions	~	-
- due to financial assumptions	(0.09)	(0.03)
- due to experience adjustments	(0.32)	(0.91)
Past service cost		-
Defined Benefit obligation at year end	2.26	2.23

II) Net liability / (asset) recognised in the balance sheet

		(Rs. in Lacs)
	2022-2023	2021-2022
Present value of defined benefit obligation	2.26	2.23
Fair value of plan assets	-	
Net liability / (asset)	2.26	2.23
Less: Unrecognised past service cost	-	
Liability / (asset) recognised in the balance sheet	2.26	2.23
Of which short term defined benefit obligation at end of the year	0.07	0.06

III) Expenses recognized during the year

		(Rs. in Lacs)
	2022-2023	2021-2022
Current service cost	0.28	0.28
Interest cost	0.15	0.18
Defined benefit cost included in	0.43	0.47
Remeasurements of the net defined benefit plans-	(0.40)	(0.95)
Defined benefit cost included in Other Comprehensive Income	(0.40)	(0.95)
Total defined benefit recognized in Statement of profit	0.03	(0.48)

Notes to the Consolidated financial statements for the year ended 31st March 2023

IV) Actuarial assumptions

_	2022-2023	2021-2022
Salary growth rate	7.50%	7.50%
Discount rate	7.44%	7.00%
Withdrawal rate		
Up to 25 years	10.00%	10.00%
25 to 35 years	6.00%	6.00%
35 to 45 years	4.00%	4.00%
45 to 55 years	2.00%	2.00%
55 years & above	1.00%	1.00%
	IALM 2012-14	IALM 2012-14
Mortality Rate	(Ult.)	(Ult.)

V) Sensitivity analysis for gratuity liability

The following table summarizes the impact in percentage terms on the reported defined benefit obligation at the end of the reporting period arising on account of an increase or decrease in the reported assumption by 50 basis points.

Particulars	31 Mai	rch 2023	31 Mar	ch 2022
Particulars	Increase	Decrease	Increase	Decrease
Discount rate (50 bps movement)	-4.12%	4.39%	-4.52%	4.84%
Rate of increase in salaries (50bps movement	4.36%	-4.14%	4.79%	-4.52%

The above Sensitivity analysis is performed by varying a single parameter while keeping all the other parameters unchanged. Sensitivity analysis fails to focus on the interrelationship between underlying parameters. Hence, the results may vary if two or more variables are changed simultaneously. The method used does not indicate anything about the likelihood of change in any parameter and the extent of the change if any.

Sub Note: No provision has been made for accrued liability in respect of gratuity payable to employees by the Subsidiary Company "Sukartik Clothing Pvt. Ltd.

Note 33: Related Party Disclosures:

I) Names of related parties and description of relationships

a) Key Managerial Personnel (KMP)

Suresh Gaggar Chairman

Ramakant Gaggar Managing Director Navratan Gaggar Executive Director

Kumkum Shah Company Secretary (Resigned on 10th October, 2022)
Shipra Rathi Company Secretary (Appointed on 11th October, 2022)

Sanjay Ravindra Raut CFO

b) Other Directors

Sandhya Lotlikar Independent Director Vishnu Kant Bhangadia Independent Director Shyam Taaparia Independent Director

d) Other related parties with whom transactions have taken place during the year

Alaukik Mines & Power Private Limitec Entity controlled by Director Minex Explore Pvt. Ltd. Entity controlled by Director

Anandmangal Fintrade Limited Entity controlled by Director's relative

Vatsal Vastraa Private Limited Entity controlled by Director

Notes to the Consolidated financial statements for the year ended 31st March 2023

II) Transactions during the year and balances outstanding as at year end with the related parties are as follows:

(Rs. in Lacs)

			(Rs. in Lacs)
Particulars		Volume of T	
		2022-2023	2021-2022
LOAN TAKEN / (REPAYMENTS	SMADE)	560.00 [47.00
Suresh Gaggar		560.80 (408.80)	47.00 (25.00)
Alaukik Mines & Power Private Li	mited	59.00 (79.00)	20.00
Minex Explore Private Limited		45.00 (34.00)	203.00 (18.00)
Sarika Gaggar		1.40	(16/6-6)
Vatsal Vastraa Private Limited		216.09	
PURCHASE		210.07	
Minex Explore Private Limited		646.25	
Ramakant Gaggar		0.18	
SALE			
Minex Explore Private Limited		646.25	
Ramakant Gaggar		0.18	
Remuneration to KMP Salary to Director Salary to CFO		30.00 4.74	0.00 5.08
Salary to Company secretary		1.94	1.80
outstanding balances with related pa	arties in ordinary course of business:		
Name of Related Party	Nature of balance	As at 31.03.2023	As at 31.03.2022
Sarika Gaggar	Borrowings		1.40
Suresh Gaggar	Borrowings	292.00	140.00
Alaukik Mines & Power Private Li		-	20.00
Sukartik Clothing Private Limited		357.51	357.51
Minex Explore Private Limited	Borrowings	256.88	245.88
Ramakant Gaggar	Borrowings	1.00	-
CFO	Remuneration	-	-
Company Secretary	Remuneration	-	-
Navratan Gaggar	Remuneration	36.83	9.48
Vatsal Vastraa Private Limited	Borrowings	216.09	125.49
ompensation of Key management p	ersonnel	As at 31.03.2023	As at 31.03.2022
hort-term benefits		36.68	6.88
ost employment benefits*		-	2

^{*} Remuneration does not include gratuity as employee wise break up is not available.

Note:

¹⁾ Related party relationship is identified by the Company and relied upon by the auditors.

²⁾ Figure in the brackets pertains to previous year.

Note 34: Capital Management

The primary objective of the Group's capital management is to ensure that it maintains a healthy capital ratio in order to support its business and maximise shareholder value, the Group's objective when managing capital is to safeguard their ability to continue as a going concern so that they can continue to provide returns for shareholders and benefits for other stake holders.

The Group is focused on keeping strong total equity base to ensure independence, security, as well as a high financial flexibility for potential future borrowings, if required without where the risk profile of the Group

Particulars	As at	As at
	31.03.2023	31.03.2022
Net Debt *	2,112.61	1,050.47
Total Equity	1,963.50	1,963.50
Net debt to equity ratio	1.08	0.53

^{*} Net debt includes borrowings other than debt securities + interest accrued - cash and cash equivalents - bank balances other than cash and cash equivalents.

No changes were made in the objectives, policies and processes of capital management during the year.

Note 35: Financial Instruments

A. Financial assets and Liabilities

The carrying amounts and fair values of financial instruments by category are as follows:

Particulars	Note	As at 31.03.2023	As at 31.03.2022
Financial assets measured at fair value			
Investments measured at :			
(i) Fair value through other comprehensive Income	Note 8	-	-
(ii) Fair value through profit and loss	Note 8	-	_
Financial assets measured at amortised cost			
Cash and cash equivalents	Note 4	38.50	12.20
Bank balances other than cash	Note 5	10.02	45.42
Trade receivables	Note 6	1,185.20	1,338.44
Loans	Note 7	692.25	402.59
Investments	Note 8	649.63	632.63
Other Financial assets	Note 9	167.75	152.78
TOTAL		2,743.35	2,584.06

Particulars	Note	As at 31.03.2023	As at 31.03.2022
Financial Liabilities measured at amortised cost			
Trade Payables	Note 18	548.97	740.71
Borrowings(other than debt securities)	Note 19	2,160.30	1,106.38
Other financial liabilities	Note 20	49.07	107.02
TOTAL		2,758.34	1,954.11

B. Fair values hierarchy

Financial assets and financial liabilities are measured at fair value in the financial statements and are grouped into three levels of a fair value hierarchy. The three levels are defined based on the observability of significant inputs to the

The categories used are as follows

Level 1: Quoted prices (unadjusted) for identical instruments in an active market;

Level 2: Directly (i.e. as prices) or indirectly (i.e. derived from prices) observable market inputs, other than Level 1 inputs; a

Level 3: Inputs which are not based on observable market data (unobservable inputs).

B.1 Financial assets and liabilities measured at fair value - recurring fair value measurements

As at March 31, 2023	Level 1	Level 2	Level 3	Total
Assets Investments at fair value through profit and				
loss (refer Note 8)	-	-	-	-

As at March 31, 2022	Level 1	Level 2	Level 3	Total
Assets				

Investments at fair value through profit and loss (refer Note 8)

Notes to the Consolidated financial statements for the year ended 31st March 2023

Valuation

The fair values of the financial assets and liabilities (other than above) are defined as the price that would be received to sell an asset or paid to transfer a liability in an orderly transaction between market participants at the measurement date. Methods and assumptions used to estimate the fair values are consistent.

Financial assets and liabilities measured at fair value as at Balance Sheet date:

- (i) Short-term financial assets and liabilities are stated at carrying value which is approximately equal to their fair value.
- (ii) Management uses its best judgement in estimating the fair value of its financial instruments. However, there are inherent limitations in any estimation technique. Therefore, for substantially all financial instruments (other than above), the fair value estimates presented above are not necessarily indicative of the amounts that the Company could have realised or paid in sale transactions as of respective dates. As such, fair value of financial instruments subsequent to the reporting dates may be different from the amounts reported at each reporting date.

C. Financial Risk Management Framework

The Group's business activities are exposed to a variety of financial risks, namely market risk, liquidity risk, interest rate risk and credit risk. The Group's management and the Board of Directors has the overall responsibility for establishing and governing the Group's risk management framework. The Board of Directors of Holding and subsidiary companies which are responsible for developing and monitoring the Company's risk management policies. The Group's risk management policies are established to identify and analyse the risks faced by the Group, to set and monitor appropriate risk limits and controls, periodically review the changes in market conditions and reflect the changes in the policy accordingly. The key risks and mitigating actions are also placed before the Audit Committee of the Holding Company.

i) Credit Risk

Credit risk is the risk of financial loss to the Group if a customer or counter-party fails to meet its contractual obligations. Financial instruments that are subject to credit risk principally consist of trade receivables, investments, loans, cash and cash equivalents, other balances with banks and other financial assets. None ofthe financial instruments of the Group result in material credit risk.

Credit risk with respect to trade receivables are limited, due to the Group has a policy of dealing only with credit worthy counter parties and obtaining sufficient collateral, where appropriate as a means of mitigating the risk of financial loss from defaults. All trade receivables are reviewed and assessed for default on a quarterly basis. Our historical experience of collecting receivables is that credit risk is low. Hence, trade receivables are considered to be a single class of financial

Credit risk on cash and cash equivalents, other bank balances with bank is limited as the Group generally invest in deposits with banks.

The Company's maximum exposure to credit risk as at 31st March, 2023 and 2022 is the carrying value of each class of financial assets.

ii) Liquidity risk

The Group's principal sources of liquidity are cash and cash equivalents' and cash flows generated from operations. The Group believes that its working capital is sufficient to meet the financial liability. The Holding company has no borrowings. The Group has invested its surplus funds in fixed deposits with banks, thereby ensuring safety of capital and availability of liquidity as and when required. Hence, the Company carries a negligible liquidity risk.

The Holding and subsidiary Companies have maintained a cautious liquidity strategy, with a positive cash balance throughout the year ended 31st March, 2023 and 31st March, 2022. Cash flow from operating activities provides the funds to service the financial liabilities on a day-to-day basis. The Group invests its surplus funds in bank fixed deposit which carry no or low market risk.

Maturities of financial assets and liabilities

The tables below analyse the Group financial assets and liabilities into relevant maturity groupings based on their contractual maturities.

(Rs. in Lacs) Financial Assets 31.03.2023 **Particulars** Carring Value 0-1 years 1-3 years above 3 years Cash and cash equivalents 38.50 38.50 Bank balances other than cash and 10.02 10.02 Trade receivables 1,185.20 1,185.20 Loans 692.25 692.25 Investments 649.63 649.63 Other Financial assets 167.75 167.75 Total 2,743.35 2,743.35

Financial Assets		31.03.202	22	
Particulars	Carring Value	0-1 years	1-3 years	above 3 years
Cash and cash equivalents	12.20	12.20		
Bank balances other than cash and	45.42	45.42	-	-
Trade receivables	1,338.44	1,338.44	-	-
Loans	402.59	402.59	-	-
Investments	632.63	632.63	-	-
Other Financial assets	152.78	152.78	-	-
Total	2,584.06	2,584.06	-	-
Financial Liabilities		31.03.202	13	(Rs. in Lacs)
Particulars	Carring Value	0-1 years	1-3 years	above 3 years
Borrowings	2,160.30	/	2,160	
Trade payables	548.97	548.97	,	-
Other financial liabilities	49.07	49.07	~	-
Total	2,758.34	598.04	2,160	-
		31.03.202	22	
Particulars	Carring Value	0-1 years	1-3 years	above 3 years
Borrowings	1,106.38	-	1,106.38	-
Trade payables	740.71	740.71	~	-
Other financial liabilities	107.02	107.02	-	
Total	1,954.11	847.73	1,106.38	-

iii) Market Risk

Market risk is the risk that the changes in market prices such as interest rates and equity prices will affect the Group's income or the value of its holdings of financial instruments. The objective of market risk management is to manage and control market risk exposures within acceptable parameters, while optimising the return.

a) Interest rate risk

Interest rate risk is measured by using the cash flow sensitivity for changes in variable interest rates. Any movement in the reference rates could have an impact on the Group's cash flows as well as costs. The Group is subject to variable interest rates on some of its interest bearing liabilities. The Group's interest rate exposure is mainly related to

b) Price risk

The Company's exposure to price risk arises from investments held and classified in the balance sheet either as fair value through other comprehensive income or at fair value through profit and loss. To manage the price risk arising from investments, the Company diversifies its portfolio of assets.

To manage its price risk arising from investments in equity securities, the Company diversifies its protfolio across capitalisation sectors with large cap bias and active monitoring of the portfolio using effective strategic tools. Diversification of the portfolio is as per the Investment policy of the Company.

Note 36: Earning per equity share		2022-2023	2021-2022
Net profit / (loss) after tax	Rs. in Lacs	326.27	(124.92)
Weighted average number of shares used in computing basic earnings	Numbers	19635000	19635000
Effect of potential equity shares on allotment of shares on conversion	Numbers	0	0
Weighted average number of shares used in computing basic earnings	Numbers	19635000	19635000
Basic earnings per share	Rs.	1.66	(0.64)
Diluted earnings per share	Rs.	1.66	(0.64)
Note 37: Payment to auditors(Including Goods & Service Tax)			(Rs. in Lacs)
		2022-2023	2021-2022
Statutory audit fees		2.59	2.50
Tax audit fees		0.70	0.65
Income tax matter & ITR		0.59	0.55
Certification work		0.60	0.67
	-	4.48	4.38
Note 38: Contingent liabilities ,commitments & Contingent Assets(to the extent not	provided for)		(Rs. in Lacs)

Contingent Assets:

Contingent Liabilities:

The Holding Company's Trade Receivables include amount of Rs. 228.75 Lakhs. which is outstanding for substantial period of time, Company has received balance confirmations from the parties, therefore management is of the opinion that no provision is required for possible loss on such trade receivables.

As at 31.03.2023 As at 31.03.2022

11.44

Undertakings given by the company under EPCG Scheme, pending

Notes to the Consolidated financial statements for the year ended 31st March 2023

Note 39: The management is of view that as per Ind AS 36, no impairment loss is required to be recognised, as the present values of assets are higher than the carrying amount of such assets.

Note 40: The Holding Company has granted Interest free loans to its subsidiary company.

Note 41: Ratios as per the Schedule III requirements:

Liqudity coverage ratio (LCR)		
Current assets (Amount in Lakhs)	2,134.72	2,257.75
Current liabilities (Amount in Lakhs)	548.97	740.71
LIQUIDITY RATIO	3.89	3.05

31.03.2023

31.03.2022

Note 42: Following are the additional disclosures required as per Schedule III to the Companies Act, 2013 vide Notification dated March 24, 2021:

a. <u>Title deeds of Immovable Property</u>

Title deeds of immovable properties in the case of land are held in the name of the Company.

b. Fair valuation of Investment property

The company has not classified any property as Investment property, hence fair valuation of Investment property by a registered valuer as defined under Rule 2 of Companies (Registered Valuers and Valuation) Rules, 2017 does not arise

c. Revaluation of Property, Plant and Equipment and Right -of- Use Assets

The Company has not revalued any of its Property, Plant and Equipment (including Right-of-Use Assets) during the current reporting period and also reporting period and also for previous year's reporting period.

d. Details of Benami Property held:

There are no proceedings which have been initiated or pending against the Company for holding any benami property under the Benami Transactions (Prohibition) Act, 1988 and rules made thereunder.

e. Willful Defaulter:

The Company has not been declared as Willful Defaulter by any Bank or Financial Institution or other Lender.

f. Relationship with Struck off Companies:

During the year, the Company does not have any transactions with the companies struck off under section 248 of Companies Act, 2013 or section 560 of Companies Act, 1956.

g. Borrowings secured against current assets

The Subsidiary Company has sanctioned facilities from banks on the basis of security of current assets. The periodic returns filed by the Company with such banks are in agreement with the books of accounts of the Company

h. Registration of Charges or Satisfaction with Registrar of Companies (ROC)

There are no charges against the companies which are yet to be registered or satisfaction yet to be registered with ROC beyond the statutory period, hence no disclosures are required as such.

i. Compliance with number of layers of companies

The Company has complied with the number of layers prescribed under clause (87) of section 2 of the Act read with Companies (Restriction on number of Layers) Rules, 2017.

j. <u>Utilisation of Borrowed funds and share premium:</u>

No funds (which are material either individually or in the aggregate) have been advanced or loaned or invested (either from borrowed funds or share premium or any other sources or kind of funds) by the Company to or in any other person(s) or entity(ies), including foreign entities ('Intermediaries'), with the understanding, whether recorded in writing or otherwise, that the Intermediary shall, directly or indirectly lend or invest in other persons or entities identified in any manner whatsoever by or on behalf of the Company ('Ultimate Beneficiaries') or provide any guarantee, security or the like on behalf of the Ultimate Beneficiaries.

No funds (which are material either individually or in the aggregate) have been received by the Company from any person(s) or entity(ies), including foreign entities ('Funding Parties'), with the understanding, whether recorded in writing or otherwise, that the Company shall, directly or indirectly, lend or invest in other persons or entities identified in any manner whatsoever by or on behalf of the Funding Party ('Ultimate Beneficiaries') or provide any guarantee, security or the like on behalf of the Ultimate Beneficiaries.

l. <u>Undisclosed Income</u>

The Company does not have any transactions not recorded in the books of accounts that has been surrendered or disclosed as income during the year in the tax assessments under the Income Tax Act, 1961 (such as, search or survey or any other relevant provisions of the Income Tax Act, 1961). Also, there are nil previously unrecorded income and related assets.

m. Details of Crypto Currency Or Virtual Currency

The Company has not traded or invested in Crypto Currency or Virtual Currency during the financial year, hence disclosure requirements for the same is not applicable

n. Corporate Social Responsibility Activities

The Company is not required to comply with the provisions of Section 135 of the Companies Act, 2013

Notes to the Consolidated financial statements for the year ended 31st March 2023

Note 43: Aging Schedule of Receivables

As at 31st March,2023 (Rs. in Lacs)

		Outstanding for following periods #							
	Less than 6	6 months to 1			More than 3				
Particulars	months	year	1-2 years	2-3 years	years	Total			
(i)Undisputed Trade Receivable-									
Consider Good	763.54	56.72	27.32	-	337.63	1,185.20			
(ii)Undisputed Trade Receivables –									
which have significant increase in									
credit risk	-	-	-	-	-	-			
(iii) Undisputed Trade Receivables –									
credit impaired	-	-	-	-	-	-			
(iv) Disputed Trade									
Receivables-considered good	-	-	-	-	-	-			
(v) Disputed Trade Receivables –									
which have significant increase in									
credit risk	-	-	-	-	-	-			
(vi) Disputed Trade Receivables –									
credit impaired	-	-	-	-	-	-			
TOTAL	763.54	56.72	27.32	-	337.63	1,185.20			

As at 31st March,2022						(Rs. in Lacs)
		0	outstanding for	following perio	ds #	
	Less than 6	6 months to 1			More than 3	
Particulars	months	year	1-2 years	2-3 years	years	Total
(i)Undisputed Trade Receivable-						
Consider Good	908.12	85.22	58.22	43.73	243.16	1,338.44
(ii)Undisputed Trade Receivables –						
which have significant increase in						
credit risk	-	-	-	-	-	-
(iii) Undisputed Trade Receivables –						
credit impaired	-	-	-	-	-	-
(iv) Disputed Trade						
Receivables-considered good	-	-	-	-	-	-
(v) Disputed Trade Receivables –						
which have significant increase in						
credit risk	-	-	-	-	-	-
(vi) Disputed Trade Receivables –	•		·			•
credit impaired	-	-	-	-	-	-
TOTAL	908.12	85.22	58.22	43.73	243.16	1,338.44

[#] Outstanding for following periods from the date of transaction

Note 44: <u>Trade Payables Aging Schedule</u>

As at 31st March,2023 (Rs. in Lacs) Outstanding for following periods # Less than 1 More than 3 2-3 years **Particulars** year 1-2 years years Total (i)MSME (ii)Others 533.32 0.39 1.50 13.75 548.97 (iii)Disputed Dues- MSME (iv) Disputed Dues- Others TOTAL 533.32 0.39 1.50 13.75 548.97

As at 31st March,2022					(Rs. in Lacs)		
	Outstanding for following periods #						
	Less than 1 More than						
Particulars	year	1-2 years	2-3 years	years	Total		
(i)MSME	-	-	-	-	-		
(ii)Others	701.68	19.29	15.42	4.32	740.71		
(iii)Disputed Dues- MSME	-	-	-	-	-		
(iv) Disputed Dues- Others	-	-	-	-	-		
TOTAL	701.68	19.29	15.42	4.32	740.71		

 $^{\#\}operatorname{Outstanding}$ for following periods from the date of transaction

- Note 45: Previous year's figures have been re-grouped/re-classified, wherever necessary, to make them comparable with the current year's figures.
- Note 46: The Holding Company has neither paid nor provided interest on its borrowings during the financial year.
- Note 47: The Holding Company has granted interest free unsecured Inter-Corporate loan of Rs. 1,22,00,000/-.
- Some of the balances of Trade Receivables, Deposits, Loans and Advances, Advance received from customers and Trade payable Note 48: are subject to confirmation from the respective parties and consequential reconciliation/adjustment.
- Note 49: Additional information as required by Paragraph 2 of General Instructions for Preparation of Consolidated Financial Statements to Schedule III to the Companies Act, 2013 as on March 31, 2023:

(Amount in Lacs)								
			Share in profit or loss		Share in Other		Share in Total	
	Net asse	ts i.e., total assets			Comprehens	sive Income	Compre	hensive Income
	minus	total liabilities						
	As a % of		As a % of	Amount		Amount	As a % of	Amount
Particulars	consolida		consolida		4 6		con-solid	
	ted net		ted profit		As a % of		ated	
	assets		or loss		con-solidate		Total	
					d Other		Compreh ensive	
					Comprehens ive Income		Income	
Parent					ive income		meome	
Garnet International								
Limited	83.00%	2,655.39	56.90%	185.66	100.00%	0.62	56.98%	186.28
		·						
Subsidiaries								
Indian								
Sukartik Clothing								
Private Limited	41.58%	1,330.23	43.10%	140.61	0.00%	-	43.02%	140.61
Elimination	-24.58%	(786.36)						
Elimination	-24.36%	(780.30)		_		,		-

Note 50: Segment information

Primary segment Disclosure - Business segment

Particulars		Shares and Securities		Textile		Consolidated Total	
		2022-23	2021-22	2022-23	2021-22	2022-23	2021-22
(i)	Segment Revenue Operating income Less: Inter-segment revenue Net revenue from operations	1,913.64	998.02	3,766.51 3,766.51	3,342.32	5,680.15 5,680.15	4,340.35
(ii)	Result Segment Results Less: Unallocated corporate expenses Operating Profit Less: Interest expense (Net) Profit before Tax Provision for Taxation (Net) Currrent Tax Deferred Tax Tax adjustment for earlier years Minimum alternate tax credit entitlement	149.97	(313.99)	313.61	227.34	463.58 463.58 81.93 381.66 50.57 4.81	(86.65) (86.65) (0.37) (86.29) 55.70 (17.07)
(iii)	Profit for the year before Minority Interests Other Information					326.27	(124.92)
	Segment Assets Unallocated Common Assets Total Assets	2,603.77	2,274.46	3,991.02	3,166.44	6,594.80 6,594.80	5,440.89
	Segment Liabilities Unallocated Common Liabilities Total Liabilities	564.53 564.53	421.35	2,351.15 2,351.15	1,634.71 1,634.71	2,915.68 2,915.68	2,056.06
	Capital Expenditure	-	-	267.29	18.61	267.29	18.61
	Depreciation and Amortisation	0.30	0.44	93.96	80.48	94.26	80.92

Secondary Segment Disclosure - Geographical segment

	Domestic		Overseas		Total	
	2022-23	2021-22	2022-23	2021-22	2022-23	2021-22
Revenue from Customers	5,680.15	4,340.35	1	,	5,680.15	4,340.35

Foot notes:

1 Business Segment:

The group has considered business segments as the primary segment for disclosure.

The segments have been identified taking into account the organisational structure as well as the differing risks and returns of these segments.

Shares and Securities Segment comprises of income from share trading, intra-day transaction, investments and dividend.

Textile Segment comprises of sales of garments and dyeing done on job work basis.

2 Secondary Segment:

The geographical segments are considered for disclosure as secondary segment

Domestic segment includes sales to customers located in India and income accrued in India

Overseas segment includes sales to customers located outside India and income derived from outside India

3 Segment revenue, results, assets and liabilities include the respective amounts identifiable to each of the segment and amounts allocated on a reasonable

As per our attached report of even date

For B M Gattani & Co Chartered Accountants For and on behalf of the board

Firm Registration No.: 113536W

Suresh Gaggar Ramakant Gagg Vishu Kant Bhangadia Chairman Managing Direct Director DIN: 01019838 DIN: 00599561 DIN: 02405217

Balmukund N Gattani Proprietor

Membership No. 047066

Place : Mumbai Date : 30/05/2023

Shipra Rathi Sanjay Raut Chief Financial Officer Company Secretary